

black brown

white

yellow

orange


red


pink


purple


blue


green













Instructions:

- Print out using color ink!
- Can use regular paper or cardstock paper.
- Cut out on the black lines.
- Have your child or students match the color word to the colored circle!

MRS. GARDNER'S resource garden