# Eureka Math<sup>™</sup> Homework Helper

# 2015-2016

# Grade 7 Module 1 Lessons 1–22

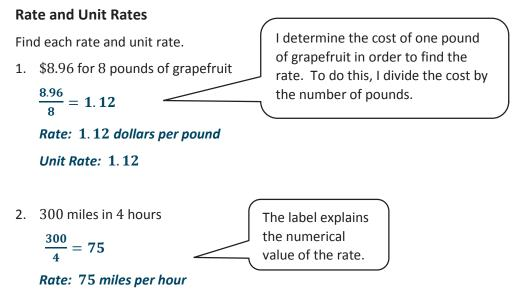
Eureka Math, A Story of Ratios®

Published by the non-profit Great Minds.

Copyright © 2015 Great Minds. No part of this work may be reproduced, distributed, modified, sold, or commercialized, in whole or in part, without consent of the copyright holder. Please see our <u>User Agreement</u> for more information. "Great Minds" and "Eureka Math" are registered trademarks of Great Minds.

## G7-M1-Lesson 1: An Experience in Relationships as Measuring

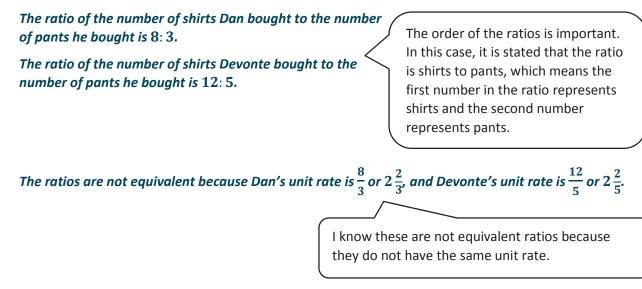
## Rate



Unit Rate: 75

#### **Ratios and Rates**

3. Dan bought 8 shirts and 3 pants. Devonte bought 12 shirts and 5 pants. For each person, write a ratio to represent the number of shirts to the number of pants they bought. Are the ratios equivalent? Explain.



EUREKA

201536

4. Veronica got hired by two different families to babysit over the summer. The Johnson family said they would pay her \$180 for every 20 hours she worked. The Lopez family said they would pay Veronica \$165 for every 15 hours she worked. If Veronica spends the same amount of time babysitting each family, which family would pay her more money? How do you know?

Calculating the unit rate helps compare different rates and ratios.

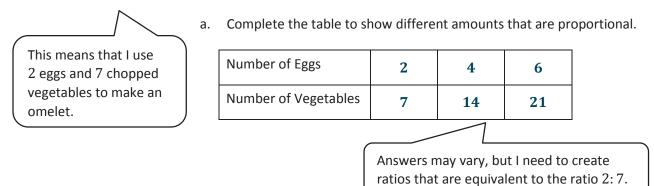
Veronica will earn \$9 per hour when she babysits for the Johnson family and will earn \$11 per hour when she babysits for the Lopez family. Therefore, she will earn more money from the Lopez family if she spends the same amount of time babysitting for each family.



## **G7-M1-Lesson 2:** Proportional Relationships

### **Proportional Quantities**

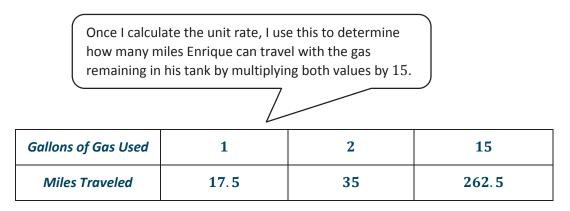
1. A vegetable omelet requires a ratio of eggs to chopped vegetables of 2 to 7.



- Tatios that are equ
- b. Why are these quantities proportional?

The number of eggs is proportional to the number of chopped vegetables since there exists a constant number,  $\frac{7}{2}$ , that when multiplied by any given number of eggs always produces the corresponding amount of chopped vegetables.

 The gas tank in Enrique's car has 15 gallons of gas. Enrique was able to determine that he can travel 35 miles and only use 2 gallons of gas. At this constant rate, he predicts that he can drive 240 more miles before he runs out of gas. Is he correct? Explain.



Enrique can travel 227.5 more miles because has he can only travel 262.5 miles with 15 gallons of gas, but he has already traveled 35 miles. 262.5 - 35 = 227.5. Therefore, Enrique's prediction is not correct because he will run out of gas before traveling 240 more miles.



2075

# G7-M1-Lesson 3: Identifying Proportional and Non-Proportional Relationships in Tables

## **Recognizing Proportional Relationships in Tables**

In each table, determine if y is proportional to x. Explain why or why not.

To determine if y is proportional to x, I determine if the unit rates, or value of each ratio, are equivalent.

1		
+	•	

x	У
3	6
4	8
5	10
6	11

$$\frac{6}{3} = 2$$
  $\frac{8}{4} = 2$   $\frac{10}{5} = 2$   $\frac{11}{6} = 1\frac{5}{6}$ 

No, y is not proportional to x because the values of all the ratios y: x are not equivalent. There is not a constant where every measure of x multiplied by the constant gives the corresponding measure in y.

2.

x	у
6	2
9	3
12	4
15	5

2	1	3	1	4	1	5	1
6	3	9	3	12	3	15	=

Yes, y is proportional to x because the values of the ratios y: x are equivalent. Each measure of x multiplied by this constant of  $\frac{1}{3}$  gives the corresponding measure in y.

If I multiply each x-value by  $\frac{1}{3}$ , the outcome will be the corresponding y-value.



- 3. Ms. Lynch is planning a field trip for her class. She knows that the field trip will cost \$12 per person.
  - a. Create a table showing the relationships between the number of people going on the field trip and the total cost of the trip.

Number of People	1	2	3	4
Total Cost (\$)	12	24	36	48
I choose any value for the number of people, and then multiply this value by 12 to determine the total cost.				

b. Explain why the cost of the field trip is proportional to the number of people attending the field trip.

The total cost is proportional to the number of people who attend the field trip because a constant value of 12 exists where each measure of the number of people multiplied by this constant gives the corresponding measure of the total cost.

I know the relationship is proportional, so I can use the constant of 12 to determine the total cost of the field trip if 23 people attend. c. If 23 people attend the field trip, how much will the field trip cost?

23(12) = 276

*If* 23 *people attend the field trip, then the total cost of the trip is* \$276.

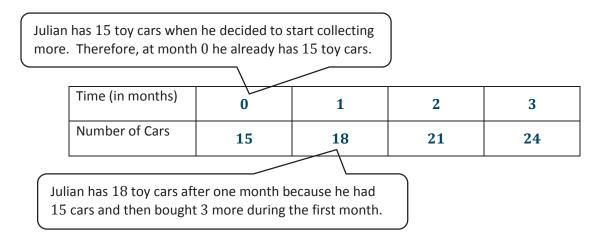


2015.16

# G7-M1-Lesson 4: Identifying Proportional and Non-Proportional Relationships in Tables


#### **Recognizing Proportional Relationships**

- 1. For his birthday, Julian received 15 toy cars. He plans to start collecting more cars and is going to buy 3 more every month.
  - a. Complete the table below to show the number of toy cars Julian has after each month.



b. Is the number of toy cars Julian has proportional to the number of months? Explain your reasoning.

The number of toy cars Julian has is not proportional to the number of months because the ratios are not equivalent. 15:0 is not equivalent to 18:1.





2. Hazel and Marcus are both training for a race. The tables below show the distances each person ran over the past few days.

Hazel:		Marcus:					
Days	2	5	9	Day	rs 3	6	8
Miles	6	15	27	Mile	es 6	11	20

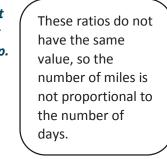
Marcus:

 $\frac{6}{3} = 2 \quad \frac{11}{6} = 1\frac{5}{6} \quad \frac{20}{8} = 2\frac{1}{2}$ 

a. Which of the tables, if any, represent a proportional relationship?

ŀ	lazel:			
<u>e</u> 2	<u>-</u> = 3	$\frac{15}{5} = 3$	$\frac{27}{9} = 3$	

The number of miles Hazel ran is proportional to the number of days because the constant of 3 is multiplied by each measure of days to get the corresponding measure of miles. There is not a constant value for Marcus's table, so this table does not show a proportional relationship.



b. Did Hazel and Marcus both run a constant number of miles each day? Explain.

Hazel ran the same number of miles, 3, each day, but Marcus did not run a constant number of miles each day because the relationship between the number of miles he ran and the number of days is not proportional.



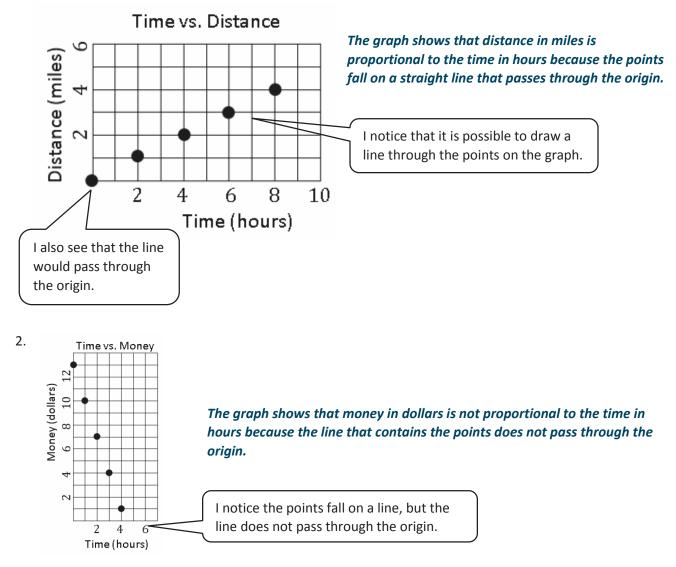
2015

# G7-M1-Lesson 5: Identifying Proportional and Non-Proportional Relationships in Graphs

#### **Recognizing Proportional Graphs**

Determine whether or not the following graphs represent two quantities that are proportional to each other. Explain your reasoning.

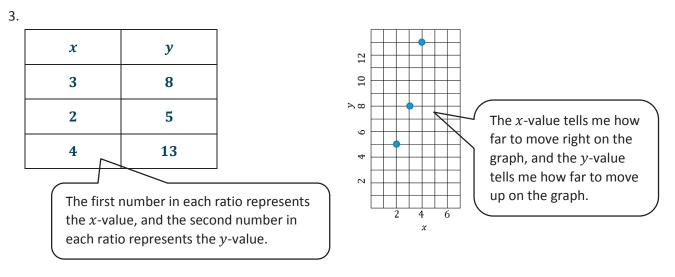






201516

Create a table and a graph for the ratios 3: 8, 2 to 5, and 4: 13. Does the graph show that the two quantities are proportional to each other? Explain why or why not.



The graph shows that y is not proportional to x because the points do not fall on a straight line.

I do not have to determine if the line would pass through the origin because it is already clear that the points do not fall on a line.



POIS

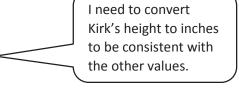
# G7-M1-Lesson 6: Identifying Proportional and Non-Proportional Relationships in Graphs

## **Recognizing Proportional Relationships in Graphs**

Create a table and a graph, and explain whether or not Kirk's height and age are proportional to each other. Use your table and graph to support your reasoning.

Kirk's parents kept track of his growth during the first few years of his life.

- Kirk weighed 7 pounds 6 ounces and was 20 inches tall when he was born.
- When Kirk was three years old, he was 31 inches tall.
- Kirk was 48 inches tall when he was seven years old.
- On his tenth birthday, Kirk was 4 feet 7 inches tall.



#### Problem:

Kirk's mom keeps track of his height for the first ten years of his life. The ratios in the table represent Kirk's age in years to his height in inches. Create a table and a graph, and explain whether or not the quantities are proportional to each other.

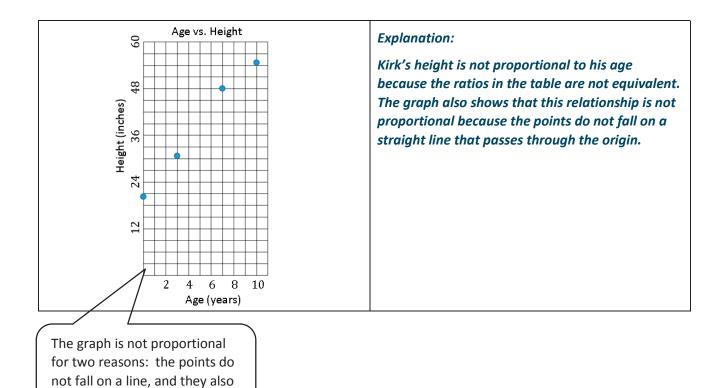
Height (inches)
20
31
48
55

The ratios in the table are not equivalent, so right away I know that the relationship is not proportional.



do not pass through the origin.

2015.16





## G7-M1-Lesson 7: Unit Rate as the Constant of Proportionality

#### **Calculating the Constant of Proportionality**

For each of the following problems, calculate the constant of proportionality to answer the follow-up question.

- 1. Red apples are on sale for \$0.99/pound.
  - a. What is the constant of proportionality, or k?

The constant of proportionality, k, is 0.99.

The unit rate is provided for me, so I do not have to complete any calculations to find the constant of proportionality.

The constant of proportionality is the cost for one pound of apples, so I use this value to determine the cost of any number of pounds of apples.

b. How much will 8 pounds of apples cost?

 $(8lb.)\left(\frac{\$0.99}{lb.}\right) = \$7.92$ 

*Eight pounds of apples will cost* \$7.92.

- 2. Shirts are on sale: 4 shirts for \$34.
  - a. What is the constant of proportionality, or k?

 $\frac{34}{4} = 8.50$ 

The constant of proportionality, k, is 8.50.

b. How much will 9 shirts cost?

 $(9 \text{ shirts})\left(\frac{\$8.50}{\text{shirt}}\right) = \$76.50.$  Nine shirts will cost \$76.50.

The constant of proportionality means that one shirt costs \$8.50.



70

- Holly babysits for one family regularly. In the month of October, she worked 120 hours and earned \$1,320. In November, Holly worked 110 hours and earned \$1,210. Due to the family taking a vacation in December, Holly only earned \$770 for the 70 hours she worked that month.
  - a. Is the amount of money Holly earned each month proportional to the number of hours she worked? Explain why or why not.

I do not have to make a table, but it helps me organize the data.

Time (hours)	70	110	120
Amount Earned (\$)	770	1,210	1,320
$\frac{770}{-11}$ - 11 $\frac{1,210}{-1}$ - 1	$1 \frac{1,320}{5} - 11$		

The amount of money Holly earns is proportional to the amount of time she works because the ratios are equivalent. The constant of 11 can be multiplied by the time she works, in hours, and the result will be the corresponding amount earned.

120

b. Identify the constant of proportionality, and explain what it means in the context of the situation.

110

I can only answer this question if the relationship is proportional. The constant of proportionality does not exist

if the relationship is not proportional.

This division not only shows the

relationship is proportional, but it also reveals the unit rate and

constant of proportionality.

The constant of proportionality, k, is 11. The constant of proportionality tells us how much money Holly earns each hour.

c. How much money will Holly earn if she babysits for 150 hours next month?

Similar to the previous problems, I can use the constant of proportionality to determine how much Holly will earn for any specified number of hours.

 $(150 \text{ hours})\left(\frac{\$11}{\text{hour}}\right) = \$1,650$ 

Holly will earn \$1,650 if she works 150 hours next month.



# G7-M1-Lesson 8: Representing Proportional Relationships with Equations

#### Writing Equations

Write an equation that will model the proportional relationship given in each real-world situation.

- 1. Kaedon completed a 75 mile bike race in 3.75 hours. Consider the number of miles he can ride per hour.
  - a. Find the constant of proportionality in this situation.



b. Write an equation to represent the relationship.

The equation shows that I can multiply the constant of proportionality by the number of hours to determine the number of miles. Let m represent the number of miles Kaedon rides his bike. Let h represent the number of hours Kaedon rides his bike.

m = 20h

Although I can choose any variables for my equation, it is important to define the variables that are in the equation.



Clark is starting a new company and needs to order business cards. He plans on ordering 50 business cards a month. Business Cards Galore has offered to print all the business cards Clark needs for a flat rate of \$37.50 a month. The different prices for Print Options are shown on the graph below. Which is the better buy?

					usiness	Cards vs. Cost
a. Find the cor		ionality for the s		4		(20, 14.00)
Business Cards	5	15	20	s) 1		
Cost (dollars)	3.50	10.50	14.00	Cost (dollars) 6 10		(15, 10.50)
	table to	organize the date the constant of $\frac{14.00}{20} = 0.7$	f proportionality		•(5, 5 10	3.50) 15 20 25 ness Cards
b. Write an eq	uation to repres	ent the relations		an substitut	te values	from the given

J.	while an equation to represent the relationship.	I can substitute values from the given	١.
	Let c represent the cost in dollars.	ratios to make sure that my equation is	
	Let b represent the number of business cards.	correct.	
	c = 0.7b	3.50 = 0.7(5)	
		3.50 = 3.50	)

c. Use your equation to find the answer to Clark's question above. Justify your answer with mathematical evidence and a written explanation.

Before I compare the cost of the two companies, it is necessary to determine the cost of 50 business cards if Clark chooses to order from Print Options. Using the equation, b can be substituted with 50 since b represents the number of business cards. This work is shown below.

$$c = 0.7(50)$$
  
 $c = 35$ 

The calculation shows the cost for 50 business cards from Print Options is \$35.00. If Clark orders 50 business cards from Business Cards Galore, it will cost him \$37.50, which is more than the price at Print Options. Therefore, the better buy is to order business cards from Print Options.



E SIS

## G7-M1-Lesson 9: Representing Proportional Relationships with

## **Equations**

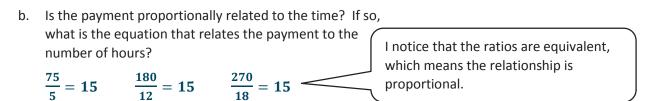
#### **Applications of Proportional Relationships**

Use the table to answer the following questions.

Time (hours)	Payment (dollars)
0	0
5	75
12	180
18	270

a. Which variable is the dependent variable and why?

# The dependent variable is the payment because the amount someone gets paid depends on the number of hours he works.



*Yes, the payment is proportionally related to time because every number of hours can be multiplied by* **15** *to get the corresponding measure of dollars.* 

Let h represent the time in hours, and let d represent the payment in dollars.

d = 15h

c. What is the constant of proportionality?

The constant of proportionality is 15.

The unit rate, or constant of proportionality, is multiplied by the independent variable, and the result is the dependent variable.



d. If the time is known, can you find the payment? Explain how this value would be calculated.

The payment can be determined if I know the number of hours. To calculate the payment, *I multiply the number of hours by* **15***.* 

If I am given the value of one variable, I am able to use the equation to calculate the value of the other variable.

e. If the payment is known, can you find the time? Explain how this value would be calculated.

The time can be determined if I know the payment. To calculate the number of hours, I divide the payment by 15.

> What would the payment be if a person worked 22 hours? f.

I am given the value of h, so I substitute 22 into the equation to represent h.



d = 15h

If a person worked 22 hours, he would receive a payment of \$330.

How long would a person have to work if he wanted to receive a payment of \$540? g.



A person would have to work 36 hours to receive a payment of \$540.

I use my knowledge of properties of equality from sixth grade to solve these equations. Therefore, I divide both sides of the equation by 15 to determine the value of *h*.

h. How long would a person have to work if he wanted to receive a payment of \$127.50?

$$d = 15h$$
  
127.50 = 15h  
127.50 ÷ 15 = 15h ÷ 15  
8.5 = h

A person would have to work 8.5 hours to receive a payment of \$127.50.



## G7-M1-Lesson 10: Interpreting Graphs of Proportional

## Relationships

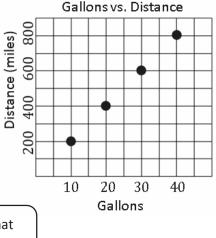
#### **Interpreting Proportional Relationships**

1. The graph to the right shows the relationship of the gallons of gas to the distance (in miles) traveled by a small car.

The first number in the ordered pair represents the x-value, which is the number of gallons of gas. The second number in the ordered pair represents the y-value, which is the distance, in miles, traveled.

a. What does the point (20, 400) represent in the context of the situation?





I remember from Lessons 5 and 6 what a proportional graph should look like.

b. Is the distance traveled by the car proportional to the gallons of gas? Explain why or why not.

The distance traveled is proportional to the gallons of gas because the points fall on a line and pass through the origin, (0, 0).

c. Write an equation to represent the distance traveled by the car. Explain or model your reasoning.

 $\frac{400}{20} = 20$ 

The constant of proportionality, or unit rate of  $\frac{y}{x}$ , is 20 and can be substituted into the equation y = kx in place of k.

I need to determine the constant of proportionality before writing the equation. Therefore, I must find the quotient of  $\frac{y}{x}$ .

Let d represent the distance, in miles, and let g represent the number of gallons of gas.

d = 20g

I know that the product of the independent variable and the constant of proportionality is the dependent variable.



d. How far can a car travel with one gallon of gas? Explain or model your reasoning.

A car can travel 20 miles with one gallon of gas because the constant of proportionality represents the distance that can be traveled per one gallon of gas.

 Ms. Stabler is creating playdough for her classroom. The recipe requires a few different ingredients, but the relationship between flour and salt for the playdough is shown in the table below.

Cups of Flour	4	6	7	10
Cups of Salt	2	3	3.5	5

Before writing an equation, I must first determine the constant of proportionality.

 $\frac{2}{4} = \frac{1}{2} \quad \frac{3}{6} = \frac{1}{2} \qquad \frac{3.5}{7} = \frac{1}{2} \quad \frac{5}{10} = \frac{1}{2}$ 

If I didn't recognize this value to be the constant of proportionality, I could use my equation to answer this equation.

d = 20(1)

Write an equation to represent this relationship.

Let *f* represent the cups of flour and *s* represent the cups of salt needed for the playdough recipe.

- $s=\frac{1}{2}f$
- b. Using this equation, how many cups of salt are required if Ms. Stabler uses 13 cups of flour?

$$s = \frac{1}{2}f$$

$$s = \frac{1}{2}(13)$$

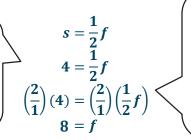
$$s = 6.5$$

I am given the amount of flour that is used for a batch of playdough. I can substitute this value for f in my equation.

Ms. Stabler will need 6.5 cups of salt.

c. How many cups of flour are needed if Ms. Stabler uses 4 cups of salt?

This time, I am given the amount of salt that is used for a batch of playdough. I can substitute this value for *s* in my equation.

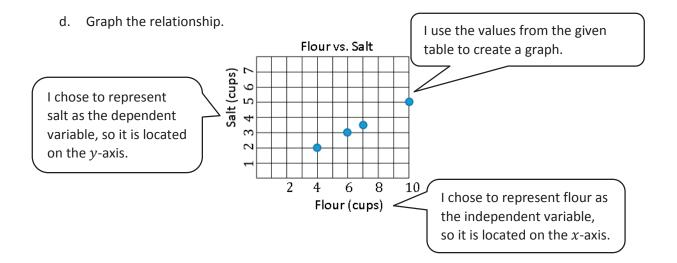


To solve for f, I need to multiply both sides of the equation by the multiplicative inverse of  $\frac{1}{2}$ , or I could divide both sides by the coefficient, which is  $\frac{1}{2}$  in this equation.





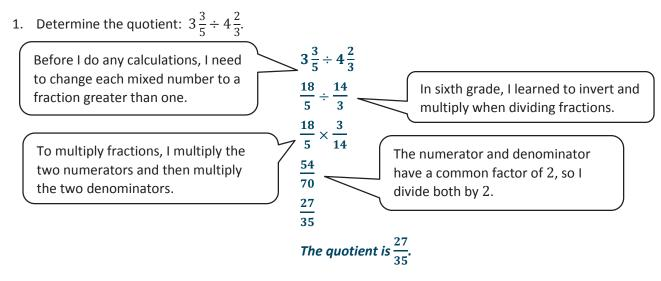
2015.16



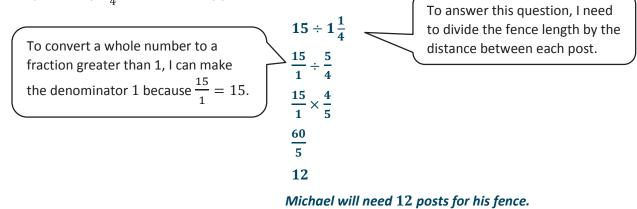


## G7-M1-Lesson 11: Ratios of Fractions and Their Unit Rates

#### **Complex Ratios**



2. Michael is building a new fence that is 15 feet long. In order for the fence to be stable, he needs to use a post every  $1\frac{1}{4}$  feet. How many posts does Michael need?





- 3. A smoothie recipe calls for 1.2 cups of strawberries for one batch. Ms. Neal uses 4.8 cups of strawberries today.
  - a. How many batches did Ms. Neal make today?

I do not have to convert the decimals to fractions, but I choose to use fractions because that is what I practiced in previous problems.  $4.8 \div 1.2$   $4\frac{4}{5} \div 1\frac{1}{5}$   $\frac{24}{5} \div \frac{6}{5}$   $\frac{24}{5} \times \frac{5}{6}$  4

To determine the number of batches, I need to calculate the quotient of the amount of strawberries used and the amount of strawberries required for one batch.

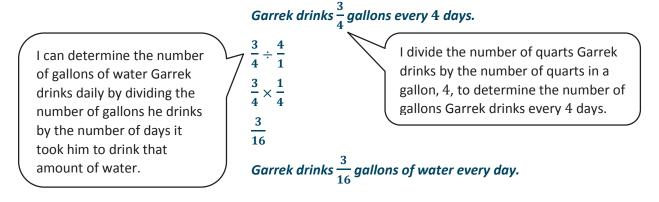
Ms. Neal made 4 batches of the smoothie recipe.

b. If Ms. Neal can make 5 smoothies in each batch, how many smoothies did she make today?

5(4) = 12 *Ms. Neal made* 20 *smoothies today.* 

I already determined that Ms. Neal made 4 batches today, so I can multiply this by the number of smoothies in each batch.

 Garrek plans to drink 3 quarts of water every 4 days. How many <u>gallons</u> does he drink every day? (Recall: 4 quarts = 1 gallon.)





## G7-M1-Lesson 12: Ratio of Fractions and Their Unit Rates

1. The area of a poster is  $51\frac{1}{3}$  ft<sup>2</sup>. The same image from the poster can also be found on a postcard with an area of  $1\frac{5}{6}$  ft<sup>2</sup>.

Just like in previous lessons, I must divide the two values to determine the unit rate.

a. Find the unit rate, and explain, in words, what the unit rate means in the context of this problem.

I realize I am dividing mixed  
numbers just like I did in Lesson 11. 
$$\frac{51\frac{1}{3}}{1\frac{5}{6}} = \frac{\frac{154}{3}}{\frac{11}{6}} = \frac{154}{3} \times \frac{6}{11} = 28$$

The unit rate is 28, which means the poster's area is 28 times the area of the postcard.

I know the unit rate from the poster to the postcard. The second unit rate would be the opposite; from the postcard to the poster.

b. Is there more than one unit rate that can be calculated? How do you know?

Yes, there is another unit rate, which would be  $\frac{1}{28}$ . I know there can be another unit rate because it would explain that the postcard's area is  $\frac{1}{28}$  the area of the poster.

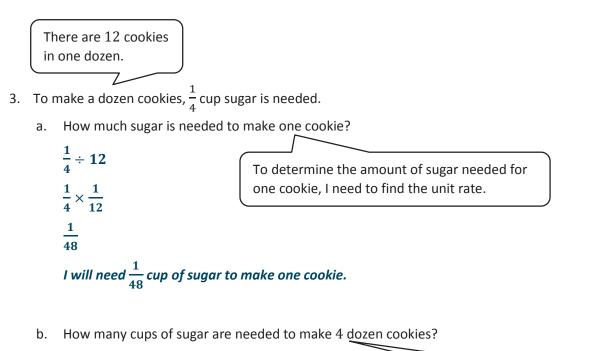
2. The length of a bedroom on a blueprint is  $4\frac{1}{2}$  in. The length of the actual room is  $12\frac{1}{4}$  ft. What is the value of the ratio  $\checkmark$  of the length of the bedroom on the blueprint to the length of the actual room? What does this ratio mean in this situation?

 $\frac{4\frac{1}{2}}{12\frac{1}{4}} = \frac{9}{2} \div \frac{49}{4} = \frac{9}{2} \times \frac{4}{49} = \frac{18}{49}$ 

The value of the ratio is  $\frac{18}{49}$ . This means that for every 18 in. on the blueprint, there are 49 ft. in the actual bedroom. To calculate the value of the ratio, I must divide the length of the blueprint by the length of the actual bedroom.

Unlike the unit rate, there is only one correct way to calculate the value of a ratio.

EUREKA



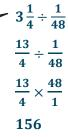
 $\frac{1}{48}(48) = 1$ 

I will need 1 cup of sugar to make 4 dozen cookies.

There are 12 cookies in each dozen, so there are 48 cookies in four dozen.

c. How many cookies can you make with  $3\frac{1}{4}$  cups of sugar?

I need to divide the amount of sugar I have by the amount of sugar that is required to make one cookie.



I can make 156 cookies with  $3\frac{1}{4}$  cups of sugar.



2075

# G7-M1-Lesson 13: Finding Equivalent Ratios Given the Total Quantity

Chip is painting a few rooms the same color pink. Therefore, Chip needs to mix the same ratio of red paint to white paint for every room.

a. Complete the following table, which represents the number of gallons of paint needed to complete the paint job.

	Room	Red Paint	White Paint	Total Paint	
	Office	2	3	5	After I find the total
	Kitchen	4	6	10	paint in the kitchen, I notice that the total
pair whi calo	e that the unit rat ht is $\frac{2}{3}$ . I can mult te paint needed k culate the amount the bedroom.	iply the amount by the unit rate t	of to	$\frac{2}{3}(8) = \frac{16}{3} = 5\frac{1}{3}$	paint needed for the office is half of 10. Therefore, Chip will need half as much of red and white paint for the office.
	Bedroom	$5\frac{1}{3}$	8	$13\frac{1}{3}$	
			$\frac{3}{2}\left(6\frac{1}{3}\right) = \frac{1}{3}$	$\frac{3}{2}\left(\frac{19}{3}\right) = \frac{19}{2} = 9\frac{1}{2}$	
	calculate the amo te paint Chip nee			( I pood to fin	d a common denominator

I need to find a common denominator in order to add the red paint and white paint together.

to white paint, which is $\frac{3}{2}$ .		$\frac{3}{2}$ .	paint togeth		
		2	$6\frac{1}{3}+9\frac{1}{2}$	$= 6\frac{2}{6} + 9\frac{3}{6} = 15\frac{5}{6}$	
Li	ving Room	$6\frac{1}{3}$	9 <u>1</u>	$15\frac{5}{6}$	



G7-M1-HWH-1.3.0-08.2015

the living room, I need to

use the unit rate of red paint

b. Write an equation to represent the relationship between the amount of red paint and white paint.

Let *r* represent the amount of red paint and *w* represent the amount of white paint.

 $w = \frac{3}{2}r \text{ or } r = \frac{2}{3}w$ 

The equation will look different, depending which unit rate I decide to use.

c. What is the relationship between the amount of red paint and the amount of white paint needed?

The amount of red paint is  $\frac{2}{3}$  the amount of white paint used for the pink paint mixture. If I multiply the amount of white paint used by  $\frac{2}{3}$ , I will know how much red paint is used.



## G7-M1-Lesson 14: Multi-Step Ratio Problems

1. An insurance agent earns a commission equal to  $\frac{1}{20}$  of his total sales. What is the commission earned if he sells \$2,800 of insurance?

 $\begin{pmatrix} \frac{1}{20} \end{pmatrix} (2,800) = 140$  I want to find the part of the total sales that represents the commission by multiplying the part by the total sales.

2.

a. What is the cost of a \$960 refrigerator after a discount of  $\frac{1}{6}$  the original price?

 $\frac{1}{6}(960) = 160$ 960 - 160 = 800

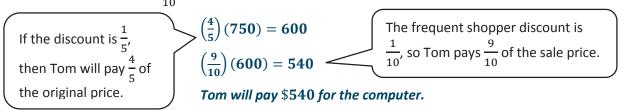
I know I save \$160, so I subtract that from the total to find the cost after the discount.

After the discount, the cost of the refrigerator is \$800.

b. What is the fractional part of the original price that the customer will pay?

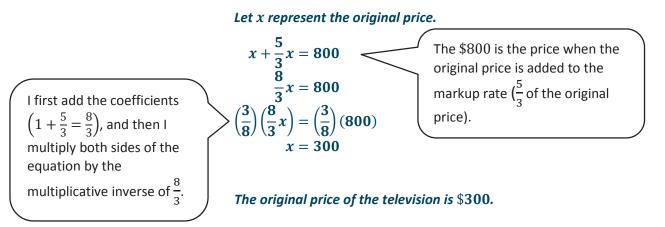
$$1 - \frac{1}{6} = \frac{5}{6}$$
 1 represents the original price, so I subtract the discount to determine the fractional part I pay.

3. Tom bought a new computer on sale for  $\frac{1}{5}$  off the original price of \$750. He also wanted to use his frequent shopper discount of  $\frac{1}{10}$  off the sales price. How much did Tom pay for the computer?





4. Stores often markup original prices to make a profit. A store paid a certain price for a television and marked it up by  $\frac{5}{3}$  of the price paid. The store then sold the television for \$800. What was the original price?





## **G7-M1-Lesson 15: Equations of Graphs of Proportional**

## **Relationships Involving Fractions**

#### **Proportional Relationships**

1. Jose is on the track team and keeps track of the number of calories he burns. The data is shown in the table below.

Minutes	Calories	/ The given information in the first
3	$7\frac{1}{2}$	<ul><li>row of the table is enough to</li><li>calculate the unit rate.</li></ul>
7	$17\frac{1}{2}$	$7\frac{1}{2} \div 3 = 2\frac{1}{2}$
$12\frac{1}{2}$	$31\frac{1}{4}$	Therefore, the unit rate is $2\frac{1}{2}$ .

Use the given ratio to complete the table. a.

7 
$$\left(2\frac{1}{2}\right) = 7\left(\frac{5}{2}\right) = \frac{35}{2} = 17\frac{1}{2}$$
  
31 $\frac{1}{4} \div 2\frac{1}{2} = \frac{125}{4} \div \frac{5}{2} = \frac{125}{4} \times \frac{2}{5} = 12\frac{1}{2}$   
I use the unit rate to calculate the missing values on the table.

b. What is the constant of proportionality of calories to minutes?

The constant of proportionality is  $2\frac{1}{2}$  because I would find the quotient of calories and minutes, just like I did for the unit rate.

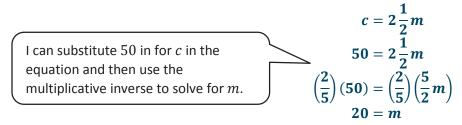
c. Write an equation that models the relationship between the number of minutes Jose ran and the calories he burned.

#### Let *m* represent the minutes he ran and *c* represent the calories she burned.

$$c = 2\frac{1}{2}m$$
 I remember writing equations in earlier lessons.

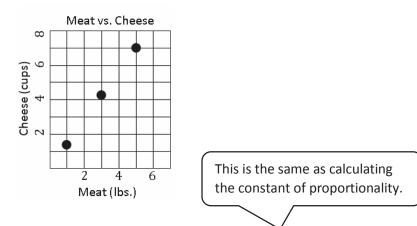


d. If Jose wants to burn 50 calories, how long would he have to run?





2. Jenna loves to cook lasagna and often cooks large portions. The graph below shows the relationship between the pounds of meat and the cups of cheese needed for each batch of lasagna.



a. Using the graph, determine how many cups of cheese Jenna will use with one pound of meat.

The point (5,7) is on the graph, so I can use these values to determine the constant of proportionality or  $\frac{y}{x}$ . Even though I can choose any point on the graph, this is only point that does not require estimating the location.  $\frac{7}{5} = 1\frac{2}{5}$ Jenna will use  $1\frac{2}{5}$  cups of cheese with one

- pound of meat.
- b. Use the graph to determine the equation that models the relationship between meat and cheese.

Let *m* represent the amount of meat, in pounds, used in lasagna, and let *c* represent the amount of cheese, in cups.

$$c=1\frac{2}{5}m$$



- 2015.16
- c. If Jenna uses  $2\frac{1}{2}$  cups of meat for a batch of lasagna, how much cheese will she use?

$$c = 1\frac{2}{5}\left(2\frac{1}{2}\right)$$
$$c = \left(\frac{7}{5}\right)\left(\frac{5}{2}\right)$$
$$c = \frac{35}{10}$$
$$c = 3\frac{1}{2}$$

Jenna will use  $3\frac{1}{2}$  cups of cheese.



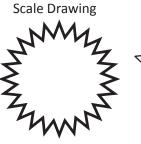
POIS

## G7-M1-Lesson 16: Relating Scale Drawings to Ratios and Rates

#### **Enlargements and Reductions**

- 1. For parts (a) and (b), identify if the scale drawing is a reduction or an enlargement of the actual picture.
  - a. Actual Picture






This is an example of an enlargement.

b. Actual Picture

Scale Drawing





If the scale drawing is smaller than the actual picture, the new image is called a reduction.

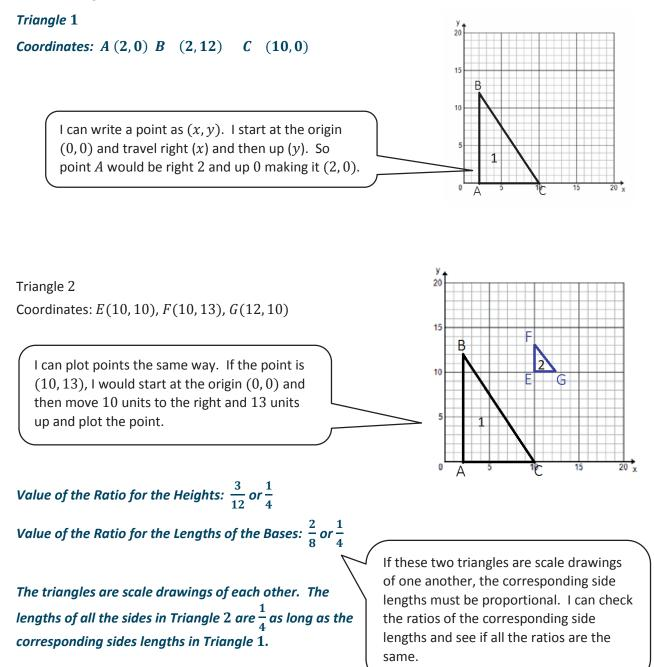
create the new image.

I need to determine if the scale drawing is smaller or larger than the actual picture. If the scale drawing is larger than the actual picture, the actual picture was enlarged to

This is an example of a reduction.



2. Name the coordinates of Triangle 1. Plot the points to form Triangle 2. Then decide if the triangles are scale drawings of each other.



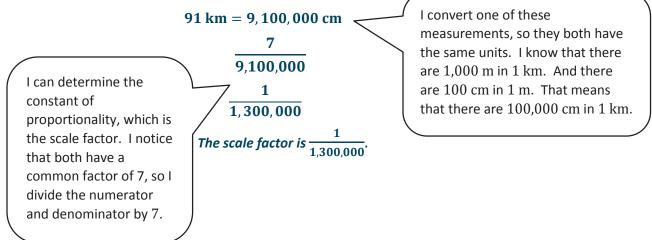


7•1

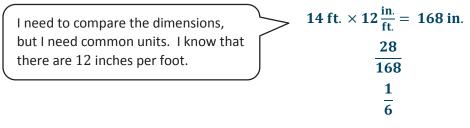
## G7-M1-Lesson 17: The Unit Rate at the Scale Factor

#### Working with Scale Factors

1. Layton traveled from New York City to his mother's house 91 km away. On the map, the distance between the two locations was 7 cm. What is the scale factor?



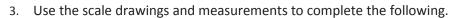
2. Frank advertises for his business by placing an ad on a highway billboard. A billboard on the highway measures 14 ft. by 48 ft. Frank liked the look of the billboard so much that he had it turned into posters that could be placed around town. The posters measured 28 in. by 96 in. Determine the scale factor used to create the posters.

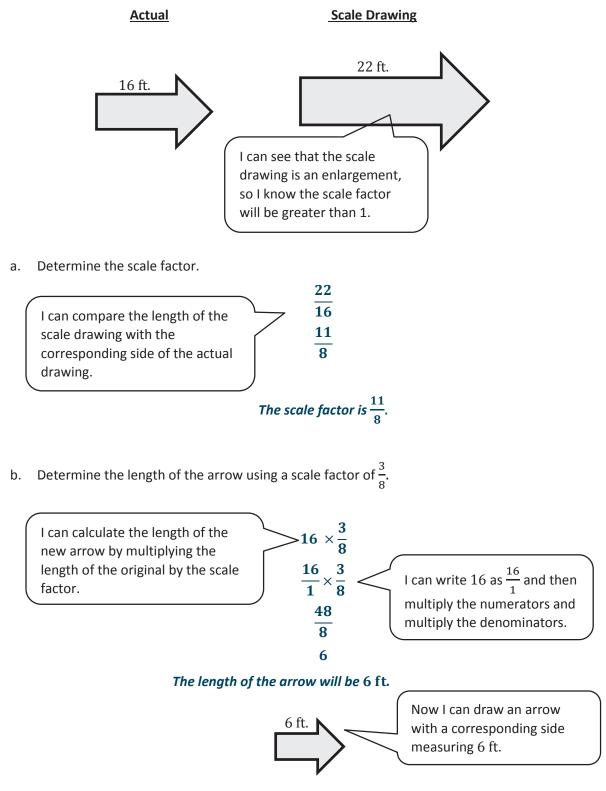


The scale factor of the reduction from the highway billboard to the poster is  $\frac{1}{6}$ .



POIS





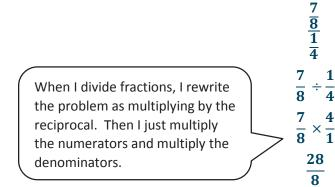


# G7-M1-Lesson 18: Computing Actual Lengths from a Scale

### Drawing

### **Actual Lengths**

1. A snack food company has bought a larger space on a page in a magazine to place an ad. The original ad needs to be enlarged so that  $\frac{1}{4}$  in. will now be shown as  $\frac{7}{8}$  in. Find the length of the snack food package in the new ad if the package in the original ad was  $1\frac{3}{8}$  in.



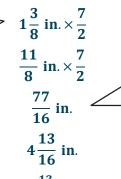
I divide the new measurement by the old corresponding measurement to find the scale factor.

### The scale factor used to enlarge the ad is $\frac{7}{2}$ .

 $\frac{7}{2}$ 

 $\frac{1}{4}$ 

Now I can multiply the original length by the scale factor to determine the length in the new ad.



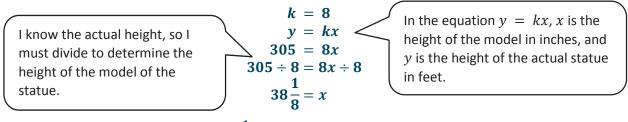
I divide 16 into 77 in order to rewrite the fraction greater than 1 as a mixed number. The remainder will be the numerator in the mixed number.

The length of the package in the new ad will be  $4\frac{13}{16}$  inches.



- 2. Hector is building a scale model of the Statue of Liberty. For the model, 1 inch represents 8 feet on the actual Statue of Liberty.
  - a. If the actual Statue of Liberty is 305 feet tall, what is the height of Hector's scale model?

1 inch of the scale drawing corresponds to 8 feet of the actual statue.



The height of the model will be  $38\frac{1}{8}$  inches.

b. The length of the statue's right arm in Hector's model is  $5\frac{1}{4}$  inches. How long is the arm on the actual statue?

I can use the same formula as in part (a), but this time I want to calculate the actual height, so I will multiply.

$$k = 8$$
  

$$y = kx$$
  

$$y = 8 \left( 5\frac{1}{4} \right)$$
  

$$y = \frac{8}{1} \left( \frac{21}{4} \right)$$
  

$$y = \frac{168}{4}$$
  

$$y = 42$$

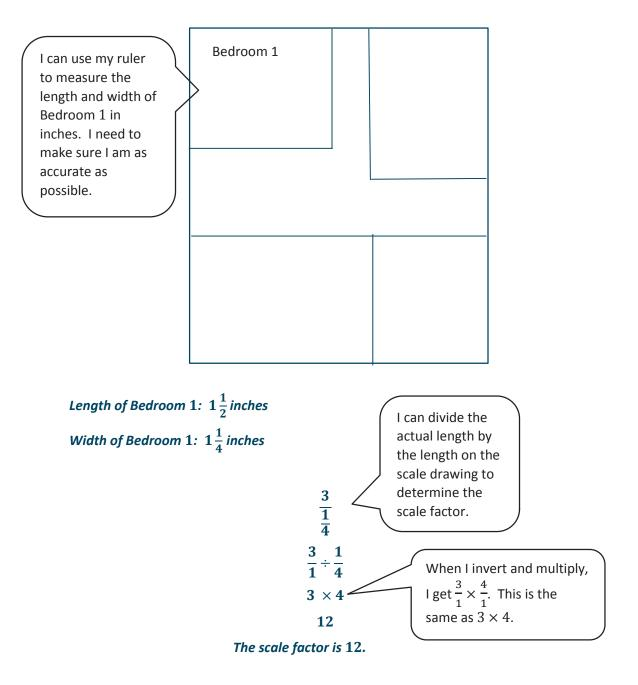
The length of the right arm of the actual Statue of Liberty is 42 feet.



G7-M1-HWH-1.3.0-08.2015

2015.16

3. A model of the second floor of a house is shown below where  $\frac{1}{4}$  inch represents 3 feet in the actual house. Use a ruler to measure the drawing, and find the actual length and width of Bedroom 1.





© 2015 Great Minds eureka-math.org G7-M1-HWH-1.3.0-08.2015

2015.16

For the length of Bedroom 1:	$1\frac{1}{2} \times 12$	
To determine the actual length and width of Bedroom 1, I multiply the measurements from the scale drawing by the scale.	$\frac{\frac{3}{2} \times \frac{12}{1}}{\frac{\frac{36}{2}}{18}}$	
For the width of Bedroom 1:	$1\frac{1}{4} \times 12$ $\frac{5}{4} \times \frac{12}{4}$	
	$\frac{\overline{4} \times \overline{1}}{60}$	
	4	
	15	

The actual bedroom is 18 feet long and 15 feet wide.

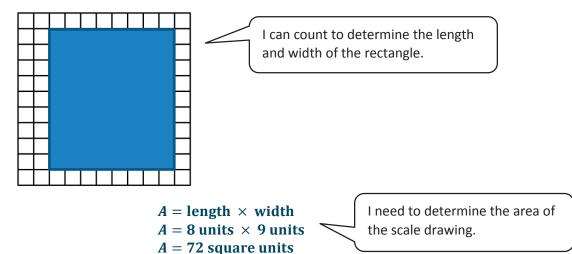


G7-M1-HWH-1.3.0-08.2015

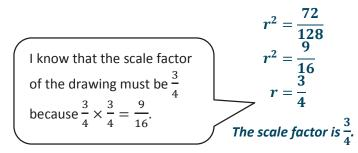
## G7-M1-Lesson 19: Computing Actual Area from a Scale Drawing

#### Areas

1. The rectangle depicted by the drawing has an actual area of 128 square units. What is the scale factor from the actual rectangle to the scale drawing shown below? (Note: Each square on the grid has a length of 1 unit.)



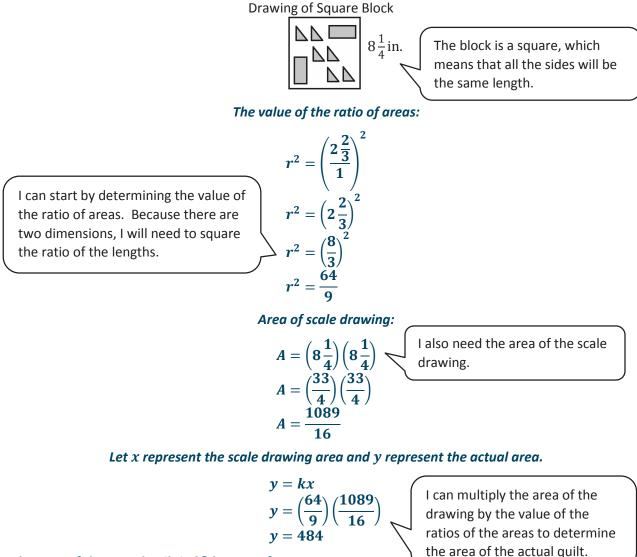
The ratio of the area of the scale drawing to the area of the actual rectangle is the scale factor squared or  $(r^2)$ .





© 2015 Great Minds eureka-math.org G7-M1-HWH-1.3.0-08.2015

2. A quilter designing a new pattern for an extremely large quilt to exhibit in a museum drew a sample quilt on paper using a scale of 1 in. to  $2\frac{2}{3}$  ft. Determine the total area of the square quilt from the drawing.

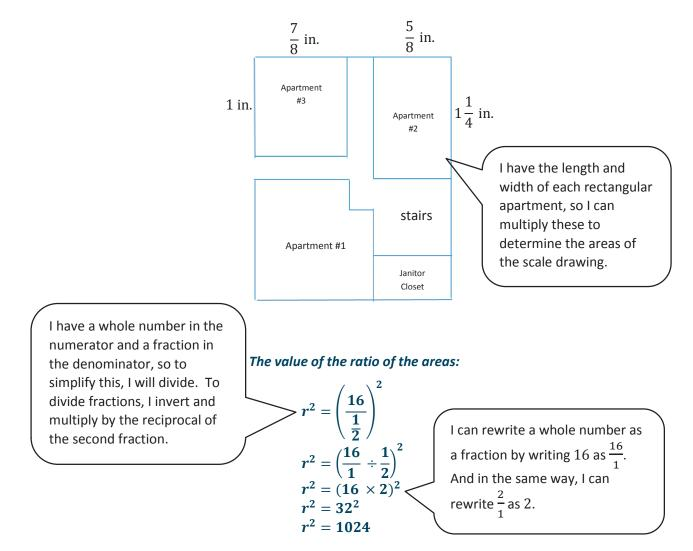


The area of the actual quilt is 484 square feet.



© 2015 Great Minds eureka-math.org G7-M1-HWH-1.3.0-08.2015

3. Below is a floorplan for part of an apartment building where  $\frac{1}{2}$  inch corresponds to 16 feet of the actual apartment building. The tenants in Apartment #3 claim that Apartment #2 is bigger. Are they right? Explain.

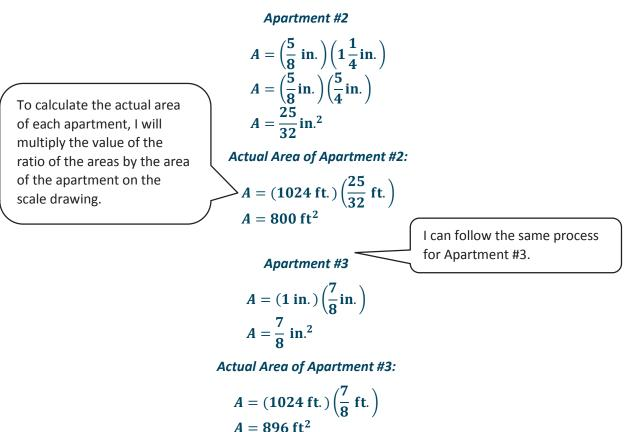




G7-M1-HWH-1.3.0-08.2015







Apartment #3 is bigger than Apartment #2 by 96 square feet. The tenants were incorrect.

Now that I have an area for both apartments, I can see that Apartment #3 is bigger. The tenants were incorrect. I can subtract to see just how much bigger Apartment #3 is than Apartment #2.

EUREKA

POIS

# G7-M1-Lesson 20: An Exercise in Creating a Scale Drawing

#### **Designing a Tree House**

Your parents have designated you as the official tree house designer. Your job is to create a top view scale drawing of the tree house of your dreams. Show any special areas or furniture that you would have in the

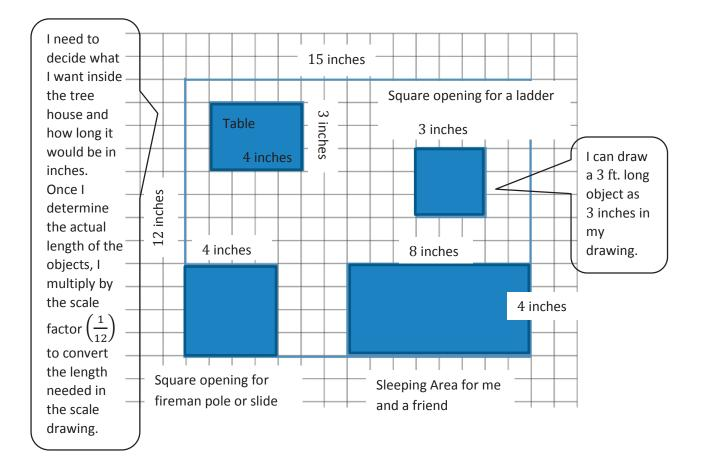
tree house. Use a scale factor of  $\frac{1}{12}$ 

Sample Answers are Shown Below:

The tree house will be rectangular with a length of 12 feet and a width of 15 feet. The area of the tree house is 180 square feet, and the perimeter is 54 feet.

A scale factor of  $\frac{1}{12}$  means that 1 inch on my scale drawing corresponds to 12 inches, or 1 foot, on the real tree house.

(Note: Assume that each square on the grid has a length of 1 inch.)





# G7-M1-Lesson 21: An Exercise in Changing Scales

#### Scale Drawing with Different Scales

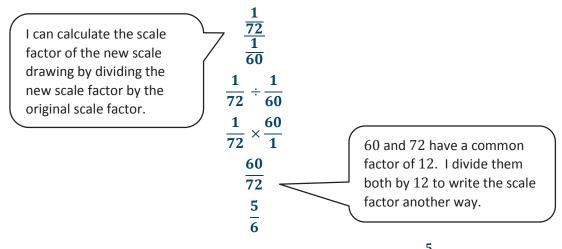
- 1. The original scale factor for a scale drawing of a square patio is  $\frac{1}{60}$ , and the length of the original drawing measures to be 15 inches.
  - a. What is the length on the new scale drawing if the scale factor of the new scale drawing length to actual length
    - is  $\frac{1}{72}$ ?

I noticed that the problem gives the length of the square in the scale drawing but not the length of the actual patio.

I will use the first scale factor to determine the actual length of the patio.  $15 \text{ in.} \div \frac{1}{60} = 900 \text{ in.}$  $900 \text{ in.} \times \frac{1}{72} = 12.5 \text{ in.}$  I use the actual length of the patio and the second scale factor to determine the length in the new scale drawing.

The length of the square in the new scale drawing is 12.5 inches.

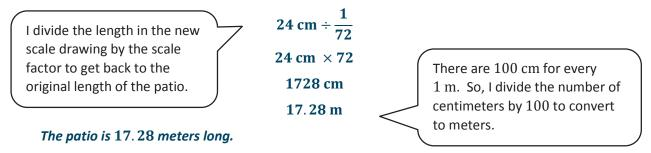
b. What is the scale factor of the new scale drawing to the original scale drawing (Scale Drawing 2 to Scale Drawing 1)?



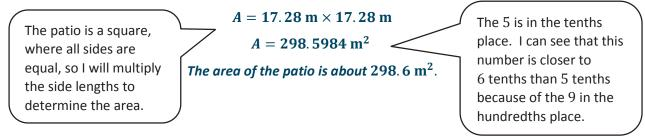
The scale factor of the new scale drawing to the original scale drawing is  $\frac{5}{6}$ .



c. If the length of the patio on the new scale drawing is 24 cm, what is the actual length, in meters, of the patio?



d. What is the surface area of the actual patio? Round your answer to the nearest tenth.



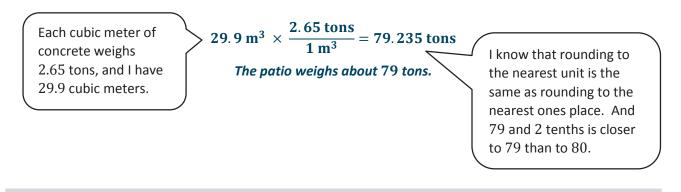
e. If the actual patio is 0.1 m thick, what is the volume of the patio? Round your answer to the nearest tenth.

I can calculate the volume of a prism by multiplying the length, width, and height. The thickness would be the height.  $V = 17.28 \text{ m} \times 17.28 \text{ m} \times 0.1 \text{ m}$  $V = 29.85984 \text{ m}^3$ 

The volume of the patio is about 29.9  ${
m m}^3$ .

When I multiply meters times meters times meters, I get meters cubed.

f. If the patio is made entirely of concrete, and 1 cubic meter of concrete weighs about 2.65 tons, what is the weight of the entire patio? Round your answer to the nearest unit.

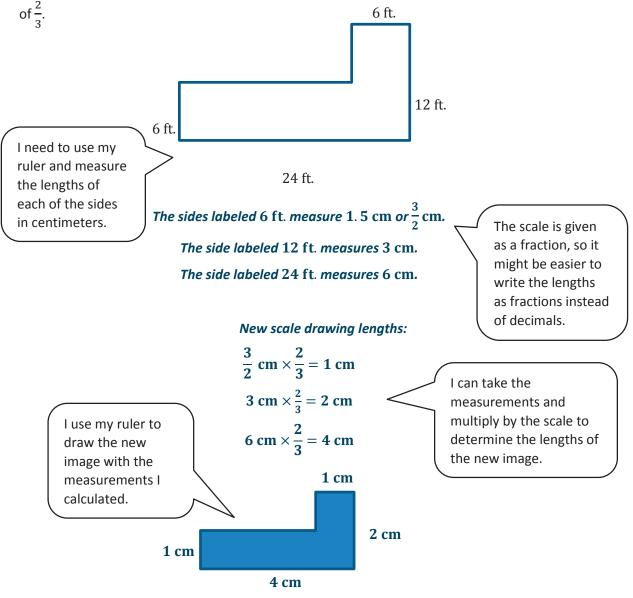




### G7-M1-Lesson 22: An Exercise in Changing Scales

#### **Changing Scales**

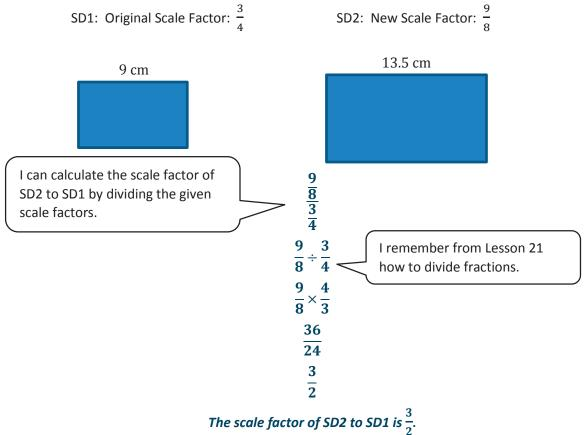
 The actual lengths are labeled on the scale drawing. Measure the lengths, in centimeters, of the scale drawing with a ruler, and draw a new scale drawing with a scale (Scale Drawing 2 to Scale Drawing 1)





201516

2. Compute the scale factor of the new scale drawing (SD2) to the first scale drawing (SD1) using the information from the given scale drawings.





© 2015 Great Minds eureka-math.org G7-M1-HWH-1.3.0-08.2015