HOW TO CREATE AN ON-LINE ACCOUNT

- 1.) https://www.lyndhurstohio.gov/
- 2.) Click on BOTTOM LEFT



3.) CLICK ON LYNDHURST POOL, SCROLL DOWN THE PAGE & CLICK ON:

Log in or Create an online account here

4.) CLICK ON CREATE A NEW ACCOUNT OR LOGIN INTO THE EXISTING ACCOUNT; FOLLOW PROMPTS & INSTRUCTIONS.



IMPORTANT NOTICE:

All 2023 SWIM PASS MEMBERSHIPS MUST

*Upload Photo(s) and Proof of Residency (Driver's license or Utility Bill)

Please allow City Hall up to 24 hrs to verify residency in order to Purchase Membership.

PLEASE REMEMBER ALL ACCOUNTS AUTO DEFAULT TO A NON-RESIDENT. ONCE ALL PROPER PHOTOS
AND DOCUMENTS ARE UPLOADED; PLEASE ALLOW CITY HALL UP TO 24HRS TO VERIFY RESIDENCY. ONCE
THE ACCOUNT IS VERIFIED BY CITY HALL YOU MAY PURCHASE YOUR MEMBERSHIP

IMPORTANT NOTICE:

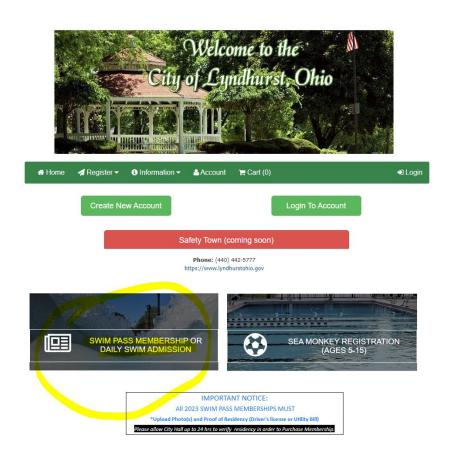
All 2023 SWIM PASS MEMBERSHIPS MUST

*Upload Photo(s) and Proof of Residency (Driver's license or Utility Bill)

Please allow City Hall up to 24 hrs to verify residency in order to Purchase Membership.

HOW TO PURCHASE A MEMBERSHIP OR DAILY SWIM ADMISSION

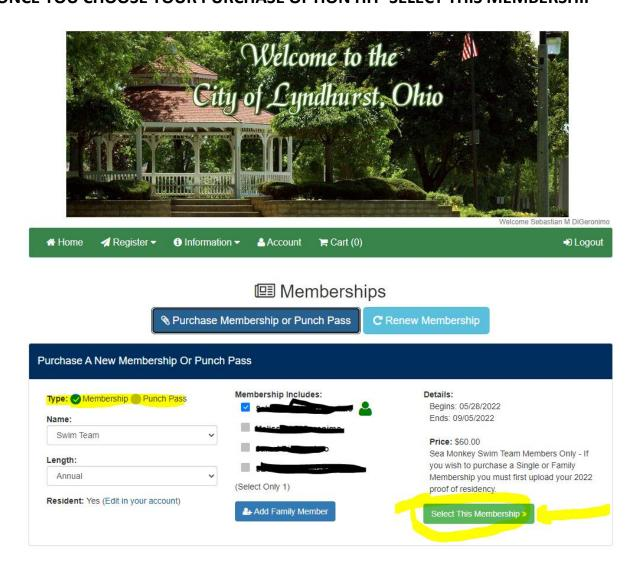
STEP 1: CLICK ON SWIM PASS MEMBERSHIP OR DAILY SWIM ADMISSION



STEP 2: CLICK ON PURCHASE MEMBERSHIP OR DAILY SWIM ADMISSION

STEP 3: CHOOSE YOUR TYPE

ONCE YOU CHOOSE YOUR PURCHASE OPTION HIT SELECT THIS MEMBERSHIP

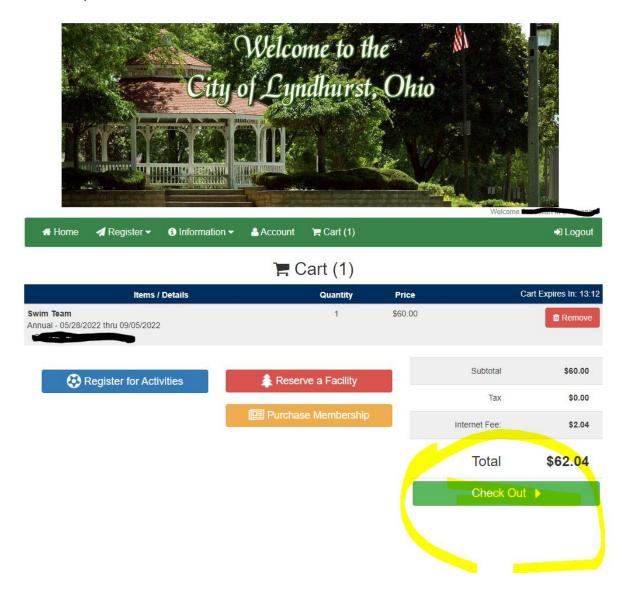


STEP 4: SIGN THE WAIVER

Length:	Swim Team Annual	Resident: Included:	
Description:	Valid 05/28/2022 thru 09/05/2022 Sea Monkey Swim Team Members Only - If you	Fees:	\$60
	wish to purchase a Single or Family Membership you must first upload your 2022 proof of residency.		
IMPORTANT	- LIABILITY WAIVER AGREEMENT		
IMPORTANT -	LIABILITY WAIVER AGREEMENT		
this may be en	I in this and any other program of the City of Lyndhurst, I, for myself opposed to a variety of risks and think agree to assume all such risks, it oss or damage to properly or any other loss or injury live may susta	icluding but not limited	lto, an <mark>y</mark> damage resulting from physical injuries, death, loss of se
I have READ	and AGREE to the above Terms & Conditions: YES	NO	Accepted Waiver: X
			<u> </u>
e sure to clic	k Add to Cart ONCE when finished.		er 🦊

STEP 5: ADD TO CART

IT WILL PROMPT YOU TO CONTINUE SHOPPING OR CHECK OUT, ONCE READY TO CHECK OUT, HIT CHECKOUT AND FOLLOW THE PAYMENT PROMPTS.



STEP 6: RECEIVE CONFIRMATION E-MAIL & QR CODE: I.E. THE 2023 PASS