## The Leading Edge



# Reporting Students with Disabilities

34<sup>th</sup> Annual Committee on Special Education Chairpersons' Conference, Lake Placid

State Aid & Financial Planning Service March 2018



#### Reporting for Public Excess High Cost Aid

#### **Definition**:

Aid for resident students with disabilities served in a public school or BOCES program, for whom the annualized cost exceeds 3 times the district's AOE/TAPU (PUB output report)

#### Formula:

Annual program cost - (3 x AOE/TAPU) x FTE x Aid Ratio

#### **Aid Claim Process:**

- File for all district operated, BOCES and other public school programs that exceed High Cost threshold
- Always Report Annualized Cost on STAC form
- Check detailed PUB Report for all submissions
- Enrollment dates and tuitions must be verified online by specified due date
- Aid is paid year following student's enrollment

## Reporting Public Placements Steps

File Appropriate STAC

Verify Online

Receive Aid

### Public Excess High Cost Aid Output Report

Tuition	75,000
-Threshold _	37,185
Excess	37,815
x Aid Ratio	0.694
	26,243.61
X FTE	<u>1.0</u>
PUB HC Aid	26,243.61

PUBLIC EXCESS HIGH COST AID AND SUPPLEMENTAL PUBLIC EXCESS COST AID AND 2013-14 PUBLIC EXCESS COST AID SETASIDE (PUB)

	COST AID SETASIDE (PUB)			
	PART I: CALCULATION OF HIGH COST PUBLIC EXCESS COST AID	Glossary		
1	2011-12 APPROVED OPERATING EXPENSE (AOE)	(2012-13 AOE ENT 53)	68,053,468	
2	2011-12 TOTAL AIDABLE PUPIL UNITS (TAPU) FOR EXPENSE	(2012-13 ATT ENT 134)	5,490	
3	2011-12 AOE PER TAPU	(ENT 1 / ENT 2)	12,395	
4	PUBLIC EXCESS COST AID RATIO	(GREATER OF	0.694	Aid Ratio
		[1.000 LESS (.510 * CWR) OR .250)		
		CWIC) OIC .230)		
5	DEDUCTION = 3 * AOE/TAPU	(ENT 3 * 3)	37,185	Threshold
5 6	DEDUCTION = 3 * AOE/TAPU ELIGIBILITY LEVEL		37,185 10,000	Threshold
		(ENT 3 * 3) (LESSER OF \$10,000 OR (4 *	_	Threshold
6	ELIGIBILITY LEVEL	(ENT 3 * 3) (LESSER OF \$10,000 OR (4 * ENT 3))	10,000	Threshold

## Public Placements (District Operated)

#### **Items to include:**

<u>Direct</u> services to the child that are listed on the I.E.P:

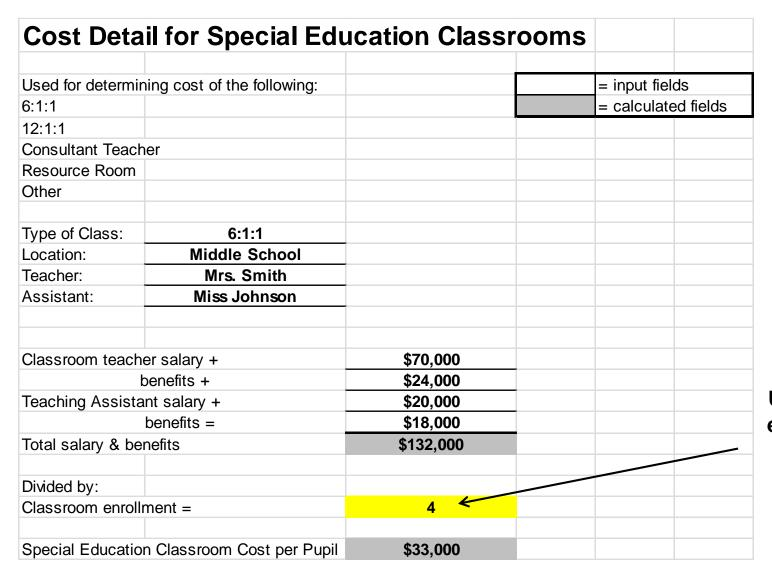
- Salaries and benefits of special education teachers and aides/assistants
- Itinerant services
- Related services
- Special equipment (in the year of purchase)
  - Braille reader, special chair etc.

#### Do not include:

- Supplies and materials
- Salary benefits for district staff paid out of a grant
- Operations and maintenance
- Evaluation costs
- Transportation (only include on STACs for summer)

		Annual Tui	tion Summary		
					= input fields
					= calculated fields
	Bobby Jones				
D.O.B.:	1/1/2000			School Year:	2014-2015
Special Educati	on Classes (from S				Annualized Cost
		Type of class:	6:01:01		\$33,00
1:1 Aides and Te	eacher Assistants (	from Aides-Assis	tants worksheet)		
Provid	er Name	Annual Cost	# of students served		Student Annual Cos
Mrs.	Brown	\$37,106	1		\$37,10
TOTAL ANNUALIZE	D COST FOR 1:1 AIDES	and Taachar Assistan	nte		\$37,10
TOTAL ANNOALIZED	D COOTT ON 1.1 AIDES	and reaction Assistan	113		\$57,10
In-District Relat	ed Services (from	related services	worksheets)		
	Cost per session /	Students per session X	Sessions per week If N/A, enter "0"	X Weeks per year =	Annualized Cost
Speech	\$49	1	3	40	\$5,880
Social Worker	\$109	5	3	40	\$2,616
Adaptive. PE					
Occ. Therapy					
Physical Therapy	\$100	1	2	40	\$8,000
Visually Impaired					
Hearing Impaired					
Psychologist					
Other:					
Specialized Equipm	ent				
TOTAL ANNUALIZE	D COST FOR IN-DISTRI	CT RELATED SERVIC	ES		\$16,49
BOCES/Contrac	ted Services				
	of Provider		Service Provided		Annualized Cost
	D COST FOR BOCES/C	ONTRACTED SERVIC			

## Calculating Cost for In-District Placements



Use actual enrollment in class

### Calculating Cost for In-District Placements

<b>Cost Detail</b>	for 1:1	Aides	& Teac	her Assis	tants					
				= input fields = calculated fie	elds					
									Total	Total Salary
Provider Name(s)	Salary	Soc. Sec.	Unemploy.	Work Comp	Disability	Health/Dental	ERS/TRS	Other	Benefits	& Benefits
Mrs. Brown	\$18,500	\$1,415	\$555	\$139		\$13,000	\$3,497		\$18,606	\$37,106
									\$0	\$0
									\$0	\$0
									\$0	\$0
									\$0	\$0
									\$0	\$0
									\$0	\$0

Make sure staff is not paid out of grant money

#### Calculating Cost for In-District Placements

Cost Detail for Related	JCI VIC	<u>55</u>							
					= input fiel	ds			
Type of Service:	Spe	ech			= calculate	ed fields			
									Total
Provider Name(s)	Salary	Soc. Sec.	Unemploy.	Work Comp	Disability	Health/Dental	ERS/TRS	Other	Benefits
Mr. Roberts	\$80,000	\$6,120	\$2,400	\$600		\$14,000	\$9,472		\$32,592
Miss Washington	\$40,000	\$3,060	\$1,200	\$300		\$5,500	\$4,736		\$14,790
Mrs. Lee	\$62,000	\$4,743	\$1,860	\$465		\$13,000	\$7,341		\$27,409
									\$0
									\$0
									\$0
					ļ				\$0
Totals	\$182,000								\$74,797
Salaries of all providers +	\$182,000								
Benefits of all providers =	\$74,797								
Total compensation for all providers	\$256,797								
Divided by:									
Number of providers =	3								
Average cost of salary & benefits	\$85,599								
Divided by:									
Number of weeks in year =	40								
Average cost per week	\$2,140								
Divided by:									
Number of hours per week =	33								
Average cost per hour	\$66								
Length of average session in minutes	45								
Average cost per session	\$49								

		Annual Tuit	ion Summary		
					= input fields
					= calculated fields
Student Name: D.O.B.:	Bobby Jones 1/1/2000			School Year:	2014-2015
D.O.B	1/1/2000			School real.	2014-2015
Special Educati	on Classes (from S	pecial Education	Classroom works	heet)	Annualized Cost
•		Type of class:	6:01:01	•	\$33,00
1:1 Aides and T	ancher Annietente	from Aidos Assis	tante werkeleest		
	eacher Assistants				
	er Name Brown	Annual Cost \$37,106	# of students served		Student Annual Cost \$37,10
mi s.	Brown	\$37,100	•		\$37,100
TOTAL ANNUALIZE	D COST FOR 1:1 AIDES	and Teacher Assistan	ite		\$37,106
TOTALANTOALIZE	J GOOTT OK 1. TABLE	and redefici /isolotal			\$37,100
In-District Relat	ed Services (from	related services	worksheets)		
		Students	Sessions per week		
	Cost per session /	persession X	If N/A, enter "0"	X Weeks per year =	Annualized Cost
Speech	\$49	1	3	40	\$5,880
Social Worker	\$109	5	3	40	\$2,616
Adaptive. PE					
Occ. Therapy					
Physical Therapy	\$100	1	2	40	\$8,000
Visually Impaired					
Hearing Impaired					
Psychologist					
Other:					
Specialized Equipm	ent				
TOTAL ANNUALIZEI	D COST FOR IN-DISTRI	CT RELATED SERVIC	ES		\$16,496
BOCES/Contrac	ted Services				
Name (	of Provider		Service Provided		Annualized Cost
TOTAL ANNUALIZEI	D COST FOR BOCES/C	ONTRACTED SERVIC	ES		\$
GRAND TOTAL ANN	HALIZED COST				\$86,600

#### Reporting Students for Private Excess Cost Aid

#### **Definition:**

Aid for students with disabilities placed in approved in-state and out-of-state private schools

- Residential and Non Residential
- Rome and Batavia
- Special Act Union Free School Districts
- Out-of-State Placements

#### Formula:

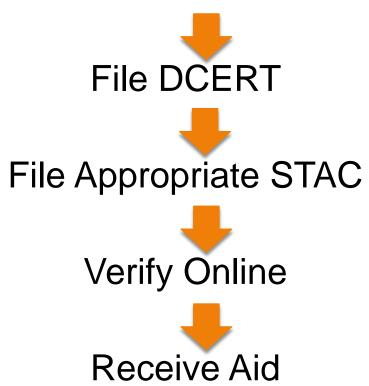
(Approved tuition – basic contribution) x FTE x Aid Ratio Tuition is set by SED

#### Aid Claim Process for Private Placements

- Private Placement Pre-Approval must be entered via STAC on-line
- District must file STAC forms in order to generate aid
- Aid is paid the year following students enrollment
- 38.424% of maintenance costs for CSE residential placements will be paid by district
  - No aid generated on district share

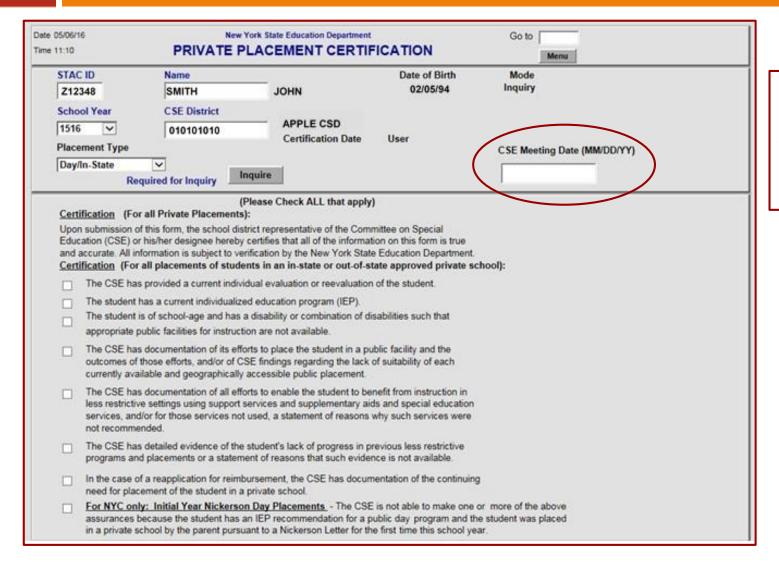
## Private Placement Process Steps

Identify Student & Placement/Provider



# Private Placement Certification (DCERT) Requirements

- 10-Month School Age Private Placements only
- Annual basis
  - Day In-State
  - Day Out-of-State
  - Residential In-State
  - Residential Out-of-State
- Required for the following instances:
  - Student changes placement type
    - (day to residential or in-state to out-of-state)
  - Student changes district
    - (change in CSE)
  - Student goes from preschool to school age



#### **CSE Meeting Date**

 Must be before or equal to certification date

# DCERT Screen (continued)

i he	CSE recommends placen				
	Documentation is on recor educational needs as iden			necessary to meet the student's	
				n and timetable for enabling the tement of reasons why such a plan is	
				tation is on record that demonstrates instruction available within this State.	
Add	itional Certification (For a	Il initial placen	ents in resider	ntial care):	
	residential placement, the or older) to invite county o recommendations concerr and placement alternative	district sought p r State agency r ning the appropr s. For students	arental consent epresentatives iateness of resid in a foster care	the student was first at risk of t (or consent of the student if age 18 to the CSE meeting to make dential placement and other programs placement, the local social services be at risk of residential placement.	
	Parental (or student) cons invited to the CSE meeting		d and other age	ency representative(s) were	
	Invited county or State age	ency representa	tive attended th	e CSE meeting.	
	Choose One	○Yes	○ No		
rece	eived by the Department p	rior to request	ng reimbursen	te reimbursement, the certification must be nent. If the district fails to submit a nth private placements will not be processed.	Date Transferred Into District
		Inquire	Add		

## DQCER Screen



## Private Excess Cost Aid Output Report

PRIVATE EXCESS COST AID OUTPUT REPORT (PRI)

G1	los	sar

(STAC)

(ENT 8 \* ENT 12)

1,209,996.53

1,101,097

PART I: COMPUTATION OF BASIC CONTRIBUTION AND
PRIVATE EXCESS COST AID RATIO

13

TOTAL AIDABLE EXCESS COST

PART III: REGULAR PRIVATE EXCESS COST AID

2013-14 REGULAR PRIVATE EXCESS COST AID

			THE MILE BRICESO COST THE THITC			
Tuition	75,000.00	1	2012-13 PROPERTY TAXES PLUS STAR REIMBURSEMENT	(ST-3 SCH A3 [A1001 + A1085] ENTS (1 + 6))	32,917,559	
- Basic Cont.	<u>7,626.35</u>	2	2012-13 TOTAL NON-PROPERTY TAXES	(ST-3 SCH A3 [AT1199] ENT 12)	1,401,060	
Excess	67,373.65	3	TOTAL TAXES FOR SCHOOL PURPOSES	(ENT 1 + ENT 2)	34,318,619	
x Aid Ratio	0.910	4	FALL 2012 RESIDENT PUBLIC ENROLLMENT INCLUDING CHARTER SCHOOLS	(FALL 2012 BEDS)	4,500	
PRI EC Aid	61,310.02	5	SCHOOL DISTRICT BASIC CONTRIBUTION	(ENT 3 / ENT 4)	7,626.35	<b>Basic Contribution</b>
		6	COMBINED WEALTH RATIO	(GEN ENT 52)	0.60100	
		7	COMBINED WEALTH RATIO * 0.15	(ENT 6 * .15)	0.090	
		8	PRIVATE EXCESS COST AID RATIO	(1.000 - ENT 7, MIN = .500)	0.910	Aid Ratio
			PART II: REPORT OF FULL TIME EQUIVALENT (FTE) ENROLLMENT AS VERIFIED TO STAC ON AN AUTOMATED VERIFICATION LISTING (AVL)		FTE'	<u>'S</u>
		9	2012-13 PRIVATE SCHOOL FTE'S	(STAC)	36.47	
		10	2012-13 ROME AND/OR BATAVIA FTE'S	(STAC)	0.00	
		11	TOTAL FTES FOR AID	(ENT 9 + ENT 10)	36.47	

#### Reporting Students for Summer School Aid

Also called Section 4408 aid

#### **Definition**:

School-age students (public and private) with disabilities educated during July and August

#### Formula:

Reimbursed at 80% of the <u>approved</u> cost of education, transportation and maintenance

 Exception: Chapters 47, 66 and 721 reimbursed at 100% of the approved cost

#### Summer School Aid Claim Process

#### **Verification**:

- After summer school is complete
- Verify education then transportation (separately)
  - Transportation: Contracted or Districted Operated
- Statute of Limitations, 3 years

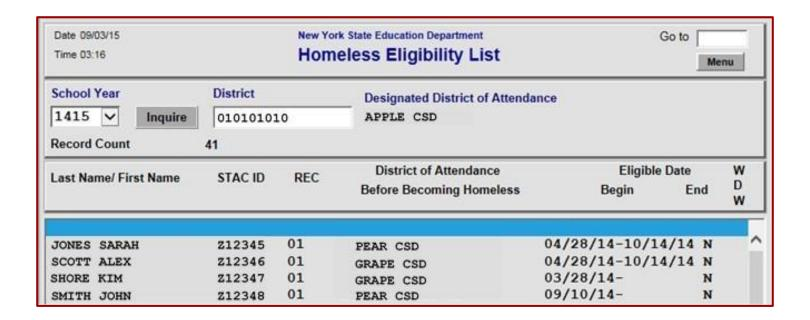
#### Payments:

- Initial payment based on prospective rates
- Adjustments made in future payments

## Reporting Students for Homeless Aid

- Only <u>non-resident</u> homeless students from another district in New York State who have designated your district as their educating district are eligible for state aid reimbursement through the STAC online system
- Applies to regular education students or students with disabilities who are homeless

## DQHOM: Homeless Eligibility Report



The Homeless Eligibility List is programmed to place the STAC-202 in the school year according to the start date on the form, then continue for one additional school year.

Toggle between 'School Year' selections to obtain a complete listing of your districts homeless eligibility list that may be suitable for homeless reimbursement.

## Reporting Students for Homeless Aid

- No minimum expense is required
  - No threshold
- Aid is paid at 100% of approved tuition cost
  - Based on NRT rate or out of district program costs
- Transportation costs are reported on the ST-3 along with other 10-month transportation you are claiming
- District of Origin is responsible for the basic contribution which is deducted from state aid
  - Last residence before the student became homeless

## Reporting Students for Homeless Aid

- District must submit STAC 202 (paper form) to determine eligibility
- After STAC 202 has been processed by STAC Unit, they will post student name and STAC ID on Eligibility Report (online)
- The district is responsible to add the STAC based on enrollment dates and complete verification
  - Verify AVL when school year ends
  - 2016-17 school year verification due 6/30/18

#### **Local Share Deduction**

	GENERAL FORMULA AID OUTPUT REPORT (GEN)		
	PART V: CALCULATION OF DEDUCT FOR LOCAL SHARE OF EDUCATIONAL COSTS FOR CERTAIN STUDENTS		
63	BASIC CONTRIBUTION	(PRI ENT 5)	7,626.35
	THE FOLLOWING CHILDREN ARE FROM THE STAC FILE	:	
64	NOT USED		
65	FTE - CHAPTER 47, LAWS OF 1977	(STAC)	
66	FTE - CHAPTER 66, LAWS OF 1978	(STAC)	
67	FTE - CHAPTER 721, LAWS OF 1979 + CRP	(STAC)	0.000
68	FTE - CHAPTER 563, LAWS OF 1980	(STAC)	2.000
69	FTE - CHAPTER 947, LAWS OF 1981 (OMH)	(STAC)	1.000
70	FTE - CHAPTER 947, LAWS OF 1991	(STAC)	
71	FTE - INCARCERATED YOUTH * 1.2	(STAC)	6.229
72	FTE - HOMELESS YOUTH	(STAC)	5.737
73	TOTAL PUPILS	(SUM OF ENTS 65 THROUGH 72)	14.96
74	LOCAL SHARE OF CERTAIN RESIDENT PUPIL COSTS	(ENT 63 * ENT 73, ROUND)	114,091

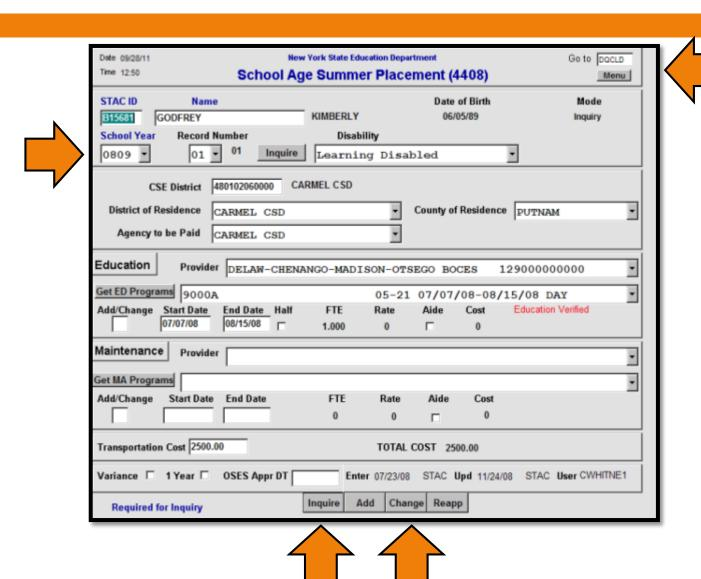
## Best Practice: STAC ID

- One STAC ID per child
  - Multiple STAC IDs tied to same student causes confusion
- Before entering new student STAC ID
  - Use Find a STAC ID
  - Search using first and last name and DOB
- Watch for misspelled first and last names
- Incorrect DOB
- Middle Initials
- Incorrect ethnicity/gender

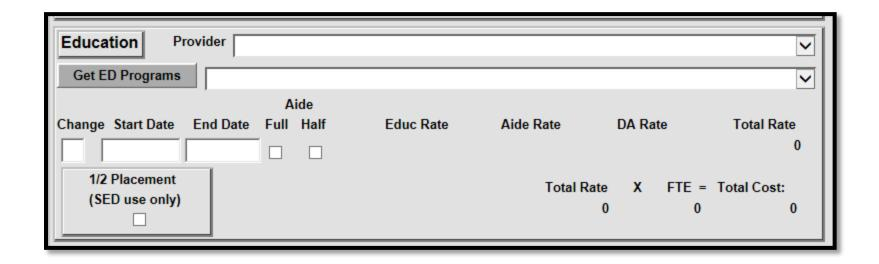
### Best Practice: End Dates

- If a student exits your district, be sure to end date STAC
  - This will allow new district to enter STAC timely
    - STAC Error Message: overlapping service dates with "x" district

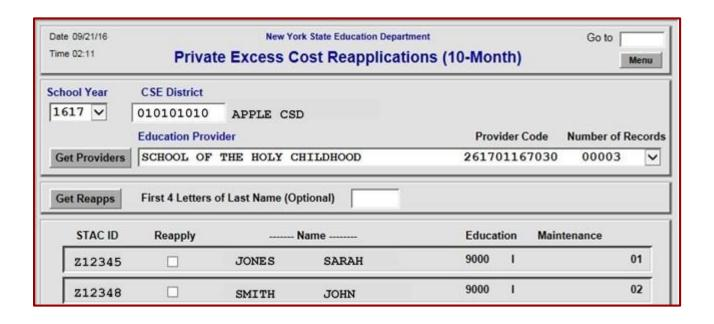
## **Amendments**



## Aide Enhancement



# Reapplications



#### Online Verification Process:

#### Online

- □ 10-month Public
- 10-month Private
- 10-month 4201
- 4201 Schools
- Summer 4408 (Education & Transportation)
  - 9015 A-D Program (Education & Transportation)
- Homeless
- Incarcerated Youth

# DVPUB Online Verifications – High Cost Public Placements



# 4201 State-Supported Schools

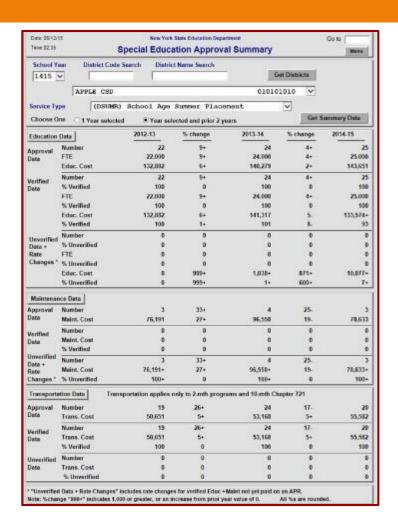
- Districts responsible for reapplication & verification
- State-supported schools:
  - Cleary School for the Deaf
  - Henry Viscardi School
  - Lavelle School for the Blind
  - Lexington School for the Deaf
  - Mill Neck Manor School for Deaf
  - NY Institute for Special Education
  - New York School for the Deaf
  - Rochester School for the Deaf
  - St. Francis de Sales School for the Deaf
  - St. Joseph's School for the Deaf
  - St. Mary's School for the Deaf

# NYSED STAC Online System

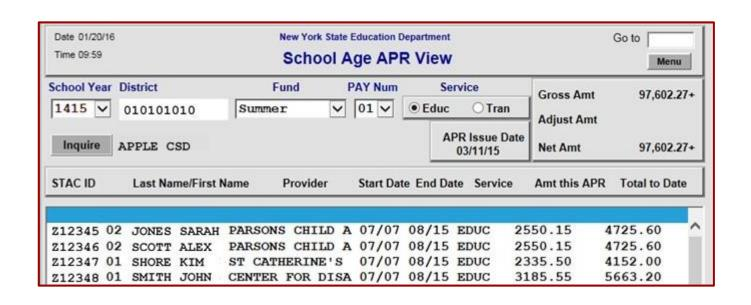
Date 04/14/17			go то
	DMNUM	Special Education Main Menu	
	Choice	Description	
s	DMQRY	STAC SCHOOL AGE INQUIRY SCREENS	
s	DMNUS	ADD/WITHDRAW REIMBURSEMENT APPROVALS	
s	DMNUR	PROCESS A REAPPLICATION	
s	DMNUV	ONLINE AVL VERIFY, PAYMENTS & CHARGEBACKS	
s	DMNUP	PRESCHOOL MAIN MENU	
s	DCERT	ADD A PRIVATE PLACEMENT CERTIFICATION	
s	DSRWD	SERVICE APPROVAL WITHDRAWAL	
s	DCHSR	FIND A STAC ID FOR A STUDENT	
s	DQCLD	VIEW/AMEND CHILD SERVICE APPROVALS	
s	DQAPP	APPROVAL LISTS	
s	DQPRG	PROVIDER/PROGRAM SEARCH	
s	DQSBO	APPROVAL/VERIFICATION SUMMARY (3 YEAR)	
s	DQSUM	4408/4201 SUMMER DISTRICT SUMMARY REPORT	
s	DDATE	PROGRAM DATE CHANGES	
s	BYE	SIGN OFF THE SYSTEM	

# DQSBO - 3 Year Summary

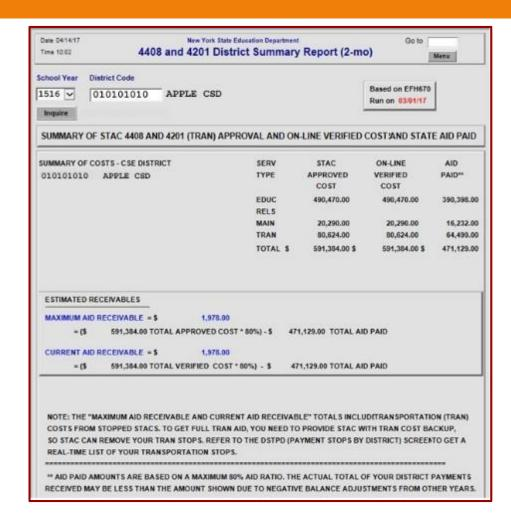
3 Year Summary Report of STACs Filed by Service Type



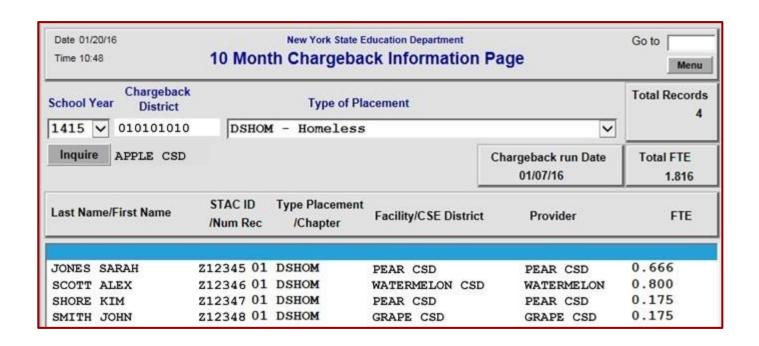
# DQPAY – Approved Payment Report



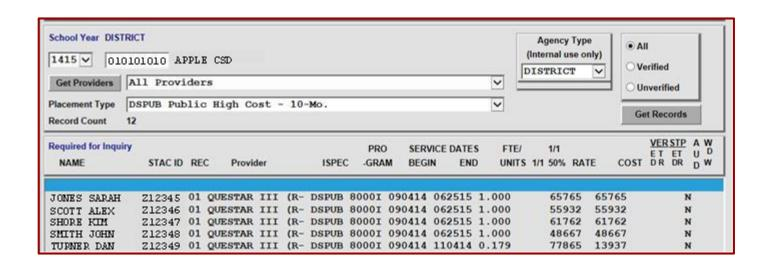
# EFH 670 – Summary Report



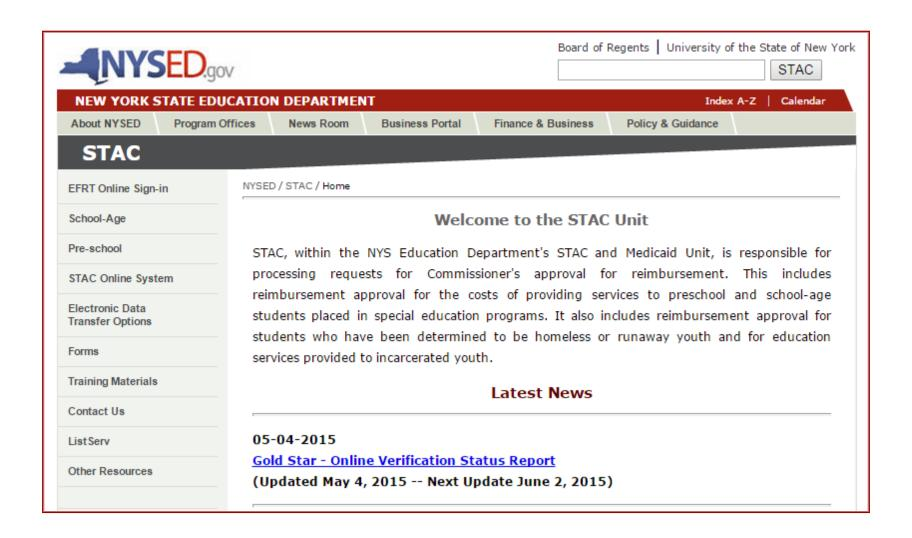
# DQCDI - Chargeback



# DQAPP – Agency Approval List



- Online Report Displaying Verifications
  - Enrollment Period, Online Verification Reports and Online Verification Instructions
- Updated on a monthly basis
  - http://www.oms.nysed.gov/stac/schoolage/avlpayment\_reports\_and\_chargebacks/online\_verificatio n\_status.html
- Changes to an approval may require reverification
  - Monitor the Gold Star reports
- Only displays STACS entered



Enrollment Period	Online Verification Reports	Online Verification Instructions			
9/1/11 - 6/30/12	2011-12 School Year Private Section 4405 Program 2 38 kb	DVPRV -10 Month Private Placements			
9/1/12 - 6/30/13	2012-13 School Year Private Section 4405 Program 2 36 kb				
7/1/10 - 8/31/10	2010 Summer Section 4408 Related Services (9015 Program)  Educ (DVSRL) 25 kb  Irans (DVST2) 25 kb				
7/1/11 - 8/31/11	2011 Summer Section 4408 Related Services (9015 Program)  Educ (DVSRL)  39 kb Trans (DVST2) 24 kb	DVSRL-Summer Related Services DVST2-Summer Related Services Transportation			
7/1/12 - 8/31/12	2012 Summer Section 4408 Related Services (9015 Program)  Educ (DVSRL) 23 kb Trans (DVST2) 23 kb				
7/1/13 - 8/31/13	2013 Summer Section 4408 Related Services (9015 Program)  Educ (DVSRL) 2 32 kb Trans (DVST2) 17 kb	DVSUM-Summer			
7/1/10 - 8/31/10	2010 Summer Section 4408 Program  Educ & Main (DVSUM) 5 53 kb Trans (DVSTR) 5 47 kb				
7/1/11 - 8/31/11	2011 Summer Section 4408 Program Educ & Main (DVSUM) 5 52 kb Trans (DVSTR) 46 kb	DVSTR-Summer			
7/1/12 - 8/31/12	2012 Summer Section 4408 Program Educ & Main (DVSUM) \$\frac{1}{20}\$ 53 kb Trans (DVSTR) \$\frac{1}{20}\$ 46 kb	Transportation			

7/1/13 - 8/31/13	2013 Summer Section 4408 Program  Educ & Main (DVSUM) 42 kb Trans (DVSTR) 53 kb		
7/1/10 - 8/31/10	2010 Summer Chapter 47, 66, and 721 <u>Education</u> № 20 kb <u>Trans</u> (DVSTC) № 15 kb	DVCSM -	
7/1/11 - 8/31/11	2011 Summer Chapter 47, 66, and 721 <u>Education</u> № 20 kb <u>Trans</u> (DVSTC) № 15 kb	Chapter Summer	
7/1/12 - 8/31/12	2012 Summer Chapter 47, 66, and 721  Education  16 kb	DVSTC - Chapter Summer	
7/1/13 - 8/31/13	2013 Summer Chapter 47, 66, and 721 <u>Education</u> 2 14 kb <u>Trans</u> (DVSTC) 2 12 kb	Transportation	
7/1/10 - 8/31/10	2010 Summer Section 4201 Program <u>Transportation</u> (DVST3) 20 kb		
7/1/11 - 8/31/11	2011 Summer Section 4201 Program <u>Transportation</u> (DVST3)  20 kb	DVST3 -Summer	
7/1/12 - 8/31/12	2012 Summer Section 4201 Program <u>Transportation</u> (DVST3)  19 kb	4201 Transportation	
7/1/13 - 8/31/13	2013 Summer Section 4201 Program <u>Transportation</u> (DVST3)  18 kb		
9/1/11 - 6/30/12	2011-12 School Year Nonresident Homeless Program 🔁 23 kb	DVHOM -Homeless	
9/1/12 - 6/30/13	2012-13 School Year Nonresident Homeless Program 🔁 23 kb	Placements	
7/1/11 - 6/30/12	2011-12 Incarcerated Youth 12-Month Program 2 16 kb	DVINC -Incarcerated	
7/1/12 - 6/30/13	2012-13 Incarcerated Youth 12-Month Program 2 16 kb	Youth Placements	

http://www.oms.nysed.gov/stac/schoolage/avlpayment\_reports\_and\_chargebacks/online\_verification\_status.html

Updated: 5/3/2016			Statewide		
			Total	Total	Total Not
			Count	Verified	Verified
		3-May	47,575	46,145	1,430
		1-Apr	47,440	45,950	1,490
		1-Mar	47,034	44,706	2,328
		1-Feb	40,624	19,990	20,634
		5-Jan	25,855	15,286	10,569
	Summer 4408 2015-1	6			
				Total	Total Not
SED Code	School District		Total Count	Verified	Verified
010100010000	ALBANY CITY SD		401	401	*
010201040000	BERNE-KNOX-WESTERLO CSD		29	29	*
010306060000	BETHLEHEM CSD		95	95	*
010402060000	RAVENA-COEYMANS-SELKIRK CSD		51	51	*
010500010000	COHOES CITY SD		49	48	1
010601060000	SOUTH COLONIE CSD		101	101	*
010615020000	MENANDS UFSD		3	0	3
010623060000	NORTH COLONIE CSD		81	81	*
010701030000	GREEN ISLAND UFSD		3	0	3
010802060000	GUILDERLAND CSD		89	49	40
011003060000	VOORHEESVILLE CSD		12	12	*
011200010000	WATERVLIET CITY SD		52	52	*
020702040000	GENESEE VALLEY CSD		9	9	*
020801040000	BELFAST CSD		3	3	*
021601040000	FRIENDSHIP CSD		4	4	*
022001040000	FILLMORE CSD		12	12	*
022302040000	CUBA-RUSHFORD CSD		8	8	*

## Common Errors

- If a change is made <u>after</u> verification, re-verify placement
- Shared Aide, Half-time Aide, LPN, RN, or Interpreter (not BOCES) need supplemental form completed
- Cannot add additional related services to private placements – rate set by SED

# Tips for Success

- Be familiar with the NYSED STAC on-line system
- Utilize screens to determine completion of STAC process
- Effective communication between Special Education/CSE and the Business Office
- Submit STACs information timely
- Utilize Calendars
- Record keeping
- Reference/Print output reports

### **Contact Information**

Questar III
State Aid & Financial Planning Service
10 Empire State Blvd.
Castleton, NY 12033

(518) 477-2635 Fax (518) 477-4284

http://sap.questar.org twitter.com/qiiisap - @qiiisap