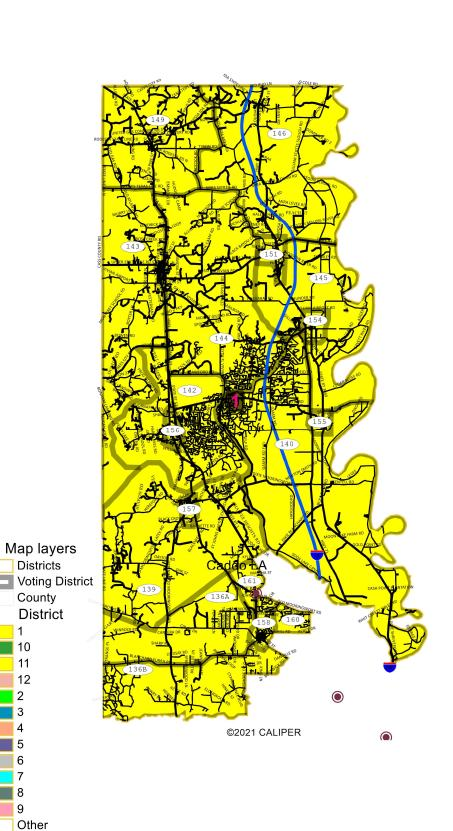
District: 1



0

3

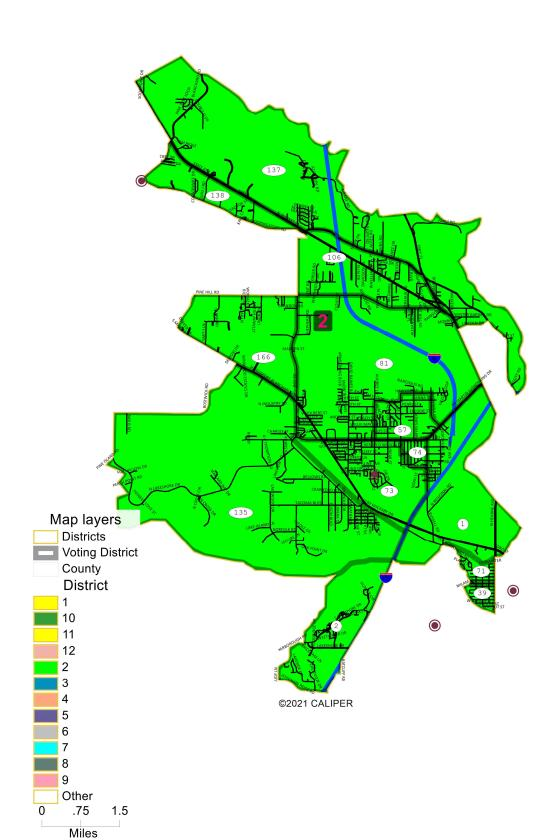
Miles

6

Field Val	ue
District	1
Population 202	14
Deviation 3	93
% Deviation 1.98	%
White 151	80
% White 75.1	%
Black 34	58
% Black 17.11	%
Other 2	17
% Other 1.07	%
18+_Pop 156	27
18+_Wht 120	62
% 18+_Wht 77.19	%
18+_Blk 25	49
% 18+_Blk 16.31	%
18+_Oth 1	34
% 18+_Oth 0.86	%

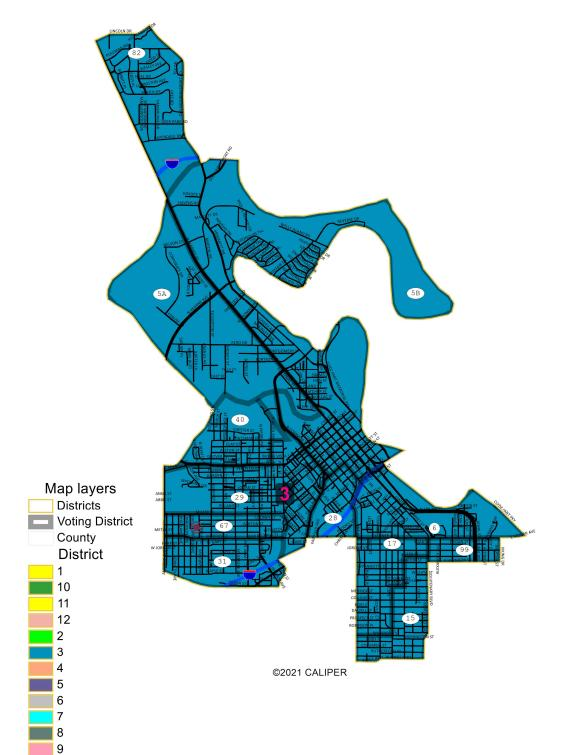






Field	Value
District	2
Population	18931
Deviation	-890
% Deviation	-4.49%
White	6047
% White	31.94%
Black	11603
% Black	61.29%
Other	319
% Other	1.69%
18+_Pop	14217
18+_Wht	4938
% 18+_Wht	34.73%
18+_Blk	8446
% 18+_Blk	59.41%
18+_Oth	206
% 18+_Oth	1.45%





Other .5

Miles

1

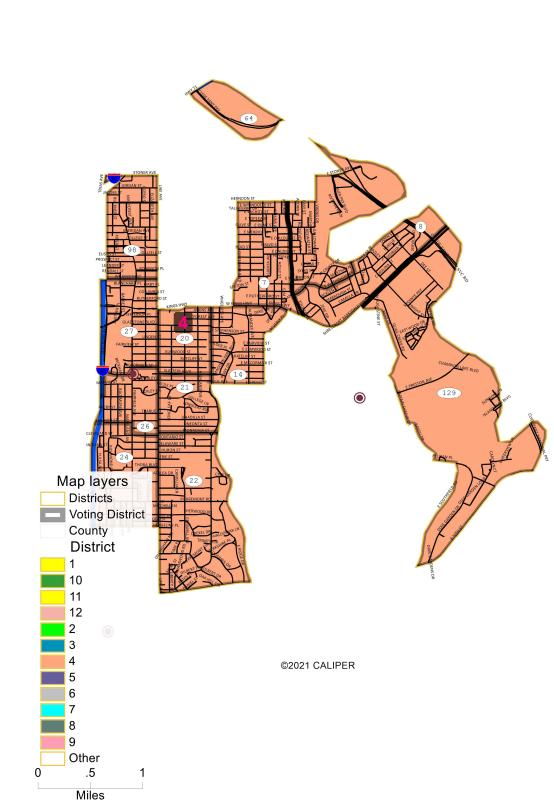
0

District:	3
-----------	---

Field	Value
District	3
Population	17292
Deviation	-2,529
% Deviation	-12.76%
White	4164
% White	24.08%
Black	11949
% Black	69.1%
Other	273
% Other	1.58%
18+_Pop	13539
18+_Wht	3695
% 18+_Wht	27.29%
18+_Blk	9071
% 18+_Blk	67%
18+_Oth	187
% 18+_Oth	1.38%

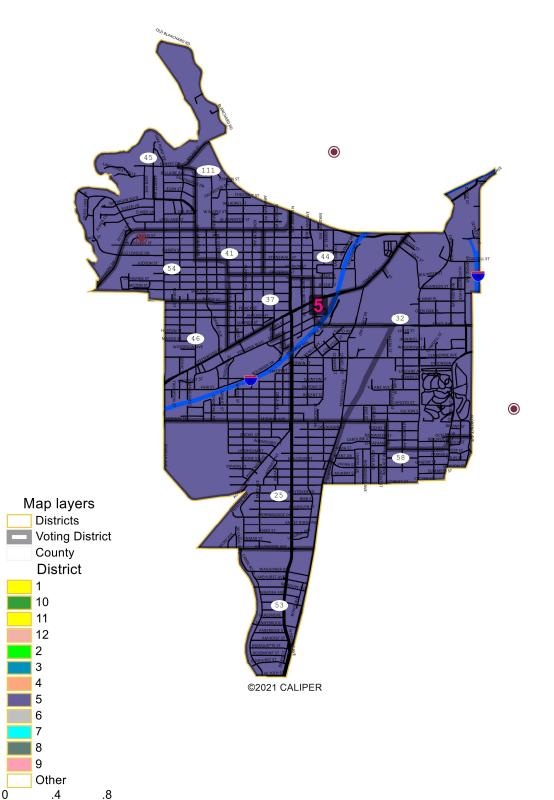






Field	Value
District	4
Population	18656
Deviation	-1,165
% Deviation	-5.88%
White	11059
% White	59.28%
Black	5482
% Black	29.38%
Other	379
% Other	2.03%
18+_Pop	14846
18+_Wht	9229
% 18+_Wht	62.16%
18+_Blk	4019
% 18+_Blk	27.07%
18+_Oth	286
% 18+_Oth	1.93%

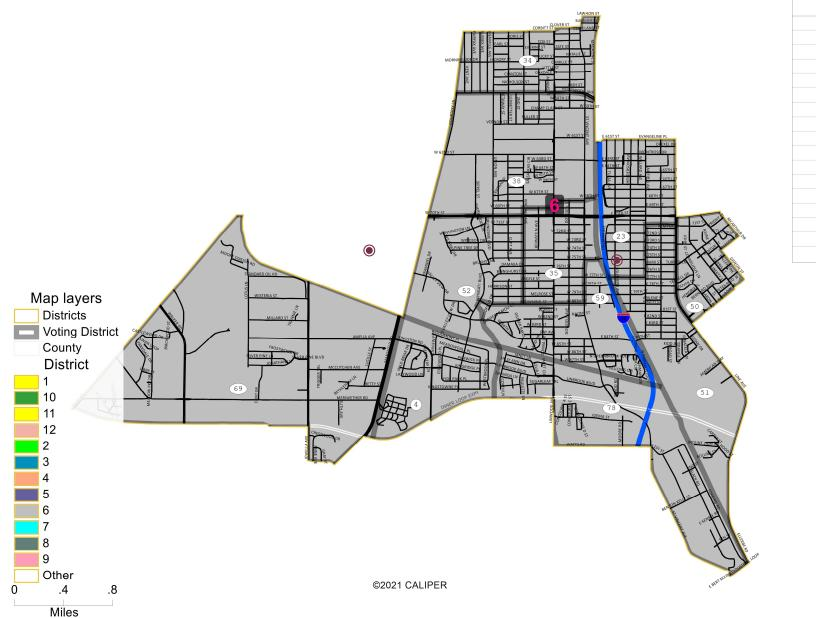




Miles

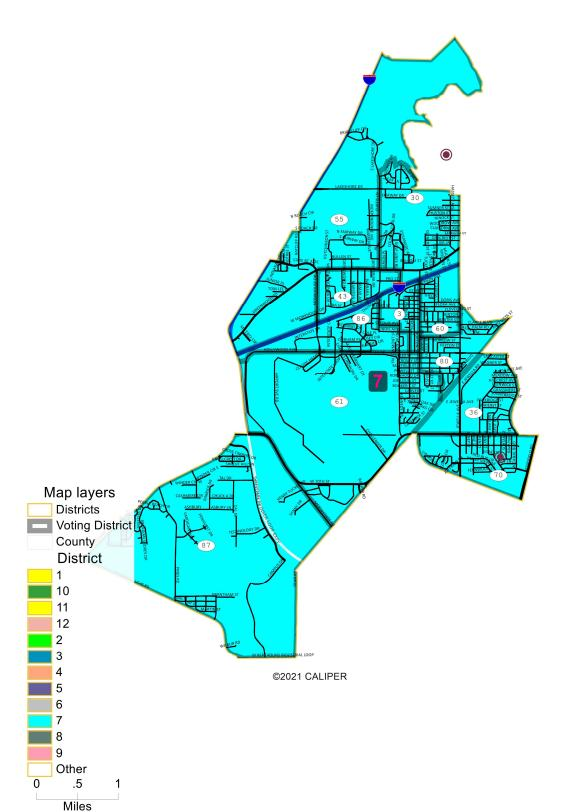
Field	Value
District	5
Population	17018
Deviation	-2,803
% Deviation	-14.14%
White	1173
% White	6.89%
Black	14942
% Black	87.8%
Other	244
% Other	1.43%
18+_Pop	12692
18+_Wht	1026
% 18+_Wht	8.08%
18+_Blk	11068
% 18+_Blk	87.2%
18+_Oth	162
% 18+_Oth	1.28%





Value	Field
6	District
18772	Population
-1,049	Deviation
-5.29%	% Deviation
1908	White
10.16%	% White
15739	Black
83.84%	% Black
275	Other
1.46%	% Other
13775	18+_Pop
1661	18+_Wht
12.06%	% 18+_Wht
11434	18+_Blk
83.01%	% 18+_Blk
172	18+_Oth
1.25%	% 18+_Oth





Field	Value
District	7
Population	17845
Deviation	-1,976
% Deviation	-9.97%
White	1469
% White	8.23%
Black	15711
% Black	88.04%
Other	145
% Other	0.81%
18+_Pop	13070
18+_Wht	1260
% 18+_Wht	9.64%
18+_Blk	11366
% 18+_Blk	86.96%
18+_Oth	98
% 18+_Oth	0.75%

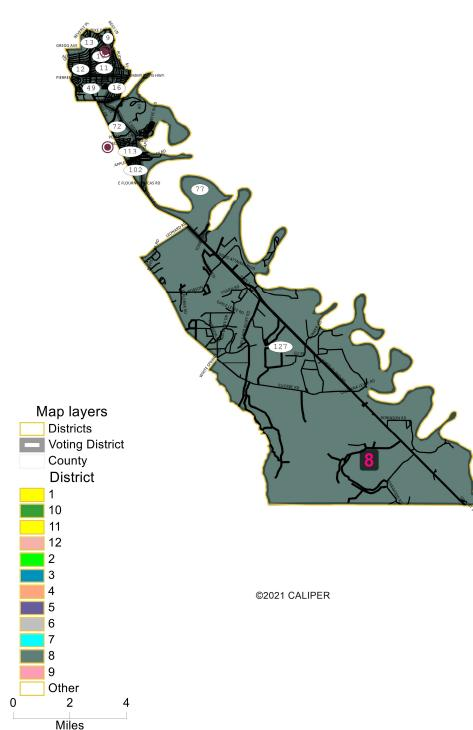


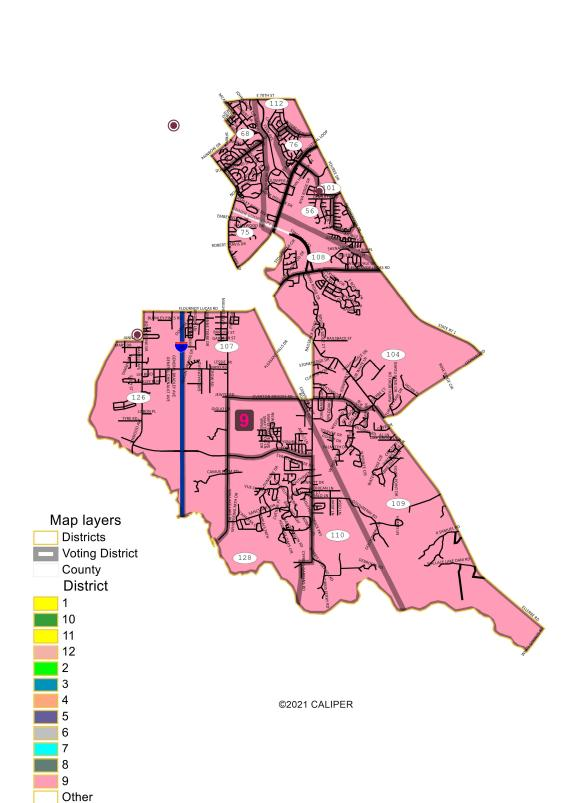
District: 8

Value
8
20589
768
3.87%
15630
75.91%
2595
12.6%
298
1.45%
16614
13023
78.39%
1868
11.24%
215
1.29%



Cedric Floyd, President & CEO P.O. Box 141 Kenner, LA 70063 (504) 450-3474





.75

Miles

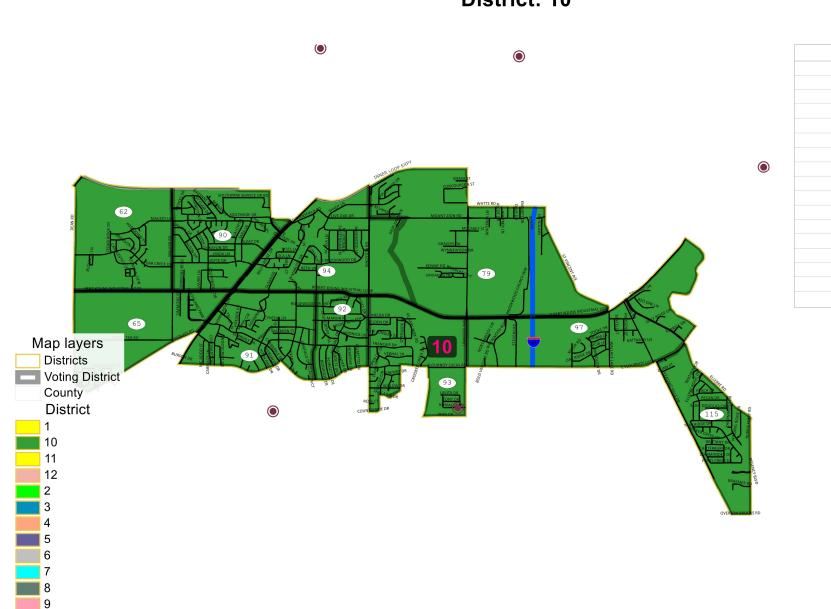
0

1.5

District: 9

Field	Value
District	9
Population	24830
Deviation	5,009
% Deviation	25.27%
White	17906
% White	72.11%
Black	4132
% Black	16.64%
Other	294
% Other	1.18%
18+_Pop	19068
18+_Wht	14109
% 18+_Wht	73.99%
18+_Blk	2986
% 18+_Blk	15.66%
18+_Oth	210
% 18+_Oth	1.1%





District: 10

10	District
21893	Population
2,072	Deviation
10.45%	% Deviation
8901	White
40.66%	% White
11320	Black
51.71%	% Black
384	Other
1.75%	% Other
16260	18+_Pop
7436	18+_Wht
45.73%	% 18+_Wht
7646	18+_Blk
47.02%	% 18+_Blk
275	18+_Oth
1.69%	% 18+_Oth

Field

Value



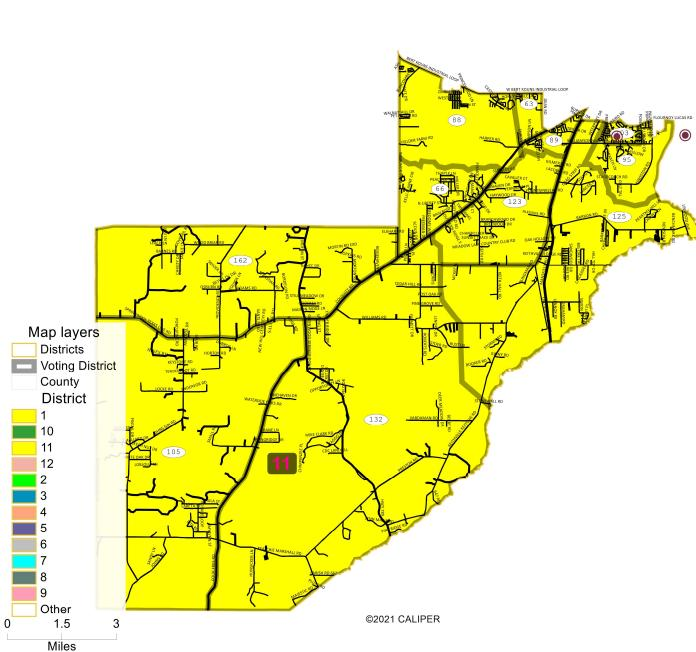
©2021 CALIPER

.5 Miles

1

Other

0

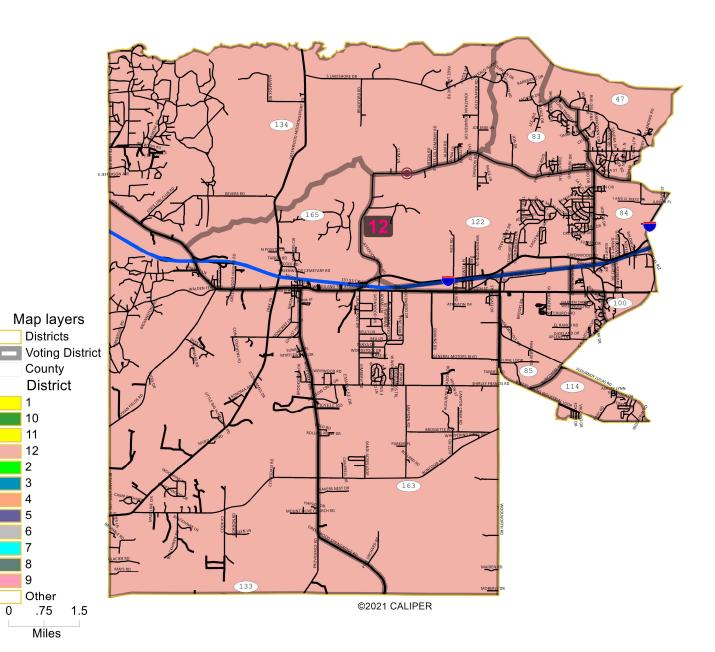


Field	Value
District	11
Population	20608
Deviation	787
% Deviation	3.97%
White	12757
% White	61.9%
Black	6245
% Black	30.3%
Other	289
% Other	1.4%
18+_Pop	16134
18+_Wht	10437
% 18+_Wht	64.69%
18+_Blk	4569
% 18+_Blk	28.32%
18+_Oth	169
% 18+_Oth	1.05%



Cedric Floyd, President & CE0 P.O. Box 141 Kenner, LA 70063 (504) 450-3474





Field	Value
District	12
Population	21200
Deviation	1,379
% Deviation	6.96%
White	7263
% White	34.26%
Black	12122
% Black	57.18%
Other	691
% Other	3.26%
18+_Pop	16565
18+_Wht	6183
% 18+_Wht	37.33%
18+_Blk	9121
% 18+_Blk	55.06%
18+_Oth	463
% 18+_Oth	2.8%

