

REGULAR BOARD MEETING - REVISED

Keene-Riverview Elementary, MPR, 832 Park Avenue

Tuesday, March 26, 2019 07:00 PM

- I. 6:00 p.m. Call to Order
- II. 6:00 7:00 p.m. Study Session: Summer School 2019 Review

Summer School Study Session (p. 3)

III. 7:00 p.m. - Resume Regular Board Meeting

- 1. Pledge of Allegiance
- 2. Approval of Agenda
- 3. Communications
- 4. Proclamations:

Education Support Professionals (p. 30)

WA School Retirees (p. 31)

IV. Information Items:

- 1. Mustang Thrive DC Trip Report
- 2. PTA Update
- 3. Special Services Update

Special Services Update (p. 32)

V. Protocol for Addressing Board:

Welcome to the Board Meeting (p. 55)

- VI. Hearing of Visitors:
- VII. Reports:
 - 1. Assistant Superintendent's Report Curriculum and Instruction
 - 2. Assistant Superintendent's Report Business and Operations

February 2019 Financial Reports (p. 56)

March 2019 Student Enrollment (p. 64)

- 3. Superintendent's Report
- 4. Board Members' Reports
- 5. Student Representatives' Reports

VIII. Consent Items: REVISED

1. Certificated Personnel - REVISED

Cert - March 26, 2019 (p. 67)

2. Classified Personnel - REVISED

Class - March 26, 2019 (p. 68)

3. Approval of Minutes

Regular Board Meeting - February 26, 2019 (p. 69)

4. Contracts and Personal Service Agreements

Contracts and PSAs (p. 74)

5. Volunteer Coaches

Vol Coach (p. 75)

6. Vouchers and Payroll

Payable March 29, 2019 (p. 76)

IX. Old Business:

- X. Action Items:
 - 1. District Instructional Materials Committee Membership

Instructional Materials Committee (p. 121)

2. Amendment of Policy No. 4213: School District Firearms and Use of Force - SECOND READING

Policy No.4213 Firearms and Use of Force (p. 122)

 Adoption of Policy No. 3206: Sexual Harassment of Students Prohibited -SECOND READING

Policy No.3206: Sexual Harassment of Students (p. 131)

4. 2018-19 Boys and Girls Club of Benton and Franklin Counties Teen Recreational Services Agreement

2018-19 Boys and Girls Club Agreement (p. 135)

5. Out-of-State Travel: AVID 9 Class to University of Idaho

Out-of State Travel: AVID 9 Class (p. 136)

- XI. Discussion Items:
 - 1. 2019 Graduation Date
- XII. Future Meetings:
 - Regular Board Meeting, April 9, 2019, Keene-Riverview Elementary, 7:00 p.m.
 - o Regular Board Meeting, April 23, 2019, Keene-Riverview Elementary, 7:00 p.m.
- XIII. Adjournment:
- XIV. Executive Session: To receive and evaluate complaints or charges brought against a public officer or employee RCW 42.30.110 (1) (f)

PROSSER SCHOOL DISTRICT SUMMER SCHOOL 2019 MARCH 26, 2019

2018 Summer Program Costs

PROGRAMS	GRAMS
-----------------	-------

Basic Ed Summer School - PHS

Basic Ed Summer School - Kinder Jumpstart

State - Extended School Year - Sp. Ed.

Title II

Rural & Low Income

Title IV - Student Support/Enrichment

Title I, C Migrant Ed Summer School

LAP

LAP High Poverty

Title III & State Transitional Bilingual

Cost

Description

\$18,800.73PHS SS Credit Retrieval and Washington State History.

\$22, I 54.00Staff, supplies, transportation

\$3,855.43Extended School Year Staffing

\$2,712.14PD at KRV & Heights Summer Schools - Staffing

\$8,439.00Staffing for K-5 Enrichment Classes: Art, Music.

\$8,556.00Robotics Class – Staff and Robot kits

\$49,535.00KRV, Heights & HMS - Staff, Transportation, Field Trips

\$7,829.28Imagine Learning - Staff, transportation

\$91,067.69KRV, Heights & HMS - Staff, Transportation, Supplies, Field Trips

\$7,999.00AVID Excel Class - Staff, Supplies

Total 2017-2018 \$220,948.27

2016-18 KRV DRA Data

	DRA Spring 2016-17 at bench mark	DRA Fall Testing 2017- 18 (meeting benchmark in Lit)	DRA Spring Testing 2017-18 (meeting benchmark in Lit)	DRA Fall Testing 2018-19	Spring DRA Testing 2018-19
Kindergarten	45%	63%	56%	66%	
First Grade	70%	30%	62%	32%	
Second Grade		57%	74%	49%	

READING

- 2018 Summer School was effective to maintain the summer slump for KRV students
- We used intervention (not enrichment)
 but we are talking small numbers...Approx
 25 students in each grades K-1st
- 2019 Summer School
 - Addresses more students
 - Perhaps in a lab type atmosphere
 - Can be done 8-10 weeks
 - Uses materials we are familiar with Footprints...
 - Or IREADY Reading (if we can get funding to try it and monitor during the school year)
 - Will need small group teacher support /on line instruction to be effective

2018-19 KRV i-Ready Math Data

		a Fall		i-Ready Math Data Winter 2019		i-Ready Math Data Spring 2019			
Kindergarten	10%	90%	0 %	30%	70%	0%			
First Grade	8%	72%	19%	31%	61%	7%			
Second Grade	10%	56%	34%	22%	64%	14%			

Green 2 or more levels below

Red I level below

Blue on or above level

I-READY MATH (FIRST YEAR)

DURING SCHOOL DAY

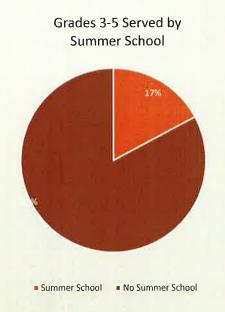
- 96+ Students being served
- Students attend two 40 minutes periods a week
- Combination of on-line/small group target groupings
- Students already meting typical growth/moving toward stretch goals
- All Kindergarten students moving on 2nd trimester
- Lack of funding...can not move all 1st and 2nd grade students on

SUMMER SCHOOL 2019

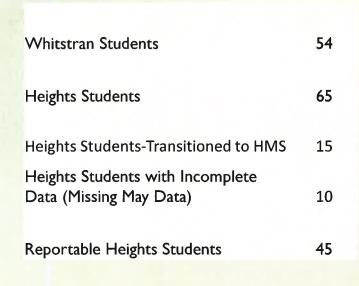
- Started last year with a few students/but not familiar with the program
- · Can be used during a lab model this year
- If runs 8-10 weeks can make more growth
- Runs simultaneously with small group instruction
- Needs facilitation by adults who can target focused need instruction

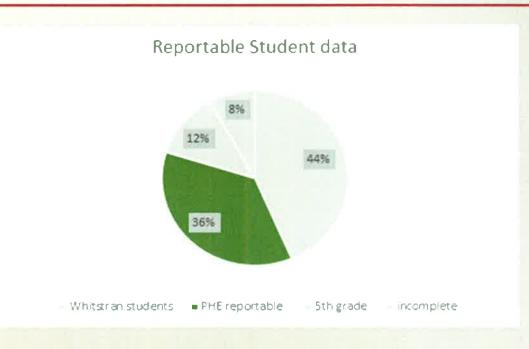
GRADES 3-5 STUDENTS SERVED BY SUMMER SCHOOL COMBINATION (HEIGHTS AND WHITSTRAN)

	Heights	Whitstran	Total
Non-Summer			
School			
Students	51	89	601
Summer			
School			
Students	70	54	124
Total			
Enrollment 3-5	583	143	726

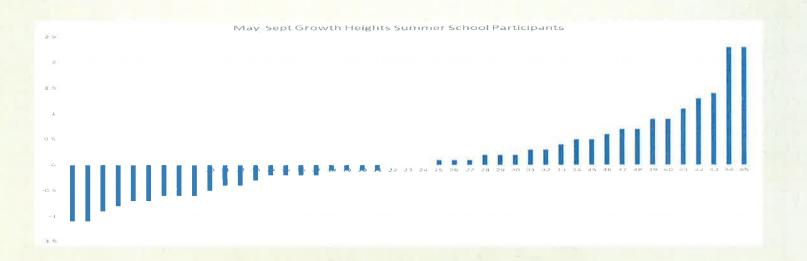


NUMBER OF HEIGHTS ELEMENTARY STUDENTS WITH REPORTABLE SUMMER SCHOOL GROWTH DATA

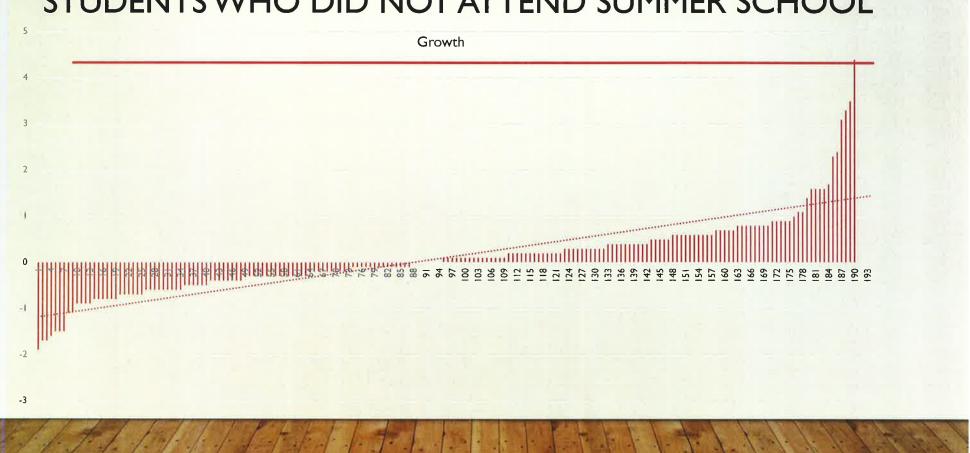




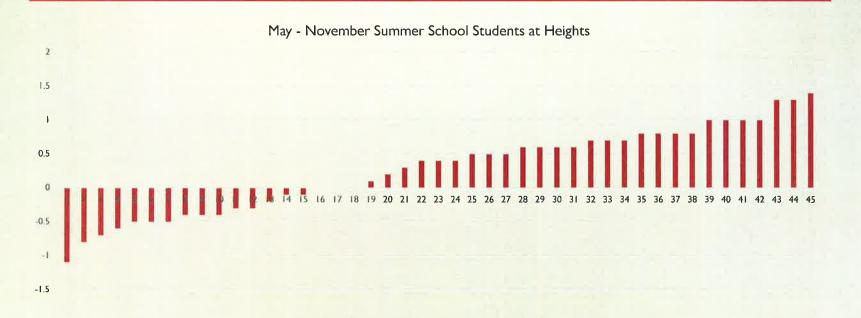
SUMMER GROWTH (MAY-SEPT) FOR REPORTABLE HEIGHTS SUMMER SCHOOL STUDENTS





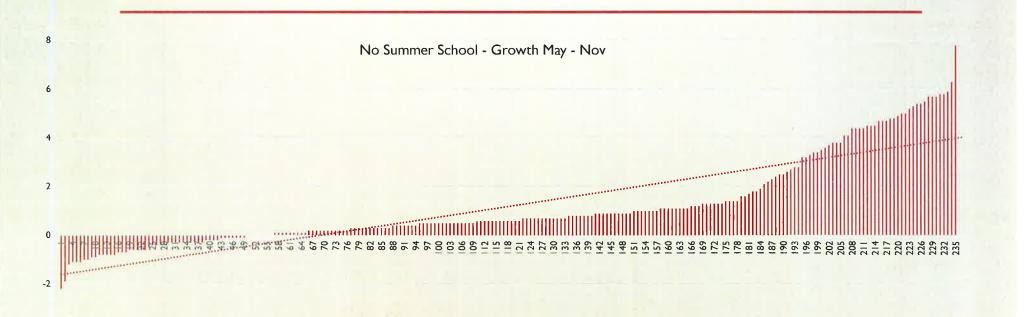


HEIGHTS GROWTH DATA (MAY – NOV) FOR STUDENTS WHO ATTENDED SUMMER SCHOOL

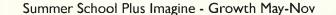


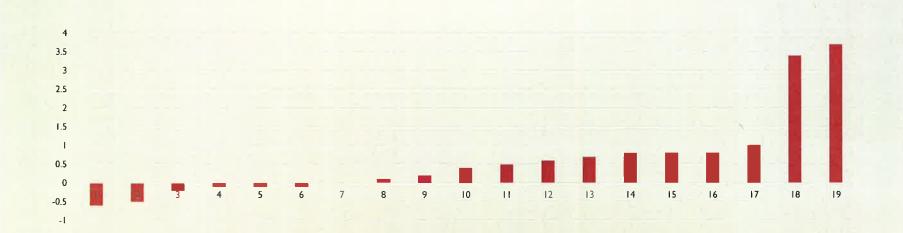
HEIGHTS GROWTH DATA (MAY-NOV) FOR REPORTABLE STUDENTS WHO DID NOT ATTEND SUMMER SCHOOL

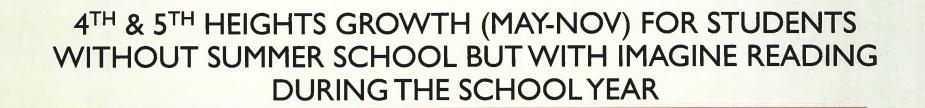
10

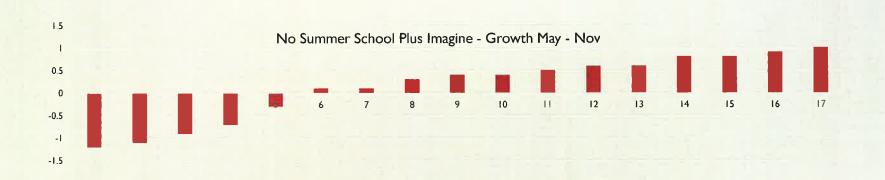




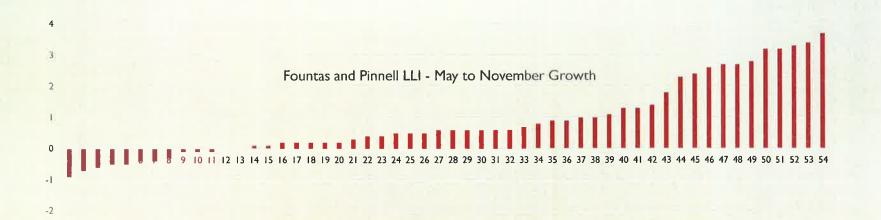




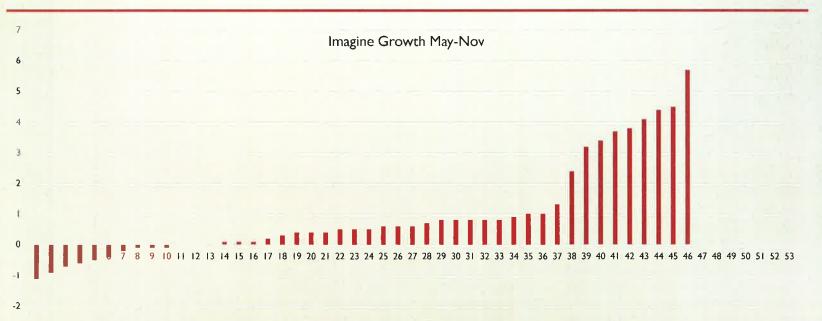




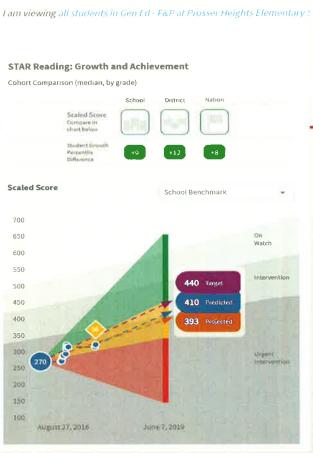
4TH & 5TH HEIGHTS GROWTH (MAY-NOV) FOR STUDENTS IN FOUNTAS & PINNELL LLI DURING THE DAY





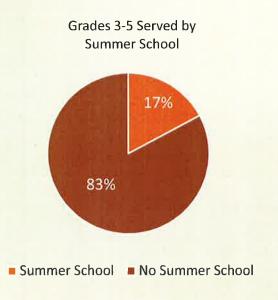




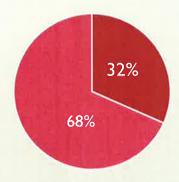




PERCENTAGE OF HEIGHTS STUDENTS SERVED DURING THE SUMMER COMPARED TO THE SCHOOL YEAR



Heights 3-5 Population Served with Imagine and/or Fountas & Pinnell Support




32% Served 68% Non-Served

PROPOSED SUMMER PROGRAMS

- Kinder Jumpstart June 19-July 3
- K-5 Reading and Math Intervention Programs 3 days per week 9:00-11:00, June 17-July 31
- Migrant K-5 Summer School June 19- July 12
- Migrant/21st Century 6-8 Summer School June 19 July 19
- PHS Credit Retrieval June 12 July 31

KINDER JUMPSTART

- 2 weeks during the regular K-5 Migrant Summer School to share transportation
- Three sections One teacher, one para per class



K-5 Migrant Summer School

Funding from OSPI: \$118,631 (pending approval) Serve: 236 Priority For Services Students (PFS)

BILITERACY STRAND: K-2 Students in the Late Exit Program
NON-BILITERACY STRAND: K-5
Students who are not in Late Exit

Staff: I director, I instructional Coach, I4 teachers, 4 paras, I health aide, I secretary

2019 HMS 21st Century and PSD Migrant Program

21st Century will hire teachers and tutors for a 4 week summer program, including supplies and other expenses.

PSD Migrant program will hire a teacher and a para for the same program.

District responsibility: Transportation

Project Green Curriculum: STEM based curriculum that teaches students to be good stewards of their environment and raise awareness of environmental issues through fun, project-based learning.



www.wagreenschools.org info@wagreenschools.org 206.351.0506



Zombie Guacamole:

The Story of Cycling Matter and Decomposition

Project Green STEM Curriculum would be used in Grades K-8



www.wagreenschools.org info@wagreenschools.org 206.351,0506

Table of Contents

1		Ambitious Science Teaching	3
2		Next Generation Science Standards	5
3		Teacher Background	8
4		Anchoring Phenomenon Story	29
5		Landfill Model	30
6		Composting Model	31
7		Overview: Lessons	32
8	Lesson One	Garbage Travels	33
9	Lesson Two	Eliciting Student's Science Ideas – Developing Models to Explain the Zombie Guacamole	37
10	Lesson Three	An FBI Investigation	42
11	Lesson Four	Decomposition Detectives	46
12	Lesson Five	Modeling Madness	51
13	Lesson Six	The Race to Decomposition	55
14	Lesson Seven	Digging into Nutrients	60
15	Lesson Eight	How Stable is your Food Web?	64
16	Lesson Nine	Food Miles Mapping	68
17	Lesson Ten	Eat Locally, Think Globally	73
18	Lesson Eleven	The Future of Waste	77
19	Lesson Twelve	Waste Not, Want Not	81
20	Lesson Thirteen	Taking Action!	84
21	Lesson Fourteen	Revisiting our Refuse	88

PHS CREDIT RETRIEVAL

- MAC open 3 days per week from 9:00am to noon
- Students can work in the MAC and from home
- Assessments must be taken in the MAC
- One teacher

2019 Summer Program Fund District Funds Available

PROGRAMS

Title I, A

Total Allocation Contribution

Basic Ed Summer School - PHS TBD - Business Ofc. Basic Ed Summer School - Kinder Jumpstart TBD - Business Ofc. State - Extended School Year - Sp. Ed. TBD - SPED \$0.00 Title II Rural & Low Income: Carryover/No Grant Renewal \$4,000.00 Title IV - Student Support/Enrichment (field trips) \$9,000.00 Title I, C Migrant Ed Summer School \$118,631.00 LAP \$8,000.00 \$0.00 LAP High Poverty

\$0.00


\$118,235.00

ESTIMATED 2019 SUMMER SCHOOL COSTS FOR PROPOSED PROGRAMS

Program	Cost	Basic Ed	Other	Other Source
Kinder Jumpstart	\$22,000	\$22,000		
K-5 Reading/Math Intervention	\$24,000	\$16,000	\$8,000	LAP
K-5 Migrant Summer School	\$85,000*		\$85,000	Migrant
6-8 Migrant/21st Century Summer School	\$45,000*	\$10,000**	\$35,000	Migrant/21st Century
PHS Credit Retrieval	\$19,000	\$19,000		
Total		\$67,000	\$133,000	

^{*}Field Trip Costs will be determined at a later and those costs are covered with Title IV

^{**}Pay rate differential





WHEREAS, education support professionals are involved in nearly every aspect of education – maintaining buildings and grounds, preparing and serving meals, keeping school facilities clean and orderly, assisting in the classroom, providing over 60 percent of all instructional hours to special education, English Language Learner and opportunity gap students, performing and conducting research activities, providing information technology and media services, administrative support functions, safe transportation, and a secure and healthy environment, and many other specialized services; and

WHEREAS, these dedicated individuals deserve recognition and thanks for the outstanding work they do for this state, their communities and the students enrolled in Washington's public schools and universities; and

WHEREAS, there are over 62,000 education support professionals working with, and helping children in, Washington's universities and public schools; and

WHEREAS, education support professionals are instrumental in fulfilling the state's responsibility to educate all students; and

WHEREAS, by supporting the learning environment, education support professionals are crucial partners with teachers, parents, administrators and school boards;

NOW THEREFORE, I, Jay Inslee, Governor of the state of Washington, do hereby proclaim March 11-15, 2019, as

Education Support Professionals Week

in Washington, and I encourage all people in our state to join me in this special observance.

CONTRACTOR OF THE PROPERTY OF

Signed this 27th day of February, 2019

Governor Jay Inslee

The State of Washington



Aroclamation

WHEREAS, the Washington State School Retirees' Association (WSSRA) recognizes all retired school employees; and

WHEREAS, the WSSRA educates and assists retirees in meeting the special challenges retirement brings and works to improve their general welfare; and

WHEREAS, the WSSRA aids in advancing education by supporting high educational standards; and

WHEREAS, the WSSRA promotes group and individual involvement in charitable projects and activities, sponsors scholarships, and maintains interest and participation in educational and community activities; and

WHEREAS, the WSSRA supports and encourages retired educators to remain active in the education profession through volunteer activities associated with learning;

NOW, THEREFORE, I, Jay Inslee, Governor of the state of Washington, do hereby proclaim March 18-24, 2019 as

School Retirees Appreciation Week

in Washington, and I encourage all people in our state to join me in this special observance.

A CONTROL OF THE PARTY OF THE P

Signed this 14th day of February, 2019

Governor Jay Inslee



Special Service Update-3/22/19

Department work Coffee with Dr. Enns was held at KRV for parents on 3/21/19 The Field day that was being planned for the middle school and high school life skills students on May 15th has been tabled for next year. Observed in three classrooms to provide assistance to managing the environment for improved behavior. Working with an elementary teacher on room structure and staff roles to reduce the need for restraints in the classroom. Responding to two complete records requests, one involving emails Gathered the special education enrollment information that was requested by a board member Round Table Process There will be a round table held 3/27 The District has one active Parent Complaint filed with OSPI There is a possible second complaint in the works that we are actively addressing Bi-monthly building meetings Topics covered this past month include: progress monitoring and reporting to parents, measureable objectives/goals **IEP Compliance** We continue with our in-house compliance monitoring Prosser High School Nothing to report at this time Transition Program **Budget/Human Resources** Work continues to be done on course scheduling of special needs students to reduce classroom overloads ESD 123 is increasing the cost of their support services staff by 6.7% Program March count had 5 exceptions. February 2018 had 0 exceptions. If we had not received the weather extension from OSPI there would have been 25 exceptions. March 2019 student count is 326 total. 0-3: 12, 3-5 preschool: 24, K-21; 326. We are at 12.51% if figured on head count, 12.74% if figured on FTE (Head count=2,604 FTE=2,557.96) Personal Professional

Development/Training

Professional Development/Trainings completed by the director this reporting period:

- Supporting Preschoolers' Social and Emotional Development Through Music and Movement Activities
- The New Three Rs: Trauma-Invested Strategies for Fostering Resilient Learners
- 4 Lies the System Teaches School Leaders About Struggling Readers
- Hidden Triggers for College and Career Success
- **GATE** Equity Webinar Series
- Beyond Compliance: Ensuring Individual Success in Special Education
- Aha! Misbehavior is a Puzzle, Not a Threat. Discover the STOIC Framework for Behavior Support

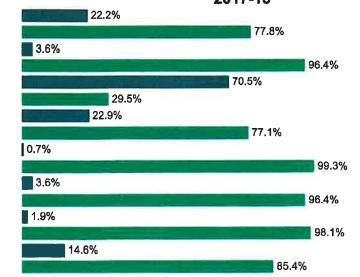
The attendees of the 'Now What? Solving the Riddle of Disruptive Student Behavior to Improve Learning" class were given the 'hands-on' portion of CPI (crisis prevention and intervention) training on 3/11/19 by Eric Larez.

2,756

Prosser School District 2017-18

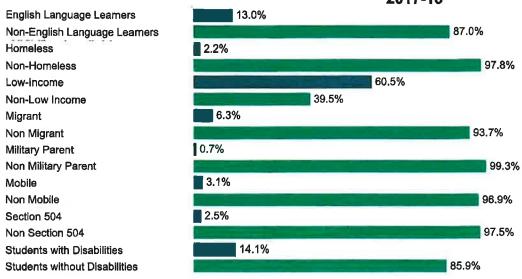


Students without Disabilities






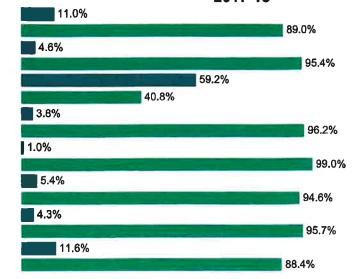
East Valley School District (Yakima) 2017-18



2,605


Ephrata School District 2017-18

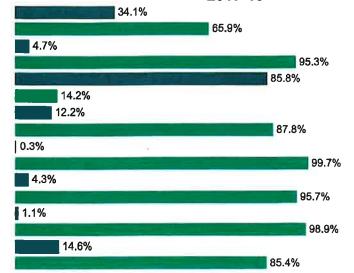




3,816

Grandview School District2017-18

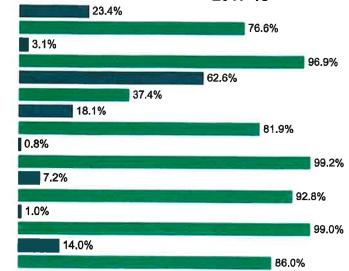





10468

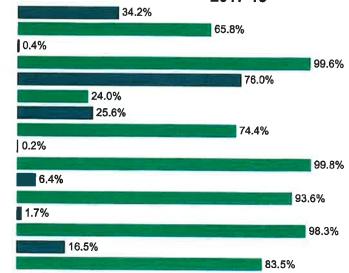
Kiona-Benton City School District 2017-18



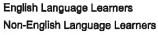


North Franklin School District 2017-18





Wapato School District 2017-18



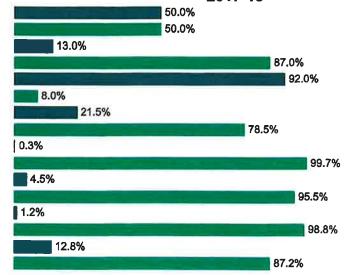
Homeless
Non-Homeless
Low-Income
Non-Low Income

Migrant

Non Migrant Military Parent Non Military Parent

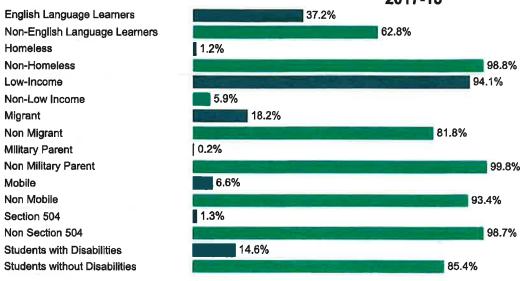
Mobile Non Mobile Section 504 Non Section 504

Students with Disabilities
Students without Disabilities

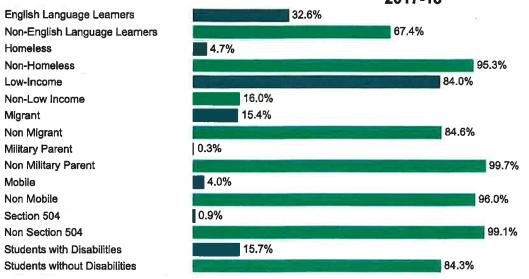


10568

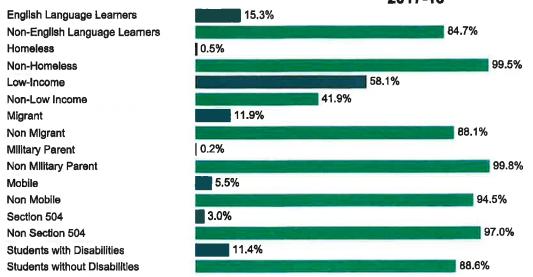
Granger School District 2017-18



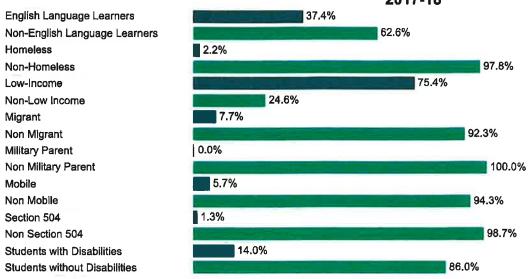
Sunnyside School District 2017-18



Kennewick School District 2017-18

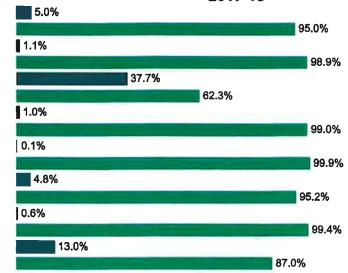


Pasco School District



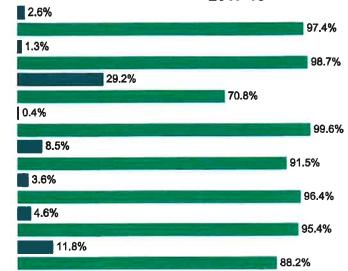
Richland School District 2017-18






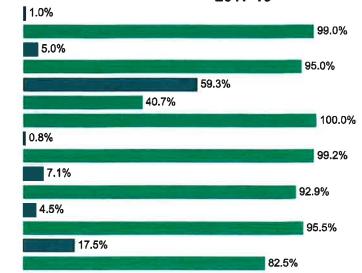
Anacortes School District



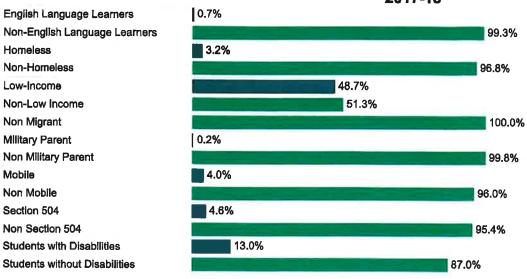


Clarkston School District 2017-18

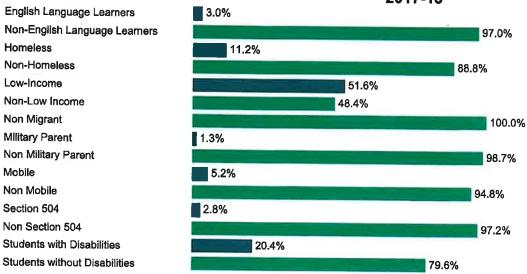




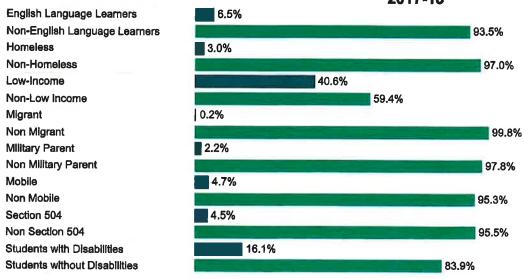
Deer Park School District 2017-18



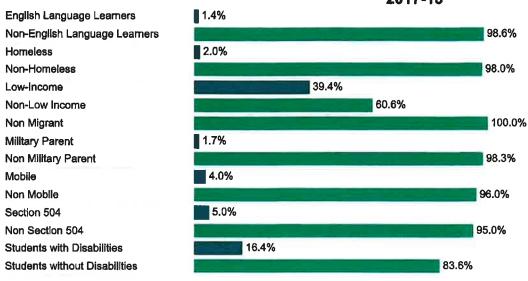
Granite Falls School District



Lakewood School District 2017-18



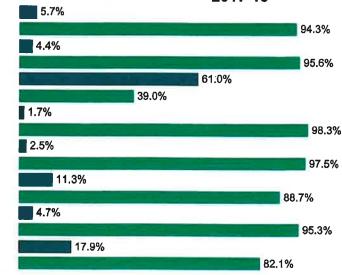
Orting School District 2017-18



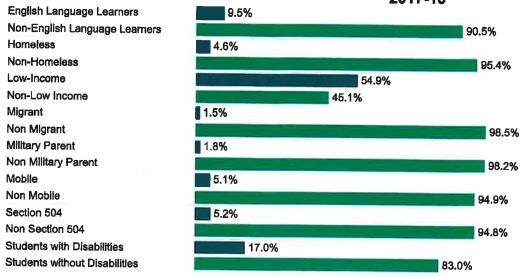
Quillayute Valley School District 2017-18




Students without Disabilities

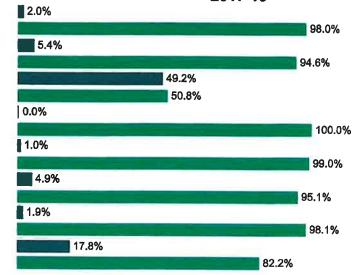


Rochester School District 2017-18



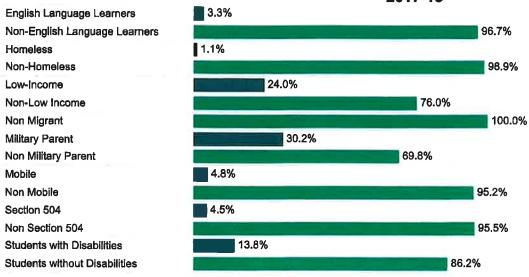
Sequim School District 2017-18





3,32(

Steilacoom Hist. School District 2017-18



SCHOOL BOARD MEETINGS

Prosser School District No. 116 * 1126 Meade Avenue, Suite A * Prosser, WA 99350

Welcome to a meeting of Prosser School District Board of Directors!

Your views and interest in education are important to us and to your schools. Whether your visit is for the purpose of bringing information to the board's attention, solving a problem, or simply to see what's going on, we hope you'll feel welcome and comfortable at this meeting. We also hope that you will leave with a better understanding of your school district and its board of directors.

How the Board Operates

As the board meeting progresses, you may notice that there is quick action on some items. This is because the board generally considers an issue for several meetings before taking action, and also because background materials on the various items are sent to members for their careful study prior to the meeting. Sometimes the board will approve a motion that encompasses many items. These items, grouped under the "consent" portion of the agenda, are considered routine. You'll be able to follow the action more carefully if you pick up a copy of the agenda that is available.

Board members are: Scotty Hunt, President; Jesalyn Cole, Vice-President; Andy Howe, Peggy S. Douglas and Scott Coleman. Student representatives are Naomi Akinbade, Layne Padelford and Kord Tuttle.

About Board Meetings

Business meetings are held twice each month, usually on the 2nd and 4th Tuesdays. The first meeting of the month is also a time for the various educational programs of the district to provide an educational presentation to the Board. These meetings begin at 7:00 p.m.

The board encourages input on all issues under discussion at the business meetings.

About Executive Sessions

The board may occasionally go into executive session, thus excluding the public and the news media from witnessing the discussion. You should

know though, that the board will only discuss issues in executive session. It must, by law, take all actions in an open meeting. The law also limits what the board can legally discuss in executive session. These closed discussions may only concern litigation, personnel selection or evaluation, negotiations, complaints against an officer or staff member or real estate transactions where public disclosure would be damaging to individuals or the general welfare of the district. Before going into executive session, the board president must estimate the time the board will return to open session.

Study Sessions

Board Study Sessions are held by the board to address specific issues and to give the board an opportunity to have staff make presentations regarding specific areas of instruction or operation. Study sessions are open meetings and offer the community an opportunity to hear the issues being discussed. Study sessions follow the same protocols as regular board meetings for addressing the board with questions or concerns.

Addressing the Board

You may present a concern to the board during the time reserved for hearing public comment. If this is the case we ask that you:

- Prior to the start of the meeting, sign in, noting the topic you intend to address to the board.
- Come to the microphone and state your name.
- Do not reflect adversely on the political or economic view, ethnic background, character or motives of any individual.
- Do keep your comments concise, non-emotional and brief.

The board is interested in hearing your concerns and your compliments too. It's best to call the superintendent's office a couple of days before the meeting. If this isn't possible, you can ask the board president to recognize you during the hearing section.

Board Hearings

The school board can be compared to a "court of last resort." If a concern cannot be solved by first talking with the teacher, principal, or appropriate district personnel, it may be forwarded to the board for hearing. Sometimes this hearing may be conducted in "executive session," meaning the public and the media are not in attendance.

About Your Board

Public schools are especially close to the communities they serve because they are governed by men and women selected from the community. These men and women - your school board; are volunteers who spend a great deal of time on the many details involved in providing quality education.

Board members serve four-year terms. They are required to file financial disclosure statements with the Washington State Public Disclosure Commission and must be registered voters of the school district

School board members attend meetings, keep communications open with other members of the community and represent the needs of the district before local, state and national representatives. They make critical decisions that have a direct impact on what children learn and how they learn it. However, a school board is a legal body and can only make decisions as a body.

You may notice that many of the decisions the board must make are not directly related to instruction. School board members are also responsible for keeping the buildings and grounds in good shape, balancing the budget, protecting the district's legal interests, and providing for long-range planning.

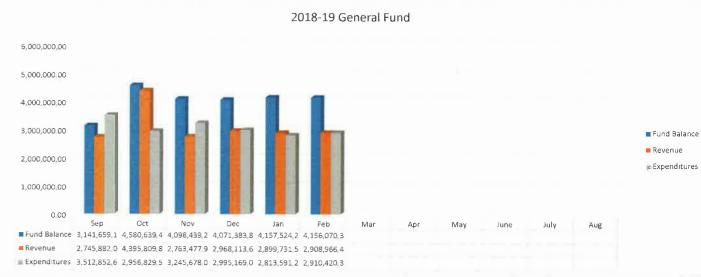
February 2019 Financial Reports

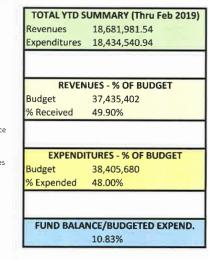


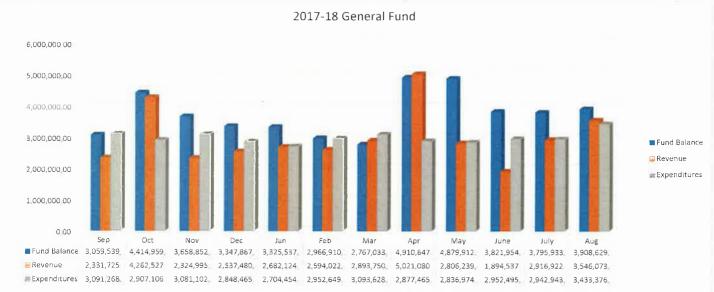
Prosser School District General Fund Budget Status 2018-19

	Actual Enrollment FTE per month	2,601.44	2,606.15	2,585.38	2,564.56	2,565.37	2,558.75	RE-014-11	(8 m) = 1				W. Table	Average 2,580.28	Budget 2.547.00	over/(under) 33.28
Was		Sept	Oct	Nov	Dec	Jan	Feb	Mar	Apr	May	June	July	Aug	Total	Original	% of
	Apportionment Percentage	9.0%	9.0%	5.5%	9.0%	9.0%	9.0%	9.0%	9.0%	5.5%	6.0%	10.0%	10.0%	YTD	Budget	Budget
Reve	nues:				(amount of the				To -0	C-10-22-21					200	300
1000	Property Taxes	33,906.88	1,315,576.27	354,063.76	34,380.49	21,001.56	43,667.38							1,802,596.34	3,022,716	59,63%
2000	Interest	5,340,33	4,966.42	5,143.01	7,363.78	6,716.78	6,594.81							36.125.13	30,000	120.42%
	Food Service	11,685.76	15,994.19	15,298.81	12,398.32	10,845.63	10,548.55							76,771.26	130,000	59.05%
	Traffic Safety	6,945.00	4,601.00	6,609.00	2,185.00	4,075.00	7,480,00							31,895.00	57,000	55,96%
	Other Local	9,126.03	10,578,45	5,572.43	-1,830,37	-344.24	-4,417,67							18,684.63	33,500	55,78%
	E-rate E-rate	87,295,77	0.00	20.00	0.00	0.00	0.00							87,315.77	90,516	96.46%
2000	Subtotal (w/o taxes)	120,392,89	36,140,06	32,643,25	20,116,73	21,293.17	20,205.69	0.00	0.00	0.00	0.00	0.00	0.00	250,791.79	341,016	73.54%
3000	Apportionment	1,831,261.61	1,831,261.62	1,119,104.32	1,831,261.61	1,968,883.34	1,845,989.71							10,427,762.21	20,344,500	51.26%
	Levy Assistance	0.00	209,708.27	396,188.11	46,587.34	0.00	0.00							652,483.72	2,001,927	32.59%
	Special Ed-Excess Cost	64,481,44	64,481,44	39,405.33	64,481.44	72,193.69	67,323.44							372,366,78	716,272	51.99%
3000	Subtotal	1,895,743.05	2,105,451.33	1,554,697.76	1,942,330.39	2,041,077.03	1,913,313.15	0.00	0.00	0.00	0.00	0.00	0.00	11.452.612.71	23,062,699	49.66%
4000	State Grants	427,275.71	423,636.10	569,297,42	520,732.99	472,708.59	508,169.82							2,921,820,63	5,778,862	50.56%
	Budget Capacity	0.00	0.00	0.00	0.00	0.00	0.00							0.00	650,000	0.00%
	Transportation	130,373.65	130,373,65	79,672.79	130,373.65	130,373.65	163,172.29							764,339,68	1,318,000	57.99%
4000	Subtotal	557,649.36	554,009,75	569,297.42	651,106.64	603,082.24	671,342.11	0.00	0.00	0.00	0.00	0.00	0.00	3,606,487,52	7.746.862	46.55%
5000	PILT	0,00	150,422.05	2,686.28	0.00	0.00	0.00	0.00	0.00	0.00	0.00	0.00	0.00	153,108.33	50,000	306,22%
6000	Federal Grants	138,189.90	234,210.39	250,089.45	320,179.37	213,277.58	248,618.16							1,404,564.85	3.050.639	46.04%
7000	Non-High (Paterson)	0.00	0.00	0.00	0.00	0.00	11,820.00			STATE OF THE PARTY				11,820.00	15,000	78.80%
8000	Other Programs	0.00	0:00	0:00	0.00	0.00					-			0.00	146,470	0.00%
9000	Sale of Bonds														0	#DIV/0!
1118	Total Revenues	2,745,882.08	4,395,809.85	2,763,477.92	2.968,113.62	2,899,731.58	2.908.966.49	0.00	0.00	0,00	0.00	0.00	0.00	18,681,981.54	37,435,402	49.90%
Expe	nditures:															
	Certificated Wages	1,503,273.13	1,244,759.55	1,275,505.62	1,224,389,96	1.186.436.46	1.224.187.85							7,658,552,57	14.999.351	51.06%
	Classified Wages	499,731.54	532,421,08	562,805,32	540,176,34	512,685,52	516,765,22	7						3,164,585.02	6,304,877	50.19%
	Payroll Taxes and Benefits	802,489.59	767,222,44	768,403,55	761,470,27	750,922,98	754,648.11							4,605,156.94	9,409,865	48.94%
	Materials, Supplies, Operating Costs	707,358.42	412,426,51	638,963.55	469,132,46	363,546.26	414,819,21							3,006,246.41	7,041,587	42,69%
	Budget Capacity								-					0.00	650,000	0.00%
	Total Expenditures	3,512,852.68	2,956,829,58	3,245,678.04	2,995,169.03	2,813,591.22	2,910,420.39	0,00	0.00	0,00	0,00	0.00	0,00	18,434,540.94	38,405,680	48.00%
Fund	Balance Increase/(Decrease)	(766,970.60)	1,438,980_27	(482,200.12)	(27,055.41)	86,140.36	(1,453,90)	0.00	0.00	0.00	0.00	0.00	0.00	247,440.60	(970,278)	
_																
Begin	ning Fund Balance	3,908,629.74	3,141,659.14	4,580,639.41	4,098,439.29	4,071,383.88	4,157,524.24	4,156,070.34	4,156,070.34	4,156,070.34	4,156,070,34	4,156,070,34	4,156,070.34	3,908,629.74		
_	g Fund Balance	3,141,659,14	4,580,639,41	4,098,439,29	4,071,383.88	4,157,524_24					4.156,070.34		4.156.070.34	4.156.070.34		

Apportionment for Sep - Dec is based on budgeted FTE; Jan - Aug is actual YTD average







Expenditures	17,585,047.19
REVEN	UES - % OF BUDGET
Budget	35,680,808
% Received	46.90%
EVERALE.	
	TURES - % OF BUDGET
Budget	35,963,443
% Expended	48 90%

10--General Fund-- FUND BALANCE -- AGENCY ACCOUNTS -- Revised -- BUDGET-STATUS-REPORT Fiscal Year 2018 (September 1, 2018 - August 31, 2019)

	ANNUAL	ACTUAL	ACTUAL			
A. REVENUES/OTHER FIN. SOURCES	BUDGET	FOR MONTH	FOR YEAR	ENCUMBRANCES	BALANCE	PERCENT
1000 LOCAL TAXES	3,022,716	43,667.38	1,802,596.34		1,220,119.66	59.63
2000 LOCAL SUPPORT NONTAX	341,016	20,205.69	250,791.79		90,224.21	73.54
3000 STATE, GENERAL PURPOSE			11,452,612.71		11,610,086.29	49.66
4000 STATE, SPECIAL PURPOSE	7,746,862	671,342.11	3,606,487.52		4,140,374.48	46.55
5000 FEDERAL, GENERAL PURPOSE	50,000	0.00	153,108.33		-103,108.33	306.28
6000 FEDERAL, SPECIAL PURPOSE 7000 REVENUES FR OTH SCH DIST	3,050,639 15,000	248,618.16	1,404,564.85		1,646,074.15 3,180.00	46.04 78.80
8000 OTHER AGENCIES AND ASSOCIATES	146,470	0.00	0.00		146,470.00	0.00
9000 OTHER FINANCING SOURCES	0	0.00	0.00		0.00	0.00
Total REVENUES/OTHER FIN. SOURCES	37,435,402	2,908,966.49	18,681,981.54		18,753,420.46	49.90
B. EXPENDITURES						
00 Regular Instruction	19,698,825	1,561,466.27	9,978,874.18	7,994,883.90	1,725,066.92	91.24
10 Federal Stimulus	0	0.00	0.00	0.00	0.00	0.00
20 Special Ed Instruction	4,067,986	353,295.38	2,034,739.08	1,533,757.44	499,489.48	87,12
30 Voc. Ed Instruction	1,600,433	118,756.40	687,565.49	588,531.98	324,335.53	79.73
40 Skills Center Instruction	0	0.00	0.00	0.00	0,00	0.00
50+60 Compensatory Ed Instruct. 70 Other Instructional Pams	4,673,624	280,878.07	1,903,251.06	1,358,723.91		69.80
70 Other Instructional Pgms 80 Community Services	267,181 83,135	7,828.19	45,226.43	30,942.88	·	28.51
90 Support Services	8,014,496	0.00 588,196.08	3,784,884.70	0.00	83,135.00 1,909,108.88	0.00 76.18
Total EXPENDITURES	38,405,680	2,910,420.39	18,434,540.94	13,827,342.53	6,143,796.53	84.00
C. OTHER FIN. USES TRANS. OUT (GL 536)	0	0.00	0.00			
D. OTHER FINANCING USES (GL 535)	0	0.00	0.00			
E. EXCESS OF REVENUES/OTHER FIN.SOURCES OVER(UNDER) EXP/OTH FIN USES (A-B-C-D)	-970,278	-1,453.90	247,440.60		1,217,718.60	-125.50
F. TOTAL BEGINNING FUND BALANCE	3,650,000		3,908,629.74			
G. G/L 898 PRIOR YEAR ADJUSTMENTS (+OR-)	XXXXXXXX		0.00			
H. TOTAL ENDING FUND BALANCE (E+F + OR - G)	2,679,722		4,156,070.34			
I. ENDING FUND BALANCE ACCOUNTS:						
G/L 810 Restricted For Other Items	0		0.00			
G/L 815 Restric Unequalized Deduct Rev	0		0.00			
G/L 821 Restrictd for Carryover G/L 825 Restricted for Skills Center	75,000		190,392.37			
G/L 828 Restricted for C/O of FS Rev	0		0.00			
G/L 830 RESERVE FOR DEBT	0		0.00			
G/L 835 Restrictd For Arbitrage Rebate	0		0.00			
G/L 840 Nonspnd FB - Invent/Prepd Itms	125,000		384,835.04			
G/L 845 Restricted for Self-Insurance	0		0.00			
G/L 850 Restricted for Uninsured Risks	0		0.00			
G/L 870 Committed to Other Purposes	0		0,00			
G/L 872 Committd to Econmc Stabilizatn	0		0.00			
G/L 875 Assigned Contingencies	0		0,00			
G/L 884 Assigned to Other Cap Projects	0		0.00			
G/L 888 Assigned to Other Purposes G/L 890 Unassigned Fund Balance	2 479 722		0.00			
G/L 891 Unassigned Min Fnd Bal Policy	2,479,722		3,580,842.93			
TOTAL	2,679,722		4,156,070.34			

20--Capital Projects-- FUND BALANCE -- AGENCY ACCOUNTS -- Revised -- BUDGET-STATUS-REPORT Fiscal Year 2018 (September 1, 2018 - August 31, 2019)

	ANNUAL	ACTUAL	ACTUAL			
A. REVENUES/OTHER FIN. SOURCES	BUDGET	FOR MONTH	FOR YEAR	ENCUMBRANCES	BALANCE	PERCENT
1000 Local Taxes	0	0.00	0.00		0.00	0.00
2000 Local Support Nontax	611,800	121,171.33	681,753.56		-69,953.56	111.43
3000 State, General Purpose	0	0.00	0.00		0.00	0.00
4000 State, Special Purpose	0	0.00	0.00		0.00	0.00
5000 Federal, General Purpose 6000 Federal, Special Purpose	0	0.00	0.00		0.00	0.00
7000 Revenues Fr Oth Sch Dist	0	0.00	0.00		0.00	0.00
8000 Other Agencies and Associates	0	0.00	0.00		0.00	0.00
9000 Other Financing Sources	0	0.00	0.00		0.00	0.00
sovo vener rinanerny bearees	0	0.00	0.00		0.00	0.00
Total REVENUES/OTHER FIN. SOURCES	611,800	121,171.33	681,753.56		-69,953.56	111.43
B. EXPENDITURES						
10 Sites	0	0.00	0.00	0.00	0.00	0,00
20 Buildings	27,838,979	390,642.67	1,669,598.53	6,515.00	26,162,865.47	6.02
30 Equipment	11,800	0.00	0.00	0.00	11,800.00	0.00
40 Energy	0	0.00	0.00	0.00	0.00	0.00
50 Sales & Lease Expenditure	0	0.00	0.00	0.00	0.00	0.00
60 Bond Issuance Expenditure	0	0.00	0.00	0.00	0.00	0.00
90 Debt	0	0.00	0.00	0.00	0.00	0.00
Total EXPENDITURES	27,850,779	390,642.67	1,669,598.53	6,515.00	26,174,665.47	6.02
C. OTHER FIN. USES TRANS. OUT (GL 536)	0	0.00	0.00			
D. OTHER FINANCING USES (GL 535)	0	0.00	0.00			
E. EXCESS OF REVENUES/OTHER FIN.SOURCES OVER(UNDER) EXP/OTH FIN USES (A-B-C-D)	-27,238,979	-269,471.34	-987,844.97		26,251,134.03	-96.37
F, TOTAL BEGINNING FUND BALANCE	68,264,805		68,095,807.83			
G, G/L 898 PRIOR YEAR ADJUSTMENTS (+OR-)	XXXXXXXX		0.00			
H. TOTAL ENDING FUND BALANCE (E+F + OR - G)	41,025,826		67,107,962.86			
I. ENDING FUND BALANCE ACCOUNTS:						
G/L 810 Restricted For Other Items	0		0.00			
G/L 825 Restricted for Skills Center	0		0.00			
G/L 830 Restricted for Debt Service	0		0.00			
G/L 835 Restrictd For Arbitrage Rebate	0		0.00			
G/L 840 Nonspnd FB - Invent/Prepd Itms	0		0.00			
G/L 850 Restricted for Uninsured Risks	0		0.00			
G/L 861 Restricted from Bond Proceeds	40,425,826		66,426,209.30			
G/L 862 Committed from Levy Proceeds G/L 863 Restricted from State Proceeds	0		0.00			
G/L 864 Restricted from Fed Proceeds	0		0.00			
G/L 865 Restricted from Other Proceeds	0		0.00			
G/L 866 Restricted from Impact Proceeds	0		0.00			
G/L 867 Restricted from Mitigation Fees	0		0.00			
G/L 869 Restricted fr Undistr Proceeds	0		0.00			
3/L 870 Committed to Other Purposes	0		0.00			
G/L 889 Assigned to Fund Purposes	600,000		681,753.56			
G/L 890 Unassigned Fund Balance	0		0.00			
TOTAL	41,025,826		67,107,962.86			

30--Debt Service Fund-- FUND BALANCE -- AGENCY ACCOUNTS -- Revised -- BUDGET-STATUS-REPORT Fiscal Year 2018 (September 1, 2018 - August 31, 2019)

	ANNUAL	ACTUAL	ACTUAL			
A, REVENUES/OTHER FIN. SOURCES	BUDGET	FOR MONTH	FOR YEAR	ENCUMBRANÇEŞ	BALANCE	PERCENT
1000 Local Taxes	4,092,920	68,842.68	1,773,936.27		2,318,983,73	43.34
2000 Local Support Nontax	18,000	1,155.33	10,572.71		7,427,29	58,74
3000 State, General Purpose	0	0.00	0.00		0 . 00	0,00
5000 Federal, General Purpose	0	0.00	0.00		0 . 00	0.00
9000 Other Financing Sources	134,700	0.00	54,850.00		79,850.00	40.72
Total REVENUES/OTHER FIN. SOURCES	4,245,620	69,998.01	1,839,358.98		2,406,261.02	43.32
B, EXPENDITURES						
Matured Bond Expenditures	588,765	0.00	491,869.74	0.00	96,895.26	83.54
Interest On Bonds	2,762,685	0.00	1,384,505.27	0.00	1,378,179.73	50.11
Interfund Loan Interest	0	0.00	0.00	0.00	0,00	0.00
Bond Transfer Fees	5,000	0,00	0.00	0.00	5,000.00	0.00
Arbitrage Rebate	0	0.00	0.00	0.00	0.00	0.00
Underwriter's Fees	0	0.00	0.00	0.00	0.00	0.00
Total EXPENDITURES	3,356,450	0.00	1,876,375.01	0.00	1,480,074.99	55.90
C. OTHER FIN. USES TRANS. OUT (GL 536)	0	0.00	0.00			
D. OTHER FINANCING USES (GL 535)	0	0.00	0.00			
E. EXCESS OF REVENUES/OTHER FIN.SOURCES OVER(UNDER) EXP/OTH FIN USES (A-B-C-D)	889,170	69,998.01	-37,016.03		-926,186.03	-104.16
F, TOTAL BEGINNING FUND BALANCE	650,000		761,546.90			
G. G/L 898 PRIOR YEAR ADJUSTMENTS (+OR-)	XXXXXXXX		0.00			
H. TOTAL ENDING FUND BALANCE (E+F + OR - G)	1,539,170		724,530.87			
I, ENDING FUND BALANCE ACCOUNTS:						
G/L 810 Restricted for Other Items	0		0.00			
G/L 830 Restricted for Debt Service	1,539,170		724,530.87			
G/L 835 Restrictd For Arbitrage Rebate	0		0.00			
G/L 870 Committed to Other Purposes	0		0.00			
G/L 889 Assigned to Fund Purposes	0		0.00			
G/L 890 Unassigned Fund Balance	0		0.00			
TOTAL	1,539,170		724,530.87			

40--Associated Student Body Fund-- FUND BALANCE -- AGENCY ACCOUNTS -- Revised -- BUDGET-STATUS-REPORT Fiscal Year 2018 (September 1, 2018 - August 31, 2019)

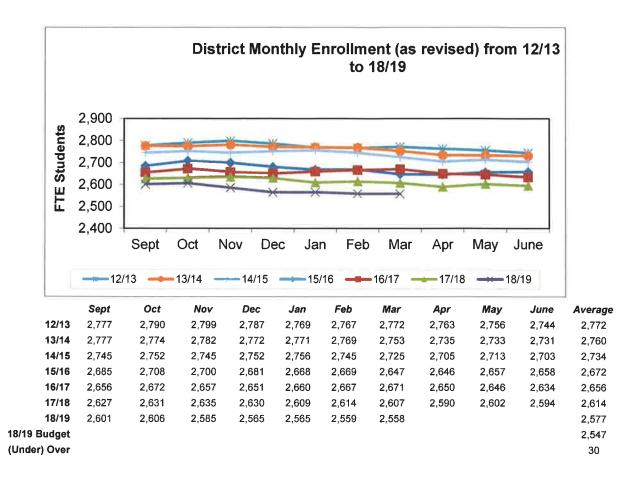
	ANNUAL	ACTUAL	ACTUAL			
A. REVENUES	BUDGET	FOR MONTH	FOR YEAR	ENCUMBRANCES	BALANCE	PERCENT
1000 General Student Body	121,236	5,764.79	74,746.95		46,489.05	61.65
2000 Athletics	333,079	20,453.42	113,431.93		219,647.07	34.06
3000 Classes	20,714	230.00	8,590.52		12,123.48	41.47
4000 Clubs	402,891	10,030.65	88,780.87		314,110.13	22.04
6000 Private Moneys	35,550	3,593.22	12,040.21		23,509.79	33.87
Total REVENUES	913,470	40,072.08	297,590.48		615,879.52	32.58
B, EXPENDITURES						
1000 General Student Body	125,150	3,359.35	51,395.72	11,209.83	62,544.45	50.02
2000 Athletics	301,616	6,102.25	89,257.05	80,175.57	132,183.38	56.17
3000 Classes	21,669	111,85	4,523.27	1,050.00	16,095.73	25,72
4000 Clubs	402,400	7,768.54	42,387.48	29,022.21	330,990.31	17.75
6000 Private Moneys	37,849	54.29	7,956.08	0.00	29,892.92	21.02
Total EXPENDITURES	888,684	17,396.28	195,519.60	121,457.61	571,706.79	35.67
C. EXCESS OF REVENUES OVER (UNDER) EXPENDITURES (A-B)	24,786	22,675.80	102,070.88		77,284.88	311.81
D. TOTAL BEGINNING FUND BALANCE	329,711		368,050.39			
E. G/L 898 PRIOR YEAR ADJUSTMENTS (+OR-)	XXXXXXXX		0.00			
F. TOTAL ENDING FUND BALANCE (C+D + OR - E)	354,497		470,121.27			
G. ENDING FUND BALANCE ACCOUNTS:						
G/L 810 Restricted for Other Items	0		0.00			
G/L 819 Restricted for Fund Purposes	354,497		470,121.27			
G/L 840 Nonspnd FB - Invent/Prepd Itms	0		0.00			
G/L 850 Restricted for Uninsured Risks	0		0.00			
G/L 870 Committed to Other Purposes	0		0.00			
G/L 889 Assigned to Fund Purposes	0		0.00			
G/L 890 Unassigned Fund Balance	0		0.00			
TOTAL	354,497		470,121.27			

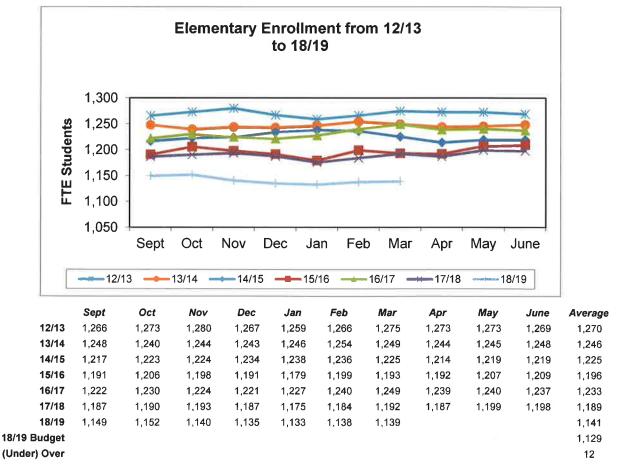
90--Transportation Vehicle Fund-- FUND BALANCE -- AGENCY ACCOUNTS -- Revised -- BUDGET-STATUS-REPORT Fiscal Year 2018 (September 1, 2018 - August 31, 2019)

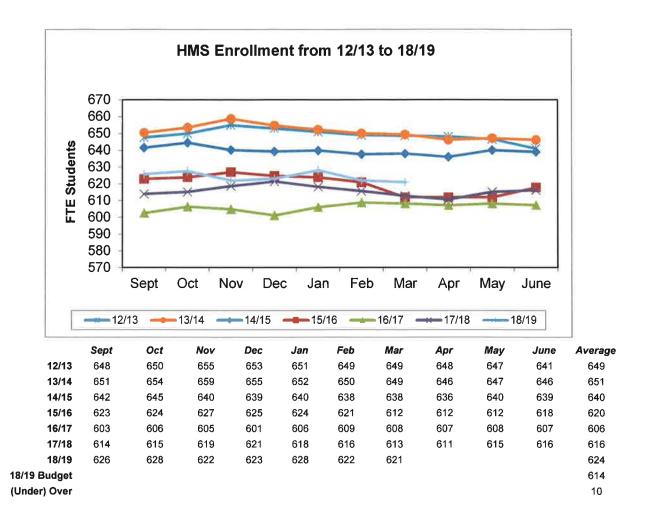
A. REVENUES/OTHER FIN. SOURCES	ANNUAL BUDGET	ACTUAL FOR MONTH	ACTUAL FOR YEAR	ENCUMBRANCES	BALANCE	PERCENT
1000 Local Taxes	0	0.00	000		0.00	0.00
2000 Local Nontax	3,000	531.75	2,975.77		24.23	99.19
3000 State, General Purpose	0	0.00	0.00		0.00	0.00
4000 State, Special Purpose	351,950	0.00	0		351,950.00	0.00
5000 Federal, General Purpose	0	0.00	0.00		0.00	0.00
6000 Federal, Special Purpose	0	0.00	0.00		0.00	0.00
8000 Other Agencies and Associates	0	0.00	000		0.00	0.00
9000 Other Financing Sources	220,000	0.00	0.00		220,000.00	0.00
A. TOTAL REV/OTHER FIN.SRCS(LESS TRANS)	574,950	531.75	2,975.77		571,974.23	0.52
B. 9900 TRANSFERS IN FROM GF	0	0.00	0.00		0.00	0.00
C. Total REV./OTHER FIN. SOURCES	574,950	531.75	2,975.77		571,974.23	0.52
D. EXPENDITURES						
Type 30 Equipment	550,000	0.00	0.00	502,041.51	47,958.49	91.28
Type 60 Bond Levy Issuance	0	0.00	0.00		0.00	0.00
Type 90 Debt	0	0.00	0.00		0.00	0.00
Total EXPENDITURES	550,000	0.00	0.00	502,041.51	47,958.49	91.28
E. OTHER FIN. USES TRANS, OUT (GL 536)	134,700	0.00	54,850.00			
F. OTHER FINANCING USES (GL 535)	0	0.00	0.00			
G. EXCESS OF REVENUES/OTHER FIN.SOURCES OVER(UNDER) EXP/OTH FIN USES (A-B-C-D)	-109,750	531.75	-51,874.23		57,875.77	-52,73
H. TOTAL BEGINNING FUND BALANCE	349,420		349,440.21			
I. G/L 898 PRIOR YEAR ADJUSTMENTS (+OR-)	XXXXXXXX		0.00			
J. TOTAL ENDING FUND BALANCE (G+H + OR - I)	239,670		297,565.98			
K. ENDING FUND BALANCE ACCOUNTS:						
G/L 810 Restricted For Other Items	0		0.00			
G/L 819 Restricted for Fund Purposes	374,370		352,415.98			
G/L 830 Restricted for Debt Service	0		0.00			
G/L 835 Restrictd For Arbitrage Rebate	0		0.00			
G/L 850 Restricted for Uninsured Risks	0		0.00			
G/L 889 Assigned to Fund Purposes	0		0.00			
G/L 890 Unassigned Fund Balance	-134,700		~54,850.00			
TOTAL	239,670		297,565.98			

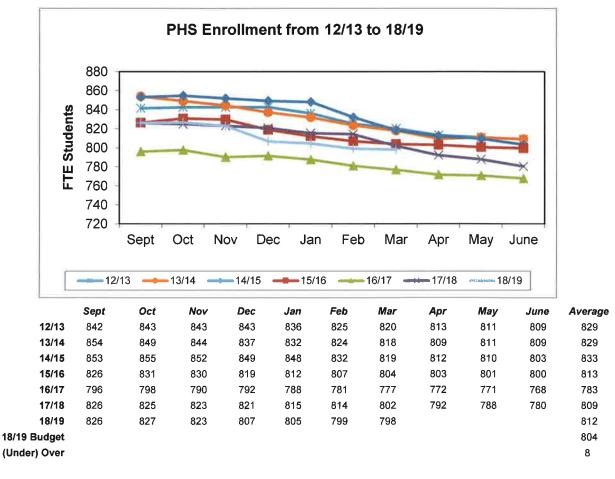
Student Enrollment for March 2019











BOARD PACKET

TO: Board of Directors

SUBJECT: Certificated Personnel - REVISED

AGENDA: Consent

DATE: March 26, 2019

PREPARED BY: Mr. Matthew Ellis, Superintendent

Certificated Employees

Sandra Douglas-Russell has submitted a letter of resignation from her position as a fourth grade teacher at Prosser Heights Elementary, effective the end of the 2018/19 school year.

Diana Razo has submitted a letter of resignation from her position as a Spanish teacher at Housel Middle School, effective the end of the 2018/19 school year.

Allen Gustavson has submitted a letter of resignation from his position as a computer aided drafting (CAD) instructor at Prosser High School, effective the end of the 2018/19 school year.

Martha Nelson has submitted a letter of retirement from her position as a special education resource room teacher at Prosser Heights Elementary, effective the end of the 2018/19 school year.

Nicole Garza has submitted a letter of resignation from her position as the ASB Advisor at Prosser High School, effective the end of of the 2018/19 school year.

BOARD PACKET

TO: Board of Directors

SUBJECT: Classified Personnel - REVISED

AGENDA: Consent

DATE: March 26, 2019

PREPARED BY: Craig Reynolds, Assistant Superintendent

CLASSIFIED EMPLOYEES

Alida Zuniga has been hired as a bilingual paraeducator at Whitstran Elementary School.

Greg North has resigned his position as a computer/desktop technician. His last day of work was March 9, 2019.

Christine Houser has been hired as an assistant track coach at Housel Middle School.

Tawnee Van Belle has been hired as a head fast pitch coach at Housel Middle School.

Erika Garcia has resigned her position as a head girls soccer coach at Housel Middle School.

William Petersen has notified the district of his intent to retire from his position as the supervisor for the transportation department. His last day of work will be August 31, 2019.

REGULAR BOARD MEETING:

The Regular meeting of the Board of Directors of Prosser School District was called to order at 7:00 p.m. by Mr. Scotty Hunt, President. Other Board members present included Mr. Andy Howe, Mrs. Peggy S. Douglas, Mrs. Jesalyn Cole and Mr. Scott Coleman. Also present were Mr. Matt Ellis, Superintendent; Mr. Craig Reynolds, Assistant Superintendent and Sonia Rivera, Secretary. Student representatives Naomi Akinbade and Layne Padelford were also in attendance. There was also an audience of school district staff and community members. Assistant Superintendent Deanna Flores, Student Representative Kord Tuttle and Secretary Julie Hyatt were excused from the meeting.

The Board meeting was held at Keene-Riverview Elementary, 832 Park Avenue. Minutes from the February 19, 2019, special Board meeting were presented and approved.

REVSION OF AGENDA:

President Hunt requested the item Cooperative Agreement with Paterson School District be added to Action Items.

APPROVAL OF AGENDA:

Motion by Andy Howe, seconded by Peggy S. Douglas and motion carried unanimously to approve the revised agenda.

COMMUNICATIONS:

- Mr. Ellis announced we had received a thank you note from the Community Awards Banquet Executive Director.
- Mr. Ellis read a letter from Darlene Morrow, Food Service Director, inviting Board members and District level administrators to participate in National School Breakfast Week, by joining students for breakfast, at each school.

INFORMATION ITEMS:

PTA Update

Jani Andrews presented a total of \$1,800 in ASB donations to the principals from Whitstran, (\$325.00), Keene-Riverview, (\$850.00) and Prosser Heights Elementary School (\$625.00) for their help and encouragement during the recent Read-a-Thon. Over 72,000 minutes of reading were logged during a two-week period. Mrs. Andrews also announced that Dr. Seuss Night is March 4 from 6:00 – 7:00 p.m. Pizza will be provided.

AVID 12 Reflections

Kasey Blair, PHS AVID Advisor introduced six AVID students who were in attendance. The students who addressed the Board were Araceli Martinez, Laura Andrade, Carlos Estrada, Will Weinmann, Benito Bravo and Christian Ramirez.

Each student expressed how much AVID has helped them in their studies, in their leadership and public speaking skills as well as preparing them for college.

Mrs. Blair concluded the presentation by stating the incredible growth she has seen in each of the students and that she is very proud of each of them.

Special Services Update

Board Meeting February 26, 2019

Dr. Duehn reviewed the update of her department which she had distributed to the Board members prior to the Board meeting.

PROTOCOL FOR ADDRESSING BOARD:

Mr. Ellis did not read the protocol for addressing the Board.

HEARING OF VISITORS:

None

REPORTS:

Assistant Superintendent's Report – Business and Operations

- February 2019 Student Enrollment
- January 2019 Financial Reports

Superintendent's Report

- Reported on the social media threat and stated that the District has teamed with local law enforcement to help with the situation. He mentioned that there is a \$100.00 reward for anyone who has information on this matter.
- Mr. Ellis recently attended a Thrive meeting with some of the topics being *Hidden in Plain Sight*, dealing with teen drug use and a symposium on teen sex trafficking.
- Deanna and Mr. Ellis looked at a school improvement planning tool which embedded principal evaluations.
- Negotiations continue with principals and non-represented. Additionally, Mr. Ellis will meet with athletic coaches on Thursday.
- Mentioned possible dates for special Board meetings, based on the Doodle survey.
- Weather has been cooperative this week and no school closures.

Board Members' Reports

Scott Coleman

• Looking forward to March 7th, bid opening day.

Andy Howe

No report

Scotty Hunt

- •Would like to participate in the Hometown Showdown dodgeball event.
- Is excited for bid opening day on March 7th.

Jesalyn Cole

- Princess Theatre is hosting the Kaleidoscope Theatre competition. This is a state-wide event and starts tomorrow at the Princess Theatre. Mrs. Cole said she was looking for volunteers, especially if it snows, as the sidewalks will need to be shoveled. This would be a good way for students to get community hours.
- Announced the *Seuss on the Loose* event taking place in downtown Prosser in the month of March.

Peggy S. Douglas

• Reported on recent meetings with PEDA. They will meet next week and are continuing to

Board Meeting February 26, 2019

work on the upcoming career fair.

• A meeting with PEDA is scheduled in mid-March to discuss the focus on the fruit industry.

Student Representatives Reports

Naomi Akinbade

- March is National History Month.
- Spring sports started Monday, teams are having indoor practices due to weather.
- Thrive is helping with the Guiding Good Choices program.
- Students were scared with the social media threat but Ms. Akinbade was appreciative of how the District responded.

Layne Padelford

- · Announced an upcoming ASB meeting.
- Drama Club is being affected because teams are practicing indoors.
- Thanked WOOSH for the set-up and tear-down of Winter Ball.
- Announced that money earned in the Showdown event will go to Jazzy Guillen.

CONSENT ITEMS:

Motion by Peggy S. Douglas, seconded by Scott Coleman and motion carried unanimously to approve the Consent Agenda as presented.

Certificated Personnel

Sue Ellen Davis submitted a letter of retirement from her position as an English language arts teacher at Housel Middle School, effective the end of the 2018/19 school year.

Classified Personnel

Trisha Rutherford was hired as a one-to-one paraeducator at Keene-Riverview Elementary School.

Approval of Minutes

Minutes from the February 19, 2019 special Board meeting were presented.

Contracts and Personal Service Agreements:

Support Advocacy & Resource Center (SARC) Memorandum of Understanding:

SARC is a non-profit agency that serves Benton and Franklin Counties, providing crisis and prevention services. The MOU is not a contract but a formalized recognition for the services provided by SARC. Currently there are no expenses incurred. Funds for this type of service would be provided through the Employee Assistance Program budget.

Volunteer Coaches

None

Vouchers and Payroll

"The following vouchers as audited and certified by the auditing officers, as required by RCW 42.24.080, and those expense reimbursement claims certified, as required by RCW 42.24.090, are approved for payment. In addition, payroll warrants in the amount of \$2,495,454.90 were also approved.

Board Meeting February 26, 2019

General Fund Voucher numbers 196474 through 196568 totaling \$211,349.57 Capital Projects Voucher number 200000121 totaling \$53,328.50 Associated Student Body Fund Voucher numbers 186111 through 186124 totaling \$5,809.31 Payroll Warrant numbers 52294 through 52334 totaling \$2,495,454.90".

Old Business

None

ACTION ITEMS:

Amendment of Policy No. 4130: Title 1 Parental Involvement – SECOND READING
The amendment to Policy No. 4130: Title 1 Parental Involvement was brought to the Board
for First Reading, at the February 19, 2019, special Board meeting. The reason for the
amendment is that significant changes were made for parent involvement through Title I and
this required a major policy update to match new guidelines. The proposed policy
amendment, which is attached, describes much more meaningful and detailed avenues for
parents to participate in their child's education. Our current policy is also attached for your
information.

Motion by Jesalyn Cole, seconded by Andy Howe and motion carried unanimously to approve the Second and Final Reading of Policy No. 4130: Title 1 Parental Involvement, as amended.

Out-of-State Travel: National Migrant Education

Prosser School District currently has 615 migrant students. Migrant students are served in our school district keeping in mind the strategies that were recommended by the state's committee on service delivery. These strategies are meant to be implemented to address the migrant student needs and to help raise their achievement in the areas of ELA, mathematics, early childhood education, and graduation. This information is shared with our Migrant PAC through monthly meetings. Our migrant parents are highly interested in ensuring that their students are served appropriately and have made strong efforts to build a strong relationship with the District school board.

Migrant staff and migrant parents actively participate in the annual Migrant State Conference, the Title I Parent Conference, and trainings provided by ESD123. The National Migrant Education Conference brings migrant programs from throughout the nation, thus providing another level of learning and understanding for migrant staff and migrant parents. This year's National Migrant Education Conference will be held in New Orleans May $1^{st} - 4^{th}$. As the program indicates, "Participating actively in the conference will help fulfill your program's obligation to engage in interstate coordination, as required by federal law." Although out-of-state travel is restricted, the information gathered at the National Migrant Education Conference will be an asset to parents, staff, and students.

Attendees include: Assistant Superintendent, Migrant Program Coordinator, Migrant Recruiter, Migrant Records Clerk, two parents and possibly the Superintendent. Approximate costs are \$15,386 which will be paid from the Migrant Budget (5320).

Motion by Peggy S. Douglas, seconded by Scott Coleman and motion carried unanimously to approve the out-of-state travel request to the Nation Migrant Education Conference.

Board Meeting February 26, 2019

Amendment to Policy No. 3110: Qualifications of Attendance and Placement – SECOND READING

An amendment to Policy No. 3110: Qualifications of Attendance and Placement, was presented to the Board of Directors at the February 19, 2019, special Board meeting, for approval of First Reading. The purpose of the policy amendment is to increase this rate to the actual hourly cost of the employee. While not needing Board approval, the amended procedure was also attached.

Motion by Andy Howe, seconded by Jesalyn Cole and motion carried unanimously to approve the Second and Final Reading of Policy No. 3110: Qualifications of Attendance and Placement, as amended.

<u>Prosser School District and Paterson School District Cooperative Agreement - REVISED</u>

Mr. Ellis stated that we are working with Paterson School District to create a new cooperative agreement which will benefit the high school construction project.

Motion by Andy Howe, seconded by Jesalyn Cole and motion carried unanimously to approve the Prosser School District and Paterson School District Cooperative Agreement, to include any possible language changes recommended by our legal counsel.

DISCUSSION ITEMS:

None

FUTURE MEETINGS:

- Special Board Meeting, Bid Opening, March 7, 2019, Staff Development Room, 3:30 p.m.
- Regular Board Meeting, March 12, 2019, Keene-Riverview Elementary, 7:00 p.m.
- Special Board Meeting to Discuss Board Protocols, Framework, Roles and Responsibilities, Date and Time TBD
- Special Board Meeting to Discuss 2019 Summer School, Date and Time TBD

ADJOURNMENT:

Motion by Peggy S. Douglas, seconded by Andy Howe and motion carried unanimously to adjourn the regular Board meeting at 8:01p.m., followed by a 5-minute recess.

EXECUTIVE SESSION:

President Hunt called the executive session to order at 8:06 p.m. It was expected to last 60 minutes.

The purpose of the executive session was to receive and evaluate complaints or charges brought against a public officer or employee. RCW 42.30.110 (1) (f).

The executive session adjourned at 9:06 p.m	1.
Clerk to the Board	Board President
Secretary to the Clerk of the Board	

Prosser School District No. 116 Contracts and Personal Service Agreements Consent March 26, 2019

CONTRACTS/AGREEMENTS:

1. Paul Stierle-Buck and Elizabeth Service Agreement:

Buck and Elizabeth are singers/songwriters that will provide a creative writing project to 1st grade students at Keene-Riverview Elementary. The project includes 4 songwriting workshops, 4 recordings, school assembly for all students, an evening performance at Housel Middle School, and 25 CDs distributed among all first grade teachers. This project took place March 19-21, 2019, with a total cost of \$1,700, which will be funded through ASB Budget.

2. Columbia Virtual Academy Assessment Agreement:

Prosser School District has agreed to provide online students from Columbia Virtual Academy access to state assessments here at Prosser School District. The purpose of this Agreement is to provide an opportunity for the Online/Nonresident District access to Smarter Balance Assessment Consortium (SBAC) and any other state assessments provided by law to its nonresident students. Under this agreement, Prosser will provide assessment testing to the Online/Nonresident District's eligible nonresident students.

3. Ernesto Lara Jr. DJ Services:

Ernesto Lara will provide DJ services for the Prosser High School's Prom Dance on April 20, 2019. The cost for this service is \$700.00, and will be funded by the graduating class of 2020 ASB account.

RECOMMENDATION:

It is recommended that the Board of Directors approve the above Contracts/Agreements.

BOARD PACKET

TO: Board of Directors

SUBJECT: Volunteer Coaches

AGENDA: Consent

DATE: March 26, 2019

PREPARED BY: Matt Ellis, Superintendent

VOLUNTEERS

Rebecca M. Wildman has completed paperwork to be a volunteer track coach with the Prosser High School.

Lino A. Rivera has completed paperwork to be a volunteer baseball coach with the Prosser High School.

The following vouchers, as audited and certified by the Auditing Officer as required by RCW 42.24.080, and those expense reimbursement claims certified as required by RCW 42.24.090, are approved for payment. Those payments have been recorded on this listing which has been made available to the board.

As of March 26, 2019, the board, by a approves payments, totaling \$255,106.90. The payments are further identified in this document.

Total by Payment Type for Cash Account, GF WARRANTS PAYABLE: Warrant Numbers 196659 through 196774, totaling \$255,106.90

Secretary	Board Member	
Board Member	Board Member	
Board Member	Board Member	
Check Nbr Vendor Name	Check Date	Check Amount
196667 ASEBA 196668 AT & T MOBILITY 196669 AUTOZONE INC 196670 BAKERIES, FRANZ FAMILY 196671 BALLARD, GARY 196672 BENDER, ANN C 196673 BENTON REA 196674 BEST WESTERN CHIEFTAIN INN 196675 BLEYHL FARM SERVICE 196676 BONNEY, CAITLIN M 196677 BROWN'S TIRE CO 196678 BRYSON SALES & SERVICE 196679 BUILDERS HARDWARE 196680 C.A.B. SAFETY TRAINING 196681 CAREERSTAFF UNLIMITED 196682 CENTURY LINK 196683 CERVANTES, JULISSA 196684 CHRISTENSEN, INC 196685 CI INFORMATION MANAGEMENT 196686 CINTAS CORPORATION 196687 CLASS 5 196688 COLUMBIA BASIN COLLEGE 196690 CUMMINS INC	03/29/2019 03/29/2019	20.36 21.70 327.43 283.95 900.20 1,143.00 5,789.38 678.07 133.00 673.25 61.87 643.91 1,029.60 263.96 3,250.00 745.14 34,094.11 69.67 1,005.92 2,446.81 557.17 850.00 5,569.50 6.26 318.08 1,947.95 175.76 55.33 2,750.01 1,195.02 741.74 3,168.78
196691 DE MALDONADO, LEONOR B		73.35

Check Nbr	Vendor Name	Check Date	Check Amount
196692	DELL DOMINO'S PIZZA PROSSER EKON-O-PAC ESD #123 EVANS, ANTOINETTE N FLORES, DEANNA KAY FOLLETT SCHOOL SOLUTIONS, INC FOOD DEPOT FOOD SERVICES OF AMERICA FSI FABRICATION INC GRAINGER GRANDVIEW LUMBER GREEN, LAURA BETH HACHTEL, CONNIE F Vendor Continued Check COOK'S ACE HARDWARE HOBART SERVICES HOUGHTON MIFFLIN HARCOURT INTE HYATT, JULIE A IBS INCORPORATED IRRIGATION SPECIALISTS INC JOHNSTONE SUPPLY CO JOSTENS K C D A KATHRYN KARSCHNEY LEADER SERVICES LINK, CENTURY LINK, CENTURY LINK, CENTURY LOCKSHOP M & M BOLT CO INC MANSFIELD ALARM MARTIN, TAMMY J. MENKE JACKSON LAW FIRM MEZA, MARY MID-AMERICAN RESEARCH CHEMICAL MISSOULA CHILDREN'S THEATRE	03/29/2019	53.21 31 49
196693	EKON-O-PAC	03/29/2019	1,462.20
196695	ESD #123	03/29/2019	78,805.13
196696	EVANS, ANTOINETTE N	03/29/2019	30.33
196697	FLORES, DEANNA KAY	03/29/2019	210.70
196698	FOLLETT SCHOOL SOLUTIONS, INC	03/29/2019	835.79
196699	FOOD DEPOT	03/29/2019	174.80
196700	FOOD SERVICES OF AMERICA	03/29/2019	21,430.66
196701	FSI FABRICATION INC	03/29/2019	292.02 653 77
196702	CDANDUTEM TIMBED	03/29/2019	62.56
196703	CREEN LAURA RETH	03/29/2019	36.00
196705	HACHTEL. CONNIE F	03/29/2019	185.00
196706	Vendor Continued Check	03/29/2019	0.00
196707	COOK'S ACE HARDWARE	03/29/2019	1,341.21
196708	HOBART SERVICES	03/29/2019	258.47
196709	HOUGHTON MIFFLIN HARCOURT INTE	03/29/2019	1,962.02
196710	HYATT, JULIE A	03/29/2019	50.73
196711	IBS INCORPORATED	03/29/2019	364.67
196712	IRRIGATION SPECIALISTS INC	03/29/2019	1 200 65
196/13	JOHNSTONE SUPPLY CO	03/29/2019	31 39
196715	N C D Y	03/29/2019	602.13
196716	KATHRYN KARSCHNEY	03/29/2019	5,200.00
196717	LEADER SERVICES	03/29/2019	4.20
196718	LINK, CENTURY	03/29/2019	1,391.53
196719	LINK, CENTURY	03/29/2019	33.02
196720	LOCKSHOP	03/29/2019	5.00
196721	M & M BOLT CO INC	03/29/2019	50.19
196722	MANSFIELD ALARM	03/29/2019	1,354.//
196/23	MARTIN, TAMMY J.	03/29/2019	2.483.80
196724	MENKE JACKSON LAW FIRM	03/29/2019	9.60
196725	MEZA, MARI Mid-American research chemical	03/29/2019	1,180.18
196727	MISSOULA CHILDREN'S THEATRE	03/29/2019	2,700.00
196728	MONOPRICE, INC	03/29/2019	15.18
196729	MOORE, KRISTINE	03/29/2019	185.00
196730	MORROW, DARLENE M.	03/29/2019	163.16
196731	NATIONAL ASSOC OF AGRICULTURAL	03/29/2019	15.00
196732		03/29/2019	54.28 717.29
196733	2,02,02,00	03/29/2019 03/29/2019	104.46
196/34	ORIENTAL TRADING COOSPI - CHILD NUTRITION SERVICE		5,382.27
196733	5 PACIFIC OFFICE AUTOMATION	03/29/2019	22.45
19673	PACIFIC OFFICE AUTOMATION	03/29/2019	108.60
196738	PEARSON CLINICAL ASSESSMENT	03/29/2019	190.32
196739	PINNACLE INVESTIGATION CORP	03/29/2019	41.50
196740) PLANET TURF	03/29/2019	2,350.10
196741	PLATT ELECTRIC SUPPLY	03/29/2019	73.93

Check Nbr	Vendor Name	Check Date	Check Amount
196742	PROSSER NAPA	03/29/2019	1,161.92
196743	RATNWATER INC	03/29/2019	45.32
196744	RDO EQUIPMENT CO	03/29/2019	908.65
196745	RED COMET	03/29/2019	6,475.00
196746	CONRAD RUSSELL EXCAVATION LLC	03/29/2019	141.18
196747	SCHETKY NW SALES INC	03/29/2019	278.00
196748	SCHOOL SPECIALTY	03/29/2019	151.71
196749	SIX ROBBLEES INC	03/29/2019	1,319.31
196750	SMITH DEAN DONALD	03/29/2019	247.00
196751	STATE OF WASHINGTON DEPT OF LI	03/29/2019	39.00
196752	SUPPLYWORKS	03/29/2019	8,563.95
196753	TCSOB	03/29/2019	3,711.60
196754	TCWOA	03/29/2019	2,408.74
196755	TERRY'S DATRY	03/29/2019	6,743.55
196756	THE PRINT GUYS	03/29/2019	170.98
196757	THE SUPPLY COMPANY LLC	03/29/2019	121.00
196758	TINSLEY. KARLENE	03/29/2019	294.48
196759	TREASURY MANAGEMENT SERVICES	03/29/2019	1,958.81
196760	UST LAMINATE	03/29/2019	417.61
196761	VALLEY PUBLISHING CO	03/29/2019	82.86
196762	VALLEY THEATER COMPANY	03/29/2019	1,075.00
196763	VALLEY WATER SERVICES	03/29/2019	375.00
196764	VAN BELLE EXCAVATING, LLC	03/29/2019	895.95
196765	VERAX CHEMICAL COMPANY	03/29/2019	146.07
196766	VINE TECH EOUIPMENT LLC	03/29/2019	52.70
196767	WAL-MART COMMUNITY	03/29/2019	625.87
196768	WALDMAN'S PRODUCE	03/29/2019	4,534.85
196769	WASHINGTON FCCLA	03/29/2019	630.00
196770	WEAVER EXTERMINATING	03/29/2019	954.58
196771	WESTERN STATES EQUIP CO	03/29/2019	521.70
196772	WHITE, CORTNEY J	03/29/2019	16.78
196773	WILLIAM V MACGILL & CO	03/29/2019	174.00
196774	PROSSER NAPA RAINWATER INC RDO EQUIPMENT CO RED COMET CONRAD RUSSELL EXCAVATION LLC SCHETKY NW SALES INC SCHOOL SPECIALTY SIX ROBBLEES INC SMITH, DEAN DONALD STATE OF WASHINGTON DEPT OF LI SUPPLYWORKS TCSOB TCWOA TERRY'S DAIRY THE PRINT GUYS THE SUPPLY COMPANY LLC TINSLEY, KARLENE TREASURY MANAGEMENT SERVICES USI LAMINATE VALLEY PUBLISHING CO VALLEY THEATER COMPANY VALLEY WATER SERVICES VAN BELLE EXCAVATING, LLC VERAX CHEMICAL COMPANY VINE TECH EQUIPMENT LLC WAL-MART COMMUNITY WALDMAN'S PRODUCE WASHINGTON FCCLA WEAVER EXTERMINATING WESTERN STATES EQUIP CO WHITE, CORTNEY J WILLIAM V MACGILL & CO YAKIMA BINDERY	03/29/2019	711.36

Check(s) For a Total of

116 - Computer

255,106.90

Check Nbr Vendor Name	Check Date Invoice Number Invoice Desc	PO Number	Invoice Amount	Check Amount
196659 A-L COMPRESSED GASES	03/29/2019 1883304	0	20.36	20.36
10 E 530 9700 64 5000 074 0000 0000	O General Fund/Expenditures/District-Wide Supp	ort	20.36	
	03/29/2019 FEB 2019	0	21.70	21.70
10 E 530 9800 44 8010 075 0000 0000	O General Fund/Expenditures/Food Service		21.70	
		0	180.73	327.43
196661 AIREFCO INC	03/29/2019 4131807	•	180.73	327.43
10 E 530 9700 64 5000 074 0000 0000	O General Fund/Expenditures/District-Wide Supp	,016	2007.0	
	4136516	0	57.38	
10 E 530 9700 64 5000 074 0000 0000	O General Fund/Expenditures/District-Wide Supp	ort	57.38	
	4138926	0	89.32	
10 E 530 9700 64 5000 074 0000 0000	O General Fund/Expenditures/District-Wide Supp	port	89.32	
		0	EC 70	283.95
196662 ALSCO AMERICAN LINEN	03/29/2019 LSP02145708	0	56.79 56.79	263.93
10 E 530 9900 53 7270 073 0000 0000	O General Fund/Expenditures/Pupil Transportation	LON	30.73	
	LSP02148228	0	56.79	
10 E 530 9900 53 7270 073 0000 0000		ion	56.79	
10 2 330 3300 33 .2.0 0.0 1111 1111				
	LSP02150746	0	56.79	
10 E 530 9900 53 7270 073 0000 0000	O General Fund/Expenditures/Pupil Transportat:	ion	56.79	
			F.C. 7.0	
	LSP02153225	0	56.79 56.79	
10 E 530 9900 53 7270 073 0000 0000	O General Fund/Expenditures/Pupil Transportat.	LON	30.75	
	LSP02155694	0	56.79	
10 E 530 9900 53 7270 073 0000 0000		ion	56.79	
10 1 530 3300 00 12:0 0:1 1:11				
196663 AMAZON.COM	03/29/2019 44634876978 Teacher supplies	6301800057	32.04	900.20
	- Julaine			
	Groeneveld		-2.76	
10 L 601 0000 00 0000 000 0000 0000			34.80	
10 E 530 2100 21 5000 240 0000 0000	General Fund/Expenditures/Spec Ed - State		3	
	446858946336 Office supplies	2401800076	108.54	
10 E 530 0100 27 5000 240 0000 0000	O General Fund/Expenditures/Basic Education		117.87	
10 L 601 0000 00 0000 000 0000 0000			-9.33	
	449864376739 Office supplies	2401800076		
10 E 530 0100 27 5000 240 0000 0000			34.63 -2.74	
10 L 601 0000 00 0000 000 0000 0000	General Fund/Accounts Payable		-2.17	
	459673489393 Teacher supplies	6301800057	35.76	
	- Julaine			
	Groeneveld			
10 L 601 0000 00 0000 000 0000 0000			-3.08	
10 E 530 2100 21 5000 240 0000 0000) O General Fund/Expenditures/Spec Ed - State		38.84	

Check Nbr Vendor Name	Check Date Invoice Number	Invoice Desc PO Numbe	r Invoice Amount Check Amount
	465886483788	2018-19 Library 130180004 Supplies	4 113.91
10 E 530 0100 22 5060 130 0000 0000	0 General Fund/Expenditures	/Basic Education	123.71
10 L 601 0000 00 0000 000 0000 0000	General Fund/Accounts Pay		-9.80
10 1 001 0000 00 0000 000 0000 0000	,		
	474788977536	DICE- MATH NIGHT 600180007	3 27.33
		FOR PAC MEETING	
10 E 530 5320 27 5000 060 0000 0000	O General Fund/Expenditures	:/Migrant Ed	29.68
10 L 601 0000 00 0000 000 0000 0000	General Fund/Accounts Pay		-2,35
20 2 002 000 00 000			
	633633736583	Office supplies 240180007	6 43.44
10 E 530 0100 27 5000 240 0000 0000	O General Fund/Expenditures	s/Basic Education	47.18
10 L 601 0000 00 0000 000 0000 0000	General Fund/Accounts Pay		-3.74
	636585394557	Raspberry Pi for 760180014	4 81.44
		HMS VOC (R. Wood)	
10 L 601 0000 00 0000 000 0000 0000	General Fund/Accounts Pay	yable	-7.00
10 E 530 3467 27 5000 240 0000 0000	O General Fund/Expenditures	s/Technology Education HMS	88.44
	667555388646	2018-19 Library 13018000	34.70
		Supplies	
10 E 530 0100 22 5060 130 0000 0000	O General Fund/Expenditures	s/Basic Education	37.68
10 L 601 0000 00 0000 000 0000 0000	General Fund/Accounts Pag	yable	-2.98
	686856747655	Occupational 63018000	66.14
		Therapy Supplies	
10 E 530 2100 27 5000 063 0000 0000	O General Fund/Expenditure	s/Spec Ed - State	71.83
10 L 601 0000 00 0000 000 0000 0000	General Fund/Accounts Page	yable	-5.69
	686936585985	2018-19 Library 13018000	210.44
		Supplies	
10 E 530 0100 22 5060 130 0000 0000			228.54
10 L 601 0000 00 0000 000 0000 0000	General Fund/Accounts Pa	yable	-18.10
	956857357394	2018-19 Library 13018000	41.26
		Supplies	44.01
10 E 530 0100 22 5060 130 0000 0000			44.81
10 L 601 0000 00 0000 000 0000 0000	General Fund/Accounts Pa	yable	-3.55
			74 33.93
	973554886669	CART- STORAGE FOR 60018000	74 33.73
		TRANSLATOR	
		HEADSETS	36.85
10 E 530 6500 27 5000 060 0000 0000	_		-2.92
10 L 601 0000 00 0000 000 0000 0000	General Fund/Accounts Pa	ууарте	-2.72
	004445040000	2018-19 Library 13018000	44 39.38
	984445949833		27.00
	0.000	Supplies	42.77
10 E 530 0100 22 5060 130 0000 0000			-3.39
10 L 601 0000 00 0000 000 0000 0000	General Fund/Accounts Pa	ilante	

Check Nbr Vendor Name	Check Date Invoice Nu	mber Invoice Desc	PO Number Invoic	e Amount (Check Amount
	1174839180		0	13.02	
10 E 530 9900 53 5000 073 0000 0000	O General Fund/Ex	penditures/Pupil Transportati	on	13.02	
			•	150 05	643.91
196670 BAKERIES, FRANZ FAMILY	03/29/2019 2901140420		0	173.95 173.95	643.91
10 E 530 9800 42 5420 075 0000 0000	O General Fund/Ex	penditures/Food Service		1/3.93	
	2901140560	13	0	14.36	
10 E 530 9800 42 5420 075 0000 0000		penditures/Food Service		14.36	
10 E 330 3000 42 3420 073 0000 0000	0 00110242 1 21141				
	2901140660	0.4	0	173.95	
10 E 530 9800 42 5420 075 0000 0000	O General Fund/Ex	penditures/Food Service		173.95	
	2901140700		0	281.65	
10 E 530 9800 42 5420 075 0000 0000	O General Fund/Ex	penditures/Food Service		281.65	
			0	238.50	1,029.60
196671 BALLARD, GARY	03/29/2019 2019-3	xpenditures/Food Service	O	238.50	1,023.00
10 E 530 9800 42 5440 075 0000 0000	U General Fund/E:	kpenditules/rood Selvice		230,00	
	2019-4		0	236.70	
10 E 530 9800 42 5440 075 0000 0000	O General Fund/E	kpenditures/Food Service		236.70	
	2019-5		0	554.40	
10 E 530 9800 42 5440 075 0000 0000	0 General Fund/E	xpenditures/Food Service		554.40	
					263,96
196672 BENDER, ANN C	03/29/2019 DEC, JAN,		0	263.96 263.96	263.96
10 E 530 9700 13 7000 072 0000 0000	O General Fund/E	xpenditures/District-Wide Supp	port	203.90	
	03/29/2019 108588		0	150.00	3,250.00
196673 BENTON REA 10 E 530 9700 72 5000 076 0000 0000		xpenditures/District-Wide Sup	port	50.00	
10 E 530 9700 72 5030 076 0000 0000		xpenditures/District-Wide Sup		100.00	
10 1 330 7/00 /2 0000 0/10 0000 1/10					
	108606		0	3,100.00	
10 E 530 9700 72 7540 076 0000 0000	O General Fund/E	xpenditures/District-Wide Sup	port	3,100.00	
					745 34
196674 BEST WESTERN CHIEFTAIN INN	03/29/2019 9661	Hotel for State	4561800024	372.57	745.14
		FCCLA Conference		372.57	
10 E 530 3165 27 8030 450 0000 0000	O General Fund/E	xpenditures/Home/Family		312.31	
	9667	Hotel for State	4561800024	372.57	
		FCCLA Conference			
10 E 530 3165 27 8030 450 0000 0000	0 General Fund/E	xpenditures/Home/Family		372.57	
196675 BLEYHL FARM SERVICE	03/29/2019 648020/4		0	739.67	34,094.11
10 E 530 9700 64 5000 074 0000 0000	O General Fund/E	xpenditures/District-Wide Sup	port	739.67	
		0010	õ	9,394.42	
	DECEMBER	2018 Expenditures/Traffic Safety	U	90.06	
10 E 530 7100 27 5900 450 0000 0000		expenditures/Traffic Safety Expenditures/District-Wide Sup	port	30.83	
10 E 530 9700 12 5900 071 0000 0000		expenditures/District-Wide Sup		170.73	
10 E 530 9700 61 5900 074 0000 0000 10 E 530 9700 62 5900 074 0000 0000		expenditures/District-Wide Sup		155.17	
10 6 230 3100 02 3300 014 0000 0000		-			

Check Nbr Vendor Name	Check Date Invoice Number Invoice Desc PO N	Jumber Invoice Amount	Check Amount
10 E 530 9700 64 5900 074 0000 0000	O General Fund/Expenditures/District-Wide Support	179.29	
10 E 530 9700 75 5900 073 0000 0000		403.20	
10 E 530 9800 44 5900 075 0000 0000		118.30	
10 E 530 9900 51 5900 073 0000 0000		153.51	
10 E 530 9900 52 5900 073 0000 0000		8,061.68	
10 E 530 5320 27 5900 060 0000 0000		31.65	
10 E 330 3320 27 3900 000 0000 0000	ochozaz zana, znjemaz z z z z z z z z z z z z z z z z z z		
	february 2019	0 9,049.21	
10 E 530 7100 27 5900 450 0000 0000		76.89	
10 E 530 9700 12 5900 071 0000 0000		11.82	
10 E 530 9700 61 5900 074 0000 0000	(2)	221.19	
10 E 530 9700 62 5900 074 0000 0000	451	401.29	
10 E 530 9700 64 5900 074 0000 0000		626.23	
10 E 530 9700 75 5900 073 0000 0000		310.19	
10 E 530 9800 44 5900 075 0000 0000		123.53	
10 E 530 9900 51 5900 073 0000 0000		243.66	
10 E 530 9900 52 5900 073 0000 0000		7,034.41	
	JANUARY 2019	0 14,910.81	
10 E 530 3160 27 5900 450 0000 0000	O General Fund/Expenditures/Agriculture	44.48	
10 E 530 7100 27 5900 450 0000 0000	O General Fund/Expenditures/Traffic Safety	179.59	
10 E 530 9700 12 5900 071 0000 0000	O General Fund/Expenditures/District-Wide Support	65.96	
10 E 530 9700 61 5900 074 0000 0000	O General Fund/Expenditures/District-Wide Support	126.08	
10 E 530 9700 62 5900 074 0000 0000	O General Fund/Expenditures/District-Wide Support	429.39	
10 E 530 9700 64 5900 074 0000 0000	O General Fund/Expenditures/District-Wide Support	242.43	
10 E 530 9700 75 5900 073 0000 0000	O General Fund/Expenditures/District-Wide Support	412.72	
10 E 530 9800 44 5900 075 0000 0000	O General Fund/Expenditures/Food Service	208.39	
10 E 530 9900 51 5900 073 0000 0000	O General Fund/Expenditures/Pupil Transportation	116.48	
10 E 530 9900 52 5900 073 0000 0000	O General Fund/Expenditures/Pupil Transportation	13,085.29	
196676 BONNEY, CAITLIN M	03/29/2019 SUPPLIES 3/4/2019	0 69.67	69.67
10 E 530 5250 27 5000 120 0000 0000	General Fund/Expenditures/Titile IV Student Spt &	Enric 69.67	
196677 BROWN'S TIRE CO	03/29/2019 743000161904.00	0 1,005.92	1,005.92
10 E 530 9700 75 5950 073 0000 0000	0 General Fund/Expenditures/District-Wide Support	1,005.92	
196678 BRYSON SALES & SERVICE	03/29/2019 788	0 1,408.81	2,446.81
10 E 530 9900 53 5000 073 0000 0000	0 General Fund/Expenditures/Pupil Transportation	1,408.81	
	832	0 218.99	
10 E 530 9900 53 5000 073 0000 000	0 0 General Fund/Expenditures/Pupil Transportation	218.99	
		8	
	8 4 4	0 88.40	
10 E 530 9900 53 5000 073 0000 000	O O General Fund/Expenditures/Pupil Transportation	88,40	
		100 00	
	850	0 109.33	
10 E 530 9900 53 5000 073 0000 000	O O General Fund/Expenditures/Pupil Transportation	109.33	
		0 222 05	
	888	0 333.85 333.85	
10 E 530 9900 53 5000 073 0000 000	0 0 General Fund/Expenditures/Pupil Transportation	333.83	

					Oliver by Navarach
Check Nbr Vendor Name	Check Date Invoice Number	Invoice Desc	PO Number	Invoice Amount	Check Amount
	894		0	21.18	
10 E 530 9900 53 5000 073 0000 0000	O General Fund/Expend	ditures/Pupil Transportation		21.18	
10 2 000 9,00 05 0000 0.0 0101 1011					
	895		0	266.25	
10 E 530 9900 53 5000 073 0000 0000	O General Fund/Expend	ditures/Pupil Transportation		266.25	
196679 BUILDERS HARDWARE	03/29/2019 \$3690428.001		0	557.17	557.17
10 E 530 9700 64 5000 074 0000 0000	O General Fund/Expend	ditures/District-Wide Suppor	t	557.17	
				252.00	050 00
196680 C.A.B. SAFETY TRAINING	03/29/2019 1059		0	850.00	850.00
10 E 530 0100 28 7000 450 0000 0000	O General Fund/Expen	ditures/Basic Education		850.00	
			0	3,081.00	5,569.50
196681 CAREERSTAFF UNLIMITED	03/29/2019 35651-467983	dituur /Cross Ed Ctots	U	3,081.00	3,303.30
10 E 530 2100 26 7000 063 0000 0000	O General Fund/Expen	ditures/Spec Ed - State		3,001.00	
	35651-468633		0	2,488.50	
10 7 500 0100 06 7000 063 0000 0000		ditures/Spec Ed - State		2,488.50	
10 E 530 2100 26 7000 063 0000 0000	O General Land, Bapen	areares, spee in season			
196682 CENTURY LINK	03/29/2019 1463785240		0	6,26	6.26
10 E 530 9700 65 7810 063 0000 0000		ditures/District-Wide Suppor	t	0.44	
10 E 530 9700 65 7810 072 0000 0000		ditures/District-Wide Suppor		0.19	
10 E 530 9700 65 7810 073 0000 0000		ditures/District-Wide Suppor		0.01	
10 E 530 9700 65 7810 120 0000 0000		ditures/District-Wide Suppor		0.14	
10 E 530 9700 65 7810 130 0000 0000		ditures/District-Wide Suppor	:t	0.54	
10 E 530 9700 65 7810 240 0000 0000		ditures/District-Wide Suppor	:t	0.05	
10 E 530 9700 65 7810 450 0000 0000	0 General Fund/Exper	ditures/District-Wide Suppor	:t	4.89	
					318.08
196683 CERVANTES, JULISSA	03/29/2019 WASWUG 2019		0		318.00
10 E 530 0100 23 8030 110 0000 0000	O General Fund/Exper	ditures/Basic Education		100.00	
			0	218.08	
	waswug travel		0	218.08	
10 E 530 0100 23 8030 110 0000 0000	0 General Fund/Exper	nditures/Basic Education		210100	
ACCCCA CURTOTTONIC TUG	03/29/2019 1744083		0	1,947.95	1,947.95
196684 CHRISTENSEN, INC 10 E 530 9900 53 5950 073 0000 0000		nditures/Pupil Transportation	n	1,947.95	
10 E 530 9900 53 5950 073 0000 0000	oenerar rana, mpo				
196685 CI INFORMATION MANAGEMENT	03/29/2019 0078371	Yearly Shred Service	7201800010	21.84	175.76
10 E 530 9700 13 7000 072 0000 0000	0 General Fund/Expe	nditures/District-Wide Suppo	rt	21.84	
10 1 330 3700 13 7000 071 0000 1111	-				
	0078372	Open PO for Shred	4501800022	65.52	
		Company- Not to			
		exceed \$1000			
10 E 530 0100 27 5000 450 0000 0000	0 0 General Fund/Expe	nditures/Basic Education		65.52	
	0078373		6301800002	21.84	
		Shred services at			
		Special Service			
		Office		21.84	
10 E 530 2100 21 5000 063 0000 000	0 0 General Fund/Expe	nditures/Spec Ed - State		21.09	

Check Nbr Vendor Name	Check	Date Invoice Number	Invoice Desc	PO Number	Invoice Amount	Check Amount
		0078374	Annual P.O.	6001800021	21.84	
10 E 530 0100 21 7000 060 0000 0000	0	General Fund/Expenditures	/Basic Education		8.84	
10 E 530 5320 24 7000 060 0000 0000		General Fund/Expenditures			8.84	
10 E 530 9730 72 7000 076 0000 0000		General Fund/Expenditure:		Office	4.16	
10 2 330 9,00 , 2 ,000 311 1111						
		0078375	Shredding services	2401800016	21.84	
10 E 530 0100 27 7000 240 0000 0000	0	General Fund/Expenditure	s/Basic Education		21.84	
		0078377	Shredding for 2018-19	1301800011	21.84	
10 E 530 0100 27 7000 130 0000 0000	0	General Fund/Expenditure	s/Basic Education		21.84	
		0078378	Shredding for 2018-19	1301800011	1.04	
10 E 530 0100 27 7000 130 0000 0000	0	General Fund/Expenditure	s/Basic Education		1.04	
196686 CINTAS CORPORATION	03/29	9/2019 5013161628		0	55.33	55.33
10 E 530 9800 44 5000 120 0000 0000	0	General Fund/Expenditure	s/Food Service		55.33	
196687 CLASS 5		3/2019 129323	Class 5 Phone	7601800145	509.06	2,750.01
			support for District			
	_			ort	509.06	
10 E 530 9700 72 7000 076 0000 0000	0	General Fund/Expenditure	S/Distilct-wide supp	7011	332131	
		129324	Class 5 Phone	7601800145	305.44	
			support for District			
10 E 530 9700 72 7000 076 0000 0000	0 0	General Fund/Expenditure		port	305.44	
		129424		70	1,935.51	
	2.0	General Fund/Expenditure	s/District-Wide Sup		1,935.51	
10 E 530 9700 65 7810 072 0000 000	5 0	General Lana, ampoind		•		
196688 COLUMBIA BASIN COLLEGE	03/2	9/2019 TECH PREP	Dual Credit	4561800025	1,195.02	1,195.02
			Consortium Fee		597.51	
10 E 530 3160 27 7000 450 0000 000		General Fund/Expenditure			597.51	
10 E 530 3161 27 7000 450 0000 000	0 0	General Fund/Expenditure	es/Business		597.51	
				(741.74	741.74
196689 COMM/TECH		9/2019 09-3634	on/Bosic Education		247.30	
10 E 530 0100 25 5000 110 0000 000		General Fund/Expenditure General Fund/Expenditure			247.22	
10 E 530 0100 25 5000 120 0000 000		General Fund/Expenditure General Fund/Expenditure			247.22	
10 E 530 0100 25 5000 130 0000 000	U U	General Fund/Expenditur	55/Dasic Education			
44440	02/2	9/2019 13-4024		(341.35	3,168.78
196690 CUMMINS INC		General Fund/Expenditur	es/Pupil Transportat		341.35	
10 E 530 9900 53 5000 073 0000 000	0	General rand, Expendicut				
		13-4381		(2,591.32	
10 E 530 9900 53 7000 073 0000 000	0 0	General Fund/Expenditur	es/Pupil Transportat	ion	2,591.32	
10 8 330 3390 33 1000 0.0 5000 000			25		0 236.11	
		13-4424				

Check Nbr Vendor Name	Check Date Invoice Number	Invoice Desc PO Number	Invoice Amount	Check Amount
10 E 530 9900 53 5000 073 0000 0000	O General Fund/Expenditure:	s/Pupil Transportation	236.11	
196691 DE MALDONADO, LEONOR B	03/29/2019 SUPPLIES	0	25.90	73.35
10 E 530 5320 24 5000 060 0000 0000		s/Migrant Ed	25.90	
			.= .=	
	SUPPLIES LUNCH	0	47.45 47.45	
10 E 530 6500 31 5000 060 0000 0000) O General Fund/Expenditure:	s/State Trans Bilingual	47.43	
196692 DELL	03/29/2019 10303596796	Dell Interactive 7601800142 Pen for HMS (S. Duncanson)	53.21	53.21
10 E 530 0100 27 5000 240 0000 0000	0 General Fund/Expenditure		53.21	
196693 DOMINO'S PIZZA PROSSER	03/29/2019 133734	3017		31.49
10 E 530 9700 12 8030 071 0000 0000	0 0 General Fund/Expenditure	s/District-Wide Support	22.81	
	133856	1830	8.68	
10 E 530 2100 21 5000 240 0000 0000		s/Spec Ed - State	8.68	
196694 EKON-O-PAC	03/29/2019 92255	(-,	1,462.20
10 E ₂ 530 9800 44 5000 075 0000 0000	0 0 General Fund/Expenditure	s/Food Service	1,462.20	
196695 ESD #123	03/29/2019 0000028077	X	8,033.19	78,805.13
10 E 530 2200 26 7000 063 0000 0000		s/Spec Ed Infants & Toddlers	8,033.19	
	0000028355		1,513.13	
10 E 530 0178 27 7000 450 0000 0000	0 0 General Fund/Expenditure	es/Drop-Out Re-Engagement	1,513.13	
	0000028361	Data Driven 6001800070 Dialogue Seminar- HMS Staff	4,500.00	
10 E 530 5102 31 7000 240 0000 0000	0 0 General Fund/Expenditure	es/Title I -Staff Dev	4,500.00	
	0000028361+	Data Driven 600180007 Dialogue Seminar- PHS Staff	3,750.00	
10 E 530 5505 31 7000 450 0000 0000	0 0 General Fund/Expenditure	es/LAP High Poverty	3,750.00	
	0000028373	Registrations- 600180007 Title I Conference February 22, 2019	2,625.00	
10 E 530 5101 27 7000 060 0000 000	00 0 General Fund/Expenditure	-	1,312.50	
10 E 530 5320 27 7000 060 0000 000			1,312.50	
			0 040 05	
	0000028387	es/Spec Ed Infants & Toddlers	0 8,048.95 8,048.95	
10 E 530 2200 26 7000 063 0000 000	UU U General Fund/Expenditure	estabec pa intants a loadiels	3,010.30	
	0000028403		0 41,582.90	
10 E 530 2100 26 7000 063 0000 000	00 0 General Fund/Expenditure	es/Spec Ed - State	41,582.90	

Check Nbr Vendor Name	Check	Date Invoice Number	Invoice Desc	PO Number	Invoice Amount	Check Amount
		0000028419		0	8,751.96	
10 E 530 2200 26 7000 063 0000 0000	0		s/Spec Ed Infants &	Toddlers	8,751.96	
10 11 330 2200 24 7000 003 0000 0000			•			
196696 EVANS, ANTOINETTE N	03/29	/2019 supplies		0	30.33	30.33
10 E 530 5250 27 5000 120 0000 0000			s/Titile IV Student	Spt & Enric	30.33	
196697 FLORES, DEANNA KAY				0		210.70
10 E 530 0100 31 8030 060 0000 0000	0	General Fund/Expenditure	s/Basic Education		210.70	
					104 75	835.79
196698 FOLLETT SCHOOL SOLUTIONS, INC	03/29	/2019 408284	2018-19 Library	1301800039	184.75	835.79
			Book Order		184.75	
10 E 530 0100 22 5060 130 0000 0000	0	General Fund/Expenditure	S/Basic Education		104.73	
		408284a	2018-19 Library	1301800039	365.39	
		4002044	Book Order			
10 E 530 0100 22 5060 130 0000 0000	0	General Fund/Expenditure			365.39	
10 11 130 0100 22 3000 100 0000 0000						
		46-00094-000	2018-19 Library Book Order	1301800043	285.65	
10 E 530 0100 22 5060 130 0000 0000	0	General Fund/Expenditure	s/Basic Education		285.65	
10 2 330 0100 22 3000 100 0000 0000		•				
196699 FOOD DEPOT	03/29	9/2019 178618		1681	77.77	174.80
10 E 530 3160 27 5000 450 0000 0000			es/Agriculture		77.77	
		193600		1683		
10 E 530 3160 27 5000 450 0000 0000	0	General Fund/Expenditure	es/Agriculture		81.13	
				3.600	15.90	
		193667	/ 2 i 1 2	1682	15.90	
10 E 530 3160 27 5000 450 0000 0000	0	General Fund/Expenditure	es/Agriculture		13.70	
196700 FOOD SERVICES OF AMERICA	03/2	0/2019 3101350		(-89.25	21,430.66
10 E 530 9800 42 5440 075 0000 0000			es/Food Service		-89,25	
10 5 330 3000 42 3440 073 0000 0000	, ,					
		3103538		(1,618.24	
10 E 530 9800 42 5430 075 0000 0000	0	General Fund/Expenditure	es/Food Service		1,618.24	
		3103539		(262.09	
10 E 530 9800 44 5000 075 0000 0000	0 0	General Fund/Expenditur	es/Food Service		262.09	
				-) 432.27	
	_	3103540	(Band Camping	,	432.27 432.27	
10 E 530 9800 42 5430 075 0000 0000	0	General Fund/Expenditur	es/rood Selvice		432127	
		3103541		(412.62	
10 E 530 9800 44 5000 075 0000 000	0 0	General Fund/Expenditur	es/Food Service		412.62	
TO E 220 9000 44 2000 012 0000 000						
		3116615			1,004.78	
10 E 530 9800 42 5430 075 0000 000	0 0	General Fund/Expenditur	es/Food Service		1,004.78	
		3116616			804.17	
10 E 530 9800 42 5430 075 0000 000	0 0	General Fund/Expenditur	es/Food Service		804.17	

Check Nbr Vendor Name	Check Date Invoic	e Number	Invoice Desc	PO Number	Invoice Amount	Check Amount
	311661	7		0	373.91	
10 E 530 9800 44 5000 075 0000 0000		d/Expenditures/	Food Service		373.91	
	311661	8		0	1,083.96	
10 E 530 9800 42 5440 075 0000 0000	0 General Fun	d/Expenditures/	Food Service		1,083.96	
	311661			0	73.19	
10 E 530 9800 42 5440 075 0000 0000	O General Fun	d/Expenditures/	Food Service		73.19	
	311662	0		0	216.63	
10 E 530 9800 42 5430 075 0000 0000		d/Expenditures,	Food Service		216.63	
10 2 330 3000 42 3430 073 0000 0000		-, <u>.</u>				
	311662	1		0	79.08	
10 E 530 9800 44 5000 075 0000 0000	O General Fur	nd/Expenditures	Food Service		79.08	
				0	1 256 20	
	312210	00 nd/Expenditures	Food Sorvice	0	1,256.20 1,256.20	
10 E 530 9800 42 5440 075 0000 0000	O General Fur	id/Expenditures	FOOD SELVICE		1,230.20	
	312210)1		0	184.47	
10 E 530 9800 42 5430 075 0000 0000	O General Fur	nd/Expenditures	Food Service		184.47	
	312963			0		
10 E 530 9800 44 5000 075 0000 0000	O General Fur	nd/Expenditures	/Food Service		372.37	
	31296	3.7		0	3,078.80	
10 E 530 9800 42 5440 075 0000 0000		nd/Expenditures	/Food Service		3,078.80	
10 2 330 3000 12 0110 111		-				
	31296			0	·	
10 E 530 9800 42 5430 075 0000 0000	O General Fu	nd/Expenditures	/Food Service		1,625.27	
	31296	3.0		0	1,298.26	
10 E 530 9800 42 5430 075 0000 0000		nd/Expenditures	/Food Service		1,298.26	
TO E 330 3600 42 3430 0.9 0000 0000	0					
	31296	41		0	394.30	
10 E 530 9800 42 5430 075 0000 0000	0 General Fu	nd/Expenditures	/Food Service		394.30	
		4.0		0	182.63	
	31296	43 nd/Expenditures	/Food Service	O	182.63	
10 E 530 9800 42 5430 075 0000 0000	General ru	nd/Expendicules	71000 0011100			
	31296	44		C	492.66	
10 E 530 9800 42 5430 075 0000 0000	0 General Fu	nd/Expenditures	/Food Service		492.66	
	31354		/Food Committee	C	317.64 317.64	
10 E 530 9800 42 5440 075 0000 0000) U General Fu	nd/Expenditures	/rood Service		317.04	
	31354	39		(1,139.30	
10 E 530 9800 42 5440 075 0000 0000		nd/Expenditures	:/Food Service		1,139.30	
	31431		-	(•	
10 E 530 9800 42 5430 075 0000 0000) 0 General Fu	nd/Expenditures	:/Food Service		1,470.59	

Check Nbr Vendor Name	Check	Date Invoice Number	Invoice Desc	PO Number	Invoice Amount	Check Amount
		3143110		0	748.36	
10 E 530 9800 42 5430 075 0000 0000	0	General Fund/Expenditu	res/Food Service		748.36	
		3143111	· · · · · · · · · · · · · · · · · · ·	0		
10 E 530 9800 42 5440 075 0000 0000	0	General Fund/Expenditu	res/Food Service		1,021.78	
		3143112		0	351.98	
10 E 530 9800 44 5000 075 0000 0000	0	General Fund/Expenditu	res/Food Service		351.98	
	0	3143113	unas /Food Commiss	0	37.60 37.60	
10 E 530 9800 42 5430 075 0000 0000	0	General Fund/Expenditu	ires/food Service		37.00	
		3149286		0	1,130.50	
10 E 530 9800 42 5440 075 0000 0000	0	General Fund/Expenditu	res/Food Service		1,130.50	
	0	3149287	(Food Commiss	0	56.26 56.26	
10 E 530 9800 42 5430 075 0000 0000	0	General Fund/Expenditu	ires/rood Service		36.20	
196701 FSI FABRICATION INC	03/29	/2019 166037	166037	0	236.87	292.02
10 E 530 9900 53 5000 073 0000 0000	0	General Fund/Expenditu	res/Pupil Transportation	n	236.87	
					40.07	
	^	166060	ures/Pupil Transportatio	.0	40.07	
10 E 530 9900 53 5000 073 0000 0000	U	General Fund/Expendit	ures/rupii itanspoitatio	711	10.0.	
		166075		0	15.08	
10 E 530 9900 53 5000 073 0000 0000	0	General Fund/Expendit	ures/Pupil Transportatio	on	15.08	
				0	653.77	653.77
196702 GRAINGER		9/2019 9080020341	ures/District-Wide Suppo	-	653.77	033.77
10 E 530 9700 64 5000 074 0000 0000	U	General Fund/Expendic	area, practice wise publi	,,,,,,,,,,,,,,,,,,,,,,,,,,,,,,,,,,,,,,,		
196703 GRANDVIEW LUMBER	03/29	9/2019 187769		0	62.56	62.56
10 E 530 9700 64 5000 074 0000 0000	0	General Fund/Expendit	ures/District-Wide Suppo	ort	62.56	
				C	36.00	36.00
196704 GREEN, LAURA BETH 10 E 530 9700 14 5000 072 0000 0000		9/2019 CARDS General Fund/Expendit	ures/District-Wide Suppo		36.00	30.00
10 E 530 9700 14 5000 072 0000 0000	, 0	General I dia, Expende				
196705 HACHTEL, CONNIE F	03/2	9/2019 LYNNWOOD		.0	185.00	185.00
10 E 530 5210 31 8030 060 0000 0000	0	General Fund/Expendit	ures/Title II TQ - Part	A	185.00	
	02/2	0./2010				0.00
196706 Vendor Continued Void 196707 COOK'S ACE HARDWARE		9/2019 9/2019 A479677		(3.68	
10 E 530 9700 63 5000 074 0000 0000			ures/District-Wide Supp	ort	3.68	
H		a479731				
10 E 530 9700 64 5000 074 0000 000	0 0	General Fund/Expendit	ures/District-Wide Supp	ort	26.78	
		A479882		(23.85	
10 E 530 9700 63 5000 074 0000 000	0 0		ures/District-Wide Supp	ort	23.85	
		A480812		(42.34	

Check Nbr Vendor Name	Check Date Invoice Number Invoice Desc	PO Number Invoice Amount Check Amount
10 E 530 9700 64 5000 074 0000 0000	O General Fund/Expenditures/District-Wide S	Support 42.34
	A481113	0 9.33
10 E 530 9700 64 5000 074 0000 0000		Support 9.33
	A481204	0 22.53
10 E 530 9900 53 5000 073 0000 0000	O General Fund/Expenditures/Pupil Transport	cation 22.53
	A481285	0 15.19 Support 15.19
10 E 530 9700 64 5000 074 0000 0000	O General Fund/Expenditures/District-Wide S	Support 15.19
	A481386	0 1.74
10 E 530 9900 53 5000 073 0000 0000	O General Fund/Expenditures/Pupil Transport	tation 1.74
	A481935	0 71.19
10 E 530 9900 53 5000 073 0000 0000	O General Fund/Expenditures/Pupil Transport	tation 71.19
	A481971	0 51.01
10 E 530 9900 53 5000 073 0000 0000	O General Fund/Expenditures/Pupil Transport	tation 51.01
	A482031	0 1.14
10 E 530 9900 53 5000 073 0000 0000	O General Fund/Expenditures/Pupil Transport	tation 1.14
	A482206	0 22.35
10 E 530 9700 64 5000 074 0000 0000		Support 22.35
	A482557	0 5.42
10 E 530 9700 64 5000 074 0000 0000	0 General Fund/Expenditures/District-Wide :	Support 5.42
	A482558	0 33.36
10 E 530 9700 64 5000 074 0000 0000		(A.S.)
10 1 330 7,00 0, 3000 0,1 0000 000		
	A482690	0 17.35
10 E 530 9700 64 5000 074 0000 0000	O General Fund/Expenditures/District-Wide	Support 17.35
	A482835	0 16.28
10 E 530 9700 64 5000 074 0000 0000		
	•	
	A482840	0 48.86
10 E 530 9700 64 5000 074 0000 0000	O General Fund/Expenditures/District-Wide	Support 48.86
	A483462 Open PO for CT	E 4561800002 54.28
	Supplies	
10 E 530 3160 27 5000 450 0000 0000		54.28
10 E 530 3161 27 5000 450 0000 0000		0.00
10 E 530 3165 27 5000 450 0000 0000		0.00
10 E 530 3167 27 5000 450 0000 0000	O General Fund/Expenditures/Technology Edu	cation 0.00
	A483502	0 1.50
10 E 530 9700 64 5000 074 0000 0000		Support 1.50

	9			
Check Nbr Vendor Name Ch	heck Date Invoice Number Invoice Desc P	0 Number	Invoice Amount	Check Amount
	A483515	0	40.05	
10 E 530 9700 64 5000 074 0000 0000 0	General Fund/Expenditures/District-Wide Support		40.05	
	A483624	0	10.85	
10 E 530 9900 53 5000 073 0000 0000 0	General Fund/Expenditures/Pupil Transportation		10.85	
	- 100.000	0	19.54	
	A483630 General Fund/Expenditures/Pupil Transportation	0	19.54	
10 E 530 9900 53 5000 073 0000 0000 0	General Fundy Expendicules/ Paper 124ms por out 2011			
	A483912 Open PO for CTE 45	61800002	52.28	
	Supplies			
10 E 530 3160 27 5000 450 0000 0000 0	General Fund/Expenditures/Agriculture		52.28	
10 E 530 3161 27 5000 450 0000 0000 0	General Fund/Expenditures/Business		0.00	
10 E 530 3165 27 5000 450 0000 0000 0	General Fund/Expenditures/Home/Family		0.00	
10 E 530 3167 27 5000 450 0000 0000 0	General Fund/Expenditures/Technology Education		0.00	
	A483937	0	4.34	
10 E 530 9700 64 5000 074 0000 0000 0	General Fund/Expenditures/District-Wide Support	t	4.34	
20 2 200 2,00 01 200				
	A483973	0		
10 E 530 9700 64 5000 074 0000 0000 0	General Fund/Expenditures/District-Wide Suppor	t	6.71	
	- 400005	0	4.89	
	A483996 General Fund/Expenditures/District-Wide Suppor		4.89	
10 E 530 9700 64 5000 074 0000 0000 0	General Fund, Expenditures, District mide suppor			
	A483999	0	8.24	
10 E 530 9700 64 5000 074 0000 0000 0	General Fund/Expenditures/District-Wide Suppor	t	8.24	
	A484106	0	78.13 78.13	
10 E 530 9900 53 5000 073 0000 0000 0	General Fund/Expenditures/Pupil Transportation		/8.13	
	A484110	0	14.11	
10 E 530 9900 53 5000 073 0000 0000 0			14.11	
10 E 330 3700 33 3000 0.0 3000 1111 1				
	A484839 Open PO for CTE 4	561800002	14.93	
	Supplies		14.00	
10 E 530 3160 27 5000 450 0000 0000 0			14.93	
10 E 530 3161 27 5000 450 0000 0000 0			0.00	
10 E 530 3165 27 5000 450 0000 0000 0			0.00	
10 E 530 3167 27 5000 450 0000 0000 0	General Fund, Expenditures, recimory, Education			
	в363383	C	11.59	
10 E 530 9900 53 5000 073 0000 0000 0	General Fund/Expenditures/Pupil Transportation	n	11.59	
	B363621) 141.15 141.15	
10 E 530 9900 53 5000 073 0000 0000 0	General Fund/Expenditures/Pupil Transportation	1	141.13	
	В363636	(14.94	
10 E 530 9900 53 5000 073 0000 0000 0		n	14.94	
10 1 230 3300 23 3000 0.3 0000 0				

Check Nbr Vendor Name	Check Date Invoice Number Invoice Desc PC	Number	Invoice Amount	Check Amount
10 H 500 0000 50 5000 070 0000 0000	B363655	0	5.64 5.64	
10 E 530 9900 53 5000 073 0000 0000	O General Fund/Expenditures/Pupil Transportation		5.64	
	B363990	0	-17.10	
10 E 530 9900 53 5000 073 0000 0000	O General Fund/Expenditures/Pupil Transportation		-17.10	
	B364114	0	18.74	
10 E 530 9900 53 5000 073 0000 0000			18.74	
10 5 520 0000 52 5000 072 0000 0000	B364435 General Fund/Expenditures/Pupil Transportation	0	6.51 6.51	
10 E 530 9900 53 5000 073 0000 0000	General rund/Expenditures/rupil Itansportation		0.51	
	B364893	0	16.28	
10 E 530 9700 62 5000 074 0000 0000	O General Fund/Expenditures/District-Wide Support		16.28	
	B364972	0	10.85	
10 E 530 9900 53 5000 073 0000 0000			10.85	
10 E 530 9700 64 5000 074 0000 0000	B365047 O General Fund/Expenditures/District-Wide Support	0	7.59 7.59	
10 E 230 9/00 64 2000 0/4 0000 0000	General Fund, Expenditures, District wide Support		7.33	
	B365129	0	28.63	
10 E 530 9800 44 5000 075 0000 0000	O General Fund/Expenditures/Food Service		28.63	
	B365480	0	8.68	
10 E 530 9700 62 5000 074 0000 0000	O General Fund/Expenditures/District-Wide Support		8.68	
	-265555		21.68	
10 E 530 9700 62 5000 074 0000 0000	B365555 O General Fund/Expenditures/District-Wide Support	0	21.68	
10 1 330 3700 02 3000 077 0000 0000				
	B365597	0	26.59	
10 E 530 9700 64 5000 074 0000 0000	O General Fund/Expenditures/District-Wide Support		26.59	
	B365621	0	14.30	
10 E 530 9700 64 5000 074 0000 0000	O General Fund/Expenditures/District-Wide Support		14.30	
	B365668	0	152.03	
10 E 530 9700 64 5000 074 0000 0000			152.03	
	B365670	0	13.01 13.01	
10 E 530 9700 64 5000 074 0000 0000	O General Fund/Expenditures/District-Wide Support		13.01	
	B365863	0	33.64	
10 E 530 9700 62 5000 074 0000 0000	O General Fund/Expenditures/District-Wide Support		33.64	
	B366354 Open PO for CTE 45	61800002	30.26	
	Supplies			
10 E 530 3160 27 5000 450 0000 0000			30.26	
10 E 530 3161 27 5000 450 0000 0000			0.00	
10 E 530 3165 27 5000 450 0000 0000	o general rand, puberwiredtes, nome, ramity		0.00	

10 E 530 9700 62 5000 074 0000 0000 0

General Fund/Expenditures/District-Wide Support

3218520-01

1,205.46

624.95

0

Check Nbr Vendor Name	Check Date Invoice Number	Invoice Desc PO Number	Invoice Amount	Check Amount
10 E 530 9700 62 5000 074 0000 0000	O General Fund/Expenditures	s/District-Wide Support	624.95	
196713 JOHNSTONE SUPPLY CO	03/29/2019 20393879-00	0	185.71	1,200.65
10 E 530 9700 64 5000 074 0000 0000	O General Fund/Expenditures	s/District-Wide Support	185.71	
	20393884-00	0	134.89	
10 E 530 9700 64 5000 074 0000 0000	O General Fund/Expenditures	s/District-Wide Support	134.89	
	20394002-00	0	880.05	
10 E 530 9700 64 5000 074 0000 0000	O General Fund/Expenditures	s/District-Wide Support	880.05	
196714 JOSTENS	03/29/2019 22675778	Diploma Order not 4501800051 to exceed \$1500-AS	31.39	31.39
10 E 530 0100 23 5000 450 0000 0000	O General Fund/Expenditures	s/Basic Education	31.39	
196715 K C D A	03/29/2019 300358591	Color Paper for 1301800035 Office	337.06	602.13
10 E 530 0100 23 5000 130 0000 0000	O General Fund/Expenditure:	s/Basic Education	337.06	
	300359410	Color Paper for 1301800035	49.93	
10 E 530 0100 23 5000 130 0000 0000	O General Fund/Expenditure	s/Basic Education	49.93	
	300367378	Projection Screen 1301800040	99.37	
10 E 530 0100 27 5000 130 0000 0000			99.37	
	300374889	School Supplies 1101800048	115.77	
10 E 530 0100 27 5000 110 0000 0000	0 General Fund/Expenditure	s/Basic Education	115.77	
196716 KATHRYN KARSCHNEY	03/29/2019 MARCH 2019	0	5,200.00	5,200.00
10 E 530 0187 31 7000 060 0000 0000		s/Text Adoption	5,200.00	
196717 LEADER SERVICES	03/29/2019 WA10803	C	4.20	4.20
10 E 530 2100 27 7000 063 0000 0000	0 General Fund/Expenditure	s/Spec Ed - State	4.20	
106710 IINU CENTURV	03/29/2019 313804811 3/11/201	9	112.34	1,391.53
196718 LINK, CENTURY 10 E 530 9700 65 7810 110 0000 0000			112.34	
	month	C	1,279.19	
10 E 530 9700 65 7810 075 0000 0000		s/District-Wide Support	58.66	
10 E 530 9700 65 7810 073 0000 000			55.87	
10 E 530 9700 65 7810 130 0000 000		s/District-Wide Support	63.27	
10 E 530 9700 65 7810 450 0000 000		s/District-Wide Support	60.25	
10 E 530 9700 65 7810 073 0000 000	0 0 General Fund/Expenditure		65.83	
10 E 530 9700 65 7810 240 0000 000			0.00	
10 E 530 9700 65 7810 240 0000 000			58.66	
10 E 530 9700 65 7810 074 0000 000			0.00	
10 E 530 9700 65 7810 072 0000 000			180.75 117.32	
10 E 530 9700 65 7810 120 0000 000	0 0 General Fund/Expenditure	syntation-wide ambbout	111.32	

Check Nbr Vendor Name	Check	Date Invoice Number	Invoice Desc	PO	Number	Invoice Amount	Check Amount
10 E 530 9700 65 7810 076 0000 0000	0	General Fund/Expenditures,	/District-Wide	Support		30.13	
10 E 530 9700 65 7810 060 0000 0000	0	General Fund/Expenditures	/District-Wide	Support		30.12	
10 E 530 9700 65 7810 450 0000 0000	0	General Fund/Expenditures	/District-Wide	Support		249.64	
10 E 530 9700 65 7810 130 0000 0000	0	General Fund/Expenditures	/District-Wide	Support		58.66	
10 E 530 9700 65 7810 100 0000 0000	0	General Fund/Expenditures	/District-Wide	Support		131.12	
10 E 530 9700 65 7810 063 0000 0000	0	General Fund/Expenditures	/District-Wide	Support		60.25	
10 E 530 9700 65 7810 120 0000 0000	0	General Fund/Expenditures	/District-Wide	Support		0.00	
10 E 530 9700 65 7810 240 0000 0000		General Fund/Expenditures	/District-Wide	Support		58.66	
10 E 530 9700 65 7810 110 0000 0000		General Fund/Expenditures	/District-Wide	Support		0.00	
196719 LINK, CENTURY	03/29	/2019 320497728 3/2/19			0	33.02	33.02
10 E 530 9700 65 7810 072 0000 0000	0	General Fund/Expenditures	/District-Wide	Support		33.02	
196720 LOCKSHOP	03/29	/2019 2/21/2019			0	5.00	5.00
10 E 530 9700 64 5000 074 0000 0000	0	General Fund/Expenditures	/District-Wide	Support		5.00	
196721 M & M BOLT CO INC	03/29	/2019 338662			0	50.19	50.19
10 E 530 9900 53 5000 073 0000 0000		General Fund/Expenditures	/Pupil Transpor	rtation		50.19	
							4 054 77
196722 MANSFIELD ALARM	03/29	/2019 894696			0	1,354.77	1,354.77
10 E 530 9700 64 7910 240 0000 0000	0	General Fund/Expenditures	/District-Wide	Support		1,354.77	
196723 MARTIN, TAMMY J.	03/29	/2019 FOOD CARD 2019			0	10.00	10.00
10 E 530 9800 44 7000 075 0000 0000	0	General Fund/Expenditures	/Food Service			10.00	
ACCEPT MENUEL TRANSPORT AND BARN	02/20	9/2019 405 2/28/2019			0	2,483.80	2,483.80
196724 MENKE JACKSON LAW FIRM 10 E 530 9700 12 7030 071 0000 0000		General Fund/Expenditures	/District-Wide	Support		2,483.80	_,
10 E 330 3700 12 7030 071 0000 0000		Canala Fana, arp	,				
196725 MEZA, MARY	03/29	9/2019 LUNCH REFUND			0	9.60	9.60
10 R 960 9800 22 2298 240 0000 0000	0	General Fund/Revenues/Foo	d Services			9.60	
196726 MID-AMERICAN RESEARCH CHEMICA	L 03/29	9/2019 0657369-IN			0	416.92	1,180.18
10 E 530 9700 63 5000 074 0000 0000	0	General Fund/Expenditures	:/District-Wide	Support		416.92	
		0658265-IN			0	609.51	
10 7 520 0700 62 5000 074 0000 0000		General Fund/Expenditures	:/District-Wide	Support		609.51	
10 E 530 9700 63 5000 074 0000 0000	0	General rund/Expendicules	JUDISCIICE WIGO	Duppore		•••	
		0658658-IN			0	153.75	
10 E 530 9700 63 5000 074 0000 0000	0	General Fund/Expenditures	s/District-Wide	Support		153.75	
196727 MISSOULA CHILDREN'S THEATRE	03/2	9/2019 23945 FINAL			0	2,700.00	2,700.00
10 E 530 0167 27 7000 110 0000 0000	,-	General Fund/Expenditures	s/Missoula Chil	drens The	atr	2,700.00	
10 E 530 0167 27 7000 110 0000 0000	, 0	ochozar rana, mpenerara					
196728 MONOPRICE, INC	03/2	9/2019 18726897	DisplayPort t	0 760	1800143	15.18	15.18
			HDMI for HMS	SPED			
			(J. Groenenve	ld)			
10 E 530 9700 72 5000 240 0000 0000	0 0	General Fund/Expenditures	s/District-Wide	Support		15.18	
106720 MOODE VETCETNE	03/2	9/2019 LYNNWOOD			0	185.00	185.00
196729 MOORE, KRISTINE		General Fund/Expenditures	s/Basic Educati	.on	3	185.00	
10 E 530 0100 31 8030 060 0000 0000		Solicial talla, hyperarcate					

Check Nbr Vendor Name	Check	Date Invoice Number	Invoice Desc	PO Number	Invoice Amount	Check Amount
oneen har vendar hane	3.100					
196730 MORROW, DARLENE M.	03/29	/2019 CANDY		0		163.16
10 E 530 9700 12 5000 071 0000 0000				ort	153.19	
10 E 530 9800 42 5430 075 0000 0000	0	General Fund/Expenditure	es/Food Service		9.97	
196731 NATIONAL ASSOC OF AGRICULTURA	L 03/29	/2019 ZURCHER 3/8/2019		0	15.00	15.00
10 E 530 3160 27 7000 450 0000 0000			es/Agriculture		15.00	
196732 NORTH, GREGORY C				0		54.28
10 E 530 9730 72 8010 076 0000 0000	0	General Fund/Expenditure	es/Tech Coordinator -	Office	54.28	
196733 NORTHWEST FARM SUPPLY	03/29	/2019 A9610		0	26.04	717.29
10 E 530 9700 64 5000 074 0000 0000			es/District-Wide Supp	ort	26.04	
		B6845		0		
10 E 530 9700 64 5000 074 0000 0000	0	General Fund/Expenditure	es/District-Wide Supp	ort	691.25	
196734 ORIENTAL TRADING CO	03/29	/2019 694549873-01	Supplies for	4501800074	104.46	104.46
			Oriental Trading			
			Co L. Ledesma			
10 E 530 0100 24 5000 450 0000 0000	0	General Fund/Expenditure	es/Basic Education		104.46	
	E 02/20	/2010 24175		0	5,382.27	5,382.27
196735 OSPI - CHILD NUTRITION SERVIC 10 E 530 9800 42 7000 075 0000 0000			es/Food Service	O	5,382.27	3,302.2
10 E 330 3800 42 7000 073 0000 0000	V	Concrat Land, Emperial care	30,1000 3011100		-,-	
196736 PACIFIC OFFICE AUTOMATION	03/29	/2019 894575		0	22.45	22.45
10 E 530 9700 13 7290 072 0000 0000	0	General Fund/Expenditure	es/District-Wide Supp	port	22.45	
	02/00	./0010 120700	Copier supplies	2401800079	108.60	108.60
196737 PACIFIC OFFICE AUTOMATION 10 E 530 0100 27 5000 240 0000 0000		//2019 120709		2401000073	108.60	100.00
10 E 330 0100 27 3000 240 0000 0000	O	General Luna, Expendence				
196738 PEARSON CLINICAL ASSESSMENT	03/29	0/2019 12007326	Testing Material	6301800056	190.32	190.32
			- WIAT 3			
10 E 530 2100 21 5000 063 0000 0000	0	General Fund/Expenditure	es/Spec Ed - State		190.32	
196739 PINNACLE INVESTIGATION CORP	03/29	9/2019 64954	2018/2019 Open PO	7201800013	41.50	41.50
190739 IIMAIGEE IMPERIONES CONT			Client Service			
			agreement			
10 E 530 9700 14 7000 072 0000 0000	0	General Fund/Expenditure	es/District-Wide Supp	port	41.50	
ACCIDIO PLANET TURE	02/20	9/2019 16095		0	2,350.10	2,350.10
196740 PLANET TURF 10 E 530 9700 62 5000 074 0000 0000		General Fund/Expenditur	es/District-Wide Supr		2,350.10	2,000
10 E 330 3700 02 3000 074 0000 0000		deliterary ratio, and and				
196741 PLATT ELECTRIC SUPPLY	03/29	9/2019 u515880		0	73.93	73.93
10 E 530 9700 64 5810 074 0000 0000	0	General Fund/Expenditur	es/District-Wide Supp	port	73.93	
	00/5	2/2010 400012		C	55.36	1,161.92
196742 PROSSER NAPA		9/2019 498013 General Fund/Expenditur	es/Punil Transportati		55.36	1,101.92
10 E 530 9900 53 5000 073 0000 0000	, 0	General rund/Expenditur	co, ruper transportati		55,50	
		498386		C	21.88	
10 E 530 9900 53 5000 073 0000 0000	0	General Fund/Expenditur	es/Pupil Transportat:	ion	21.88	

Check Nbr Vendor Name	Check Date Invo	ice Number Inv	oice Desc	PO Number Invoice	Amount Check Amount
	4986	69		0	142.14
10 E 530 9900 53 5000 073 0000 0000	O General F	und/Expenditures/Pup	il Transportation		142.14
	4986	80		0	254.98
10 E 530 9900 53 5000 073 0000 0000	O General F	und/Expenditures/Pup	il Transportation		254.98
	4987	02		0	97.74
10 E 530 9900 53 5000 073 0000 0000	0 General F	und/Expenditures/Pup	il Transportation		97.74
	4987	16		0	20.69
10 E 530 9900 53 5000 073 0000 0000	0 General F	und/Expenditures/Pup	oil Transportation		20.69
	4987	30		0	162.44
10 E 530 9900 53 5000 073 0000 0000	0 General F	und/Expenditures/Pup	oil Transportation		162.44
	4987			0	7.05
10 E 530 9900 53 5000 073 0000 0000	0 General F	und/Expenditures/Pup	oil Transportation	ı	7.05
	4991	52		0	-53.76
10 E 530 9900 53 5000 073 0000 0000	O General F	und/Expenditures/Pup	oil Transportation	1	-53.76
	4994	40		0	39.20
10 E 530 9900 53 5000 073 0000 0000	O General E	und/Expenditures/Pur	oil Transportation	1	39.20
	4994	49		0	43.66
10 E 530 9900 53 5000 073 0000 0000	O General E	Tund/Expenditures/Pup	oil Transportation	n	43.66
	4994			0	25.26
10 E 530 9900 53 5000 073 0000 0000	O General B	Fund/Expenditures/Pup	pil Transportation	1	25.26
	4996			0	13.68
10 E 530 9900 53 5000 073 0000 0000	O General i	Fund/Expenditures/Pup	pil Transportation	١	13.68
	4996	540		0	42.97
10 E 530 9900 53 5000 073 0000 0000	0 General 1	Fund/Expenditures/Pu	pil Transportation	1	42.97
	499			0	26.86
10 E 530 9900 53 5000 073 0000 0000	O General N	Fund/Expenditures/Pu	pil Transportation	n	26.86
	499			0	6.03
10 E 530 9700 62 5000 074 0000 0000	0 General	Fund/Expenditures/Di	strict-Wide Suppo:	rt	6.03
	499			0	20.79
10 E 530 9900 53 5000 073 0000 0000	0 General	Fund/Expenditures/Pu	pil Transportatio	n	20.79
	499	768		0	37.85
10 E 530 9900 53 5000 073 0000 0000	0 General	Fund/Expenditures/Pu	pil Transportation	n	37.85
	499			0	47.86
10 E 530 9900 53 5000 073 0000 0000	0 General	Fund/Expenditures/Pu	pil Transportation	n	47.86

Check Nbr Vendor Name	Check Date	Invoice Number	Invoice Desc	PO Number	Invoice Amount	Check Amount
10 E 530 3160 75 5000 450 0000 0000	0 Gene	499819 ral Fund/Expenditures/	/Agriculture	0	82.39 82.39	
10 E 530 3160 75 5000 450 0000 0000	0 Gene	499826 ral Fund/Expenditures/	/Agriculture	0	-3.76 -3.76	
		499893		0	7.05	
10 E 530 9900 53 5000 073 0000 0000	0 Gene	ral Fund/Expenditures/	Pupil Transportation	n	7.05	
	0 Cana	499937	/Punil Transportatio	0	63.56 63.56	
10 E 530 9900 53 5000 073 0000 0000	0 Gene	rai rand/Expenditures/	Tupiz IIansporcacio	,,,,		
196743 RAINWATER INC	03/29/2019	00.010	Annual Renewal	6001800024	19.42	45.32
10 E 530 0100 21 7000 060 0000 0000		eral Fund/Expenditures			6.47	
10 E 530 5320 24 5000 060 0000 0000		eral Fund/Expenditures,		055100	6.47	
10 E 530 9730 72 7000 076 0000 0000	0 Gene	eral Fund/Expenditures,	Tech Coordinator -	Office	0.40	
		085167	Monthly water cooler rental and bottled water	6301800001	25.90	
			delivery (6 bottles per			
			month) to Special			
			Services Office			
10 E 530 2100 21 5000 063 0000 0000	0 Gene	eral Fund/Expenditures	/Spec Ed - State		25.90	
100744 DDG TOUTDWENT CO	03/29/2019	2 573768		0	68.62	908.65
196744 RDO EQUIPMENT CO 10 E 530 9700 62 5000 074 0000 0000		eral Fund/Expenditures	/District-Wide Supp	ort	68.62	
		P74043		0	359.58	
10 E 530 9700 62 7000 074 0000 0000	0 Gene	eral Fund/Expenditures	/District-Wide Supp	ort	359.58	
		P74194		0	139.16	i
10 E 530 9700 62 7000 074 0000 0000	0 Gene	eral Fund/Expenditures	/District-Wide Supp	ort	139.16	5
		P74822		0		
10 E 530 9700 62 7000 074 0000 0000	0 Gene	eral Fund/Expenditures	/District-Wide Supp	ort	62.97	1
		P74823		0	278.32	2
10 E 530 9700 62 7000 074 0000 0000	0 Gen	eral Fund/Expenditures	:/District-Wide Supp	ort	278.32	2
196745 RED COMET	03/29/201	9 4259		0	200.00	6,475.00
10 E 530 0197 27 7000 450 0000 0000		eral Fund/Expenditures	Credit Retrieval		200.00)
		4260		0	350.00)
10 E 530 0197 27 7000 450 0000 0000	0 Gen	eral Fund/Expenditures	/Credit Retrieval		350.00)
		4261		0	2,250.00	
10 E 530 0197 27 7000 450 0000 0000) 0 Gen	eral Fund/Expenditures	s/Credit Retrieval		2,250.00	

Check Nbr Vendor Name	Check Date Invoice Number Invoice De	esc PO Number	Invoice Amount	Check Amount
	4262	0	3,675.00	
10 E 530 0197 27 7000 450 0000 0000			3,675.00	
20 2 020 020 27	•			
196746 CONRAD RUSSELL EXCAVATION LLC	03/29/2019 479511	0	141.18	141.18
10 E 530 9700 64 7000 074 0000 0000	O General Fund/Expenditures/District-W	Wide Support	141.18	
				270 00
196747 SCHETKY NW SALES INC	03/29/2019 2849	0	57.77 57.77	278.00
10 E 530 9900 53 5000 073 0000 0000	O General Fund/Expenditures/Pupil Tran	nsportation	57,77	
	2870	0	49.95	
10 E 530 9900 53 5000 073 0000 0000		nsportation	49.95	
	2881	0	138.33	
10 E 530 9900 53 5000 073 0000 0000	O General Fund/Expenditures/Pupil Tran	nsportation	138.33	
		•	27. 25	
	2901	0	31.95 31.95	
10 E 530 9900 53 5000 073 0000 0000	O General Fund/Expenditures/Pupil Tran	nsportation	31.93	
196748 SCHOOL SPECIALTY	03/29/2019 208122487729 Art Suppl:	ies-K, 4501800072	151.71	151.71
190740 BOROOL STEETRELL	Smith			
10 E 530 0100 27 5000 450 0000 0000	O General Fund/Expenditures/Basic Educ	cation	151.71	
196749 SIX ROBBLEES INC	03/29/2019 3-380398	0		1,319.31
10 E 530 9900 53 5000 073 0000 0000	O General Fund/Expenditures/Pupil Tra	nsportation	159.90	
	2 (705(0	0	46.88	
10 7 520 0000 52 5000 073 0000 0000	3-679560 General Fund/Expenditures/Pupil Tra	•	46.88	
10 E 530 9900 53 5000 073 0000 0000	General Fund, Expenditures, Lupit IIa	inportation.		
	3-680398-A	0	118.33	
10 E 530 9900 53 5000 073 0000 0000	O General Fund/Expenditures/Pupil Tra	nsportation	118.33	
	3-680824	0		
10 E 530 9900 53 5000 073 0000 0000	O General Fund/Expenditures/Pupil Tra	nsportation	619.91	
	2 (01202	0	136.97	
10 E 530 9900 53 5000 073 0000 0000	3-681303 O General Fund/Expenditures/Pupil Tra		136.97	
10 6 230 3300 23 2000 073 0000 0000	o delictat talla, Espainatouro, Topia ora			
	3-681395	0	34.23	
10 E 530 9900 53 5000 073 0000 0000	O General Fund/Expenditures/Pupil Tra	nsportation	34.23	
	3-681657	0		
10 E 530 9900 53 5000 073 0000 0000	O General Fund/Expenditures/Pupil Tra	insportation	99.53	
	3-681843	0	160.26	
10 E 530 9900 53 5000 073 0000 0000			160.26	
TO E 220 3300 23 2000 013 0000 0000		-		
	3-681844	0	184.23	
10 E 530 9900 53 5000 073 0000 0000	O General Fund/Expenditures/Pupil Tra	ansportation	184.23	
	3-681846	0	-34.23	

Check Nbr Vendor Name	Check Date Invoice Number Invoice Desc	PO Number Invoice Amount Check	Amount
10 E 530 9900 53 5000 073 0000 0000	O General Fund/Expenditures/Pupil Transpor	tation -34.23	
	3-681963	0 164.12	
10 E 530 9900 53 5000 073 0000 0000		**	
		107.00	
10 5 500 0000 50 5000 070 0000 0000	3-683038 O General Fund/Expenditures/Pupil Transpor	0 197.09 tation 197.09	
10 E 530 9900 53 5000 073 0000 0000	O General Fund/Expenditures/Pupil Transpor	tation 197.09	
	OVER	0 -366.19	
10 E 530 9900 53 5000 073 0000 0000	O General Fund/Expenditures/Pupil Transpor	-366.19	
	OVER1	0 -201.72	
10 E 530 9900 53 5000 073 0000 0000		tation -201.72	
196750 SMITH, DEAN DONALD	03/29/2019 NCCE 2019	0 247.00	247.00
10 E 530 9730 72 8030 076 0000 0000	O General Fund/Expenditures/Tech Coordinat	or - Office 247.00	
196751 STATE OF WASHINGTON DEPT OF L	r 03/29/2019 r.0057628950	0 13.00	39.00
10 E 530 9900 52 7000 073 0000 0000		•	
10 2 330 3300 32 7000 073 0000 0000	Golidzaz Edila, Elponazdado, Esperazdado		
	L0060086763	0 26.00	
10 E 530 9900 52 7000 073 0000 0000	O General Fund/Expenditures/Pupil Transpor	tation 26.00	
			- 522 555
196752 SUPPLYWORKS	03/29/2019 477158125		3,563.95
10 E 530 9700 63 5000 074 0000 0000	O General Fund/Expenditures/District-Wide	Support 1,703.51	
	479295271	0 1,230.51	
10 E 530 9700 63 5000 074 0000 0000	O General Fund/Expenditures/District-Wide	Support 1,230.51	
	479295289	0 2,538.79	
10 E 530 9700 63 5000 074 0000 0000	O General Fund/Expenditures/District-Wide	Support 2,538.79	
	4000573.07	0 1,677.34	
10 - 500 0700 60 5000 074 0000 0000	480367127 General Fund/Expenditures/District-Wide	· ·	
10 E 530 9700 63 5000 074 0000 0000	General Fund, Expenditures, District wide	Support 1, c	
	481084127	0 49.51	
10 E 530 9700 63 5000 074 0000 0000	O General Fund/Expenditures/District-Wide	Support 49.51	
	481281441	0 543.90	
10 E 530 9700 63 5000 074 0000 0000	O General Fund/Expenditures/District-Wide	Support 543.90	
	481522795	0 820.39	
10 E 530 9700 63 5000 074 0000 0000		Support 820.39	
	-		
196753 TCSOB	03/29/2019 26 18/19		3,711.60
10 E 530 0100 28 7000 450 0000 0000	0 0 General Fund/Expenditures/Basic Education	3,711.60	
106754 moves	03/30/3010 2019-143	0 2,408.74	2,408.74
196754 TCWOA 10 E 530 0100 28 7000 450 0000 0000	03/29/2019 2018-14A 0 General Fund/Expenditures/Basic Education	(##49/8129905)Q	_, 1001/1
TO E 334 OTOO 50 1000 430 0000 0000	, o ocnorar ranaramponaroaroaroaroaro addocer		

186735 TERRY'S DATRY 03/29/2019 3399064 0 284.29 6,743.35 10 2 310 9800 42 5410 075 0000 0000 0 General Fund/Expenditures/Food Service 121.82 121.82 3315.68 0 121.82 12	Check Nbr Ve	ndor	Name				Check	Date	Inv	voice	Numbe:	r	Invoi	ice Des	c PO	Number	Invoic	e Amount	Check Amount
339188A 0 121.82 339269	106755 88						02/20	(2010	220	20062						0		204 20	6 743 55
339168A 0 121.82 121.8				075	0000	0000					/Fynen	ditures	/Food	Servic	10	U			0,740.00
10 E 530 9800 42 5410 075 0000 0000 0 General Fund/Expenditures/Food Service 700.14 339206a 0 700.14 340975A 0 0 305.20 10 E 530 9800 42 5410 075 0000 0000 0 General Fund/Expenditures/Food Service 305.20 10 E 530 9800 42 5410 075 0000 0000 0 General Fund/Expenditures/Food Service 305.20 341805 0 121.82 341805 0 284.19 10 E 530 9800 42 5410 075 0000 0000 0 General Fund/Expenditures/Food Service 121.82 341805 0 284.19 10 E 530 9800 42 5410 075 0000 0000 0 General Fund/Expenditures/Food Service 284.19 10 E 530 9800 42 5410 075 0000 0000 0 General Fund/Expenditures/Food Service 101.56 10 E 530 9800 42 5410 075 0000 0000 0 General Fund/Expenditures/Food Service 294.42 34285A 0 294.42 34285A 0 294.42 34288A 0 121.82 10 E 530 9800 42 5410 075 0000 0000 0 General Fund/Expenditures/Food Service 122.82 34288A 0 121.82 10 E 530 9800 42 5410 075 0000 0000 0 General Fund/Expenditures/Food Service 122.82 34288A 0 572.48 10 E 530 9800 42 5410 075 0000 0000 0 General Fund/Expenditures/Food Service 122.82 34393A 0 121.82 10 E 530 9800 42 5410 075 0000 0000 0 General Fund/Expenditures/Food Service 472.48 34393A 0 121.82 10 E 530 9800 42 5410 075 0000 0000 0 General Fund/Expenditures/Food Service 472.48 34393A 0 487.28 10 E 530 9800 42 5410 075 0000 0000 0 General Fund/Expenditures/Food Service 470.91 344850 0 70.91 344850 0 70.91 344850 0 70.91 344850 0 411.08 34553A 0 411.08 34553A 0 411.08 34553A 0 412.25	10 2 550	3000	42 3410	0/3	0000	0000	· ·	Geller	Lai	r unu,	LAPEIN	1101163	71000	OCTATO				201123	
339206A 10 E 530 9800 42 5410 075 0000 0000 0 General Fund/Expenditures/Food Service 700.14 349375A 0 305.20 305.20 10 E 530 9800 42 5410 075 0000 0000 0 General Fund/Expenditures/Food Service 305.20 341806 0 121.82 10 E 530 9800 42 5410 075 0000 0000 0 General Fund/Expenditures/Food Service 121.62 341805 0 284.19 10 E 530 9800 42 5410 075 0000 0000 0 General Fund/Expenditures/Food Service 121.62 341805 0 284.19 10 E 530 9800 42 5410 075 0000 0000 0 General Fund/Expenditures/Food Service 101.56 10 E 530 9800 42 5410 075 0000 0000 0 General Fund/Expenditures/Food Service 294.42 10 E 530 9800 42 5410 075 0000 0000 0 General Fund/Expenditures/Food Service 294.42 10 E 530 9800 42 5410 075 0000 0000 0 General Fund/Expenditures/Food Service 121.82 10 E 530 9800 42 5410 075 0000 0000 0 General Fund/Expenditures/Food Service 121.82 10 E 530 9800 42 5410 075 0000 0000 0 General Fund/Expenditures/Food Service 121.82 10 E 530 9800 42 5410 075 0000 0000 0 General Fund/Expenditures/Food Service 872.48 10 E 530 9800 42 5410 075 0000 0000 0 General Fund/Expenditures/Food Service 121.82 10 E 530 9800 42 5410 075 0000 0000 0 General Fund/Expenditures/Food Service 872.48 10 E 530 9800 42 5410 075 0000 0000 0 General Fund/Expenditures/Food Service 487.28 10 E 530 9800 42 5410 075 0000 0000 0 General Fund/Expenditures/Food Service 250.37 10 E 530 9800 42 5410 075 0000 0000 0 General Fund/Expenditures/Food Service 250.37 10 E 530 9800 42 5410 075 0000 0000 0 General Fund/Expenditures/Food Service 250.37 10 E 530 9800 42 5410 075 0000 0000 0 General Fund/Expenditures/Food Service 110.25 10 E 530 9800 42 5410 075 0000 0000 0 General Fund/Expenditures/Food Service 110.25 10 E 530 9800 42 5410 075 0000 0000 0 General Fund/Expenditures/Food Service 110.25 10 E 530 9800 42 5410 075 0000 0000 0 General Fund/Expenditures/Food Service 110.25 10 E 530 9800 42 5410 075 0000 0000 0 General Fund/Expenditures/Food Service 110.25 10 E 530 9800 42 5410 075 0000 0000 0 General Fund/Expenditures/Food Service 110.25									339	9168A						0		121.82	
10 E 530 9800 42 5410 075 0000 0000 0 General Fund/Expenditures/Food Service 700.14 140975A 0 305.20 34894 0 121.82 10 E 530 9800 42 5410 075 0000 0000 0 General Fund/Expenditures/Food Service 121.82 34805 0 284.19 34805 0 284.19 10 E 530 9800 42 5410 075 0000 0000 0 General Fund/Expenditures/Food Service 121.82 34805 0 284.19 10 E 530 9800 42 5410 075 0000 0000 0 General Fund/Expenditures/Food Service 284.19 34805 0 101.55 10 E 530 9800 42 5410 075 0000 0000 0 General Fund/Expenditures/Food Service 101.56 34251A 0 294.42 10 E 530 9800 42 5410 075 0000 0000 0 General Fund/Expenditures/Food Service 294.42 34288A 0 294.42 34288A 0 121.82 34288A 0 872.48 10 E 530 9800 42 5410 075 0000 0000 0 General Fund/Expenditures/Food Service 121.82 343793A 0 121.82 343794A 0 872.48 10 E 530 9800 42 5410 075 0000 0000 0 General Fund/Expenditures/Food Service 121.82 343794A 0 687.28 34389A 0 70.91 344897 0 205.37 344818 0 411.08 34394A 0 411.08 34394A 0 70.91 344818 0 411.08 3439457 0 -10.25 3438457 0 -10.25 34389A 0 -10.25 34393A 0 -10.25 34393A 0 -10.25 34393A 0 -10.25 3439459 0 -10.25 34389A 0 -10.25	10 E 530	9800	42 5410	075	0000	0000	0	Gener	ral	Fund	/Expen	ditures	/Food	Servic	e			121.82	
10 E 530 9800 42 5410 075 0000 0000 0 General Fund/Expenditures/Food Service 700.14 340975A 0 305.20 341804 0 121.82 10 E 530 9800 42 5410 075 0000 0000 0 General Fund/Expenditures/Food Service 305.20 341804 0 121.82 10 E 530 9800 42 5410 075 0000 0000 0 General Fund/Expenditures/Food Service 121.82 341805 0 284.19 10 E 530 9800 42 5410 075 0000 0000 0 General Fund/Expenditures/Food Service 784.19 341806 0 101.56 10 E 530 9800 42 5410 075 0000 0000 0 General Fund/Expenditures/Food Service 101.56 34251A 0 294.42 10 E 530 9800 42 5410 075 0000 0000 0 General Fund/Expenditures/Food Service 294.42 34288A 0 294.42 34288A 0 121.82 34288A 0 872.48 10 E 530 9800 42 5410 075 0000 0000 0 General Fund/Expenditures/Food Service 121.82 343793A 0 121.82 343794A 0 467.28 34394A 0 467.28 34394A 0 70.91 343857 0 205.37 10 E 530 9800 42 5410 075 0000 0000 0 General Fund/Expenditures/Food Service 121.82 34389A 0 70.91 343857 0 205.37 344818 0 70.91 344818 0 411.08 345857 0 205.37 344818 0 411.08 34593A 0 123.25																			
340975A 10 E 530 9800 42 5410 075 0000 0000 0 General Fund/Expenditures/Food Service 305.20 341805 341805 341805 341806 0 284.19 284.19 10 E 530 9800 42 5410 075 0000 0000 0 General Fund/Expenditures/Food Service 341805 341846 0 101.56 10 E 530 9800 42 5410 075 0000 0000 0 General Fund/Expenditures/Food Service 342851A 0 294.42 34286A 10 E 530 9800 42 5410 075 0000 0000 0 General Fund/Expenditures/Food Service 34288A 10 E 530 9800 42 5410 075 0000 0000 0 General Fund/Expenditures/Food Service 34393A 0 121.82 34393A 0 121.82 343793A 0 205.37 344886 343829A 0 70.91 344857 0 205.37 344818 10 E 530 9800 42 5410 075 0000 0000 0 General Fund/Expenditures/Food Service 341.08 345877 0 205.37 346818 10 E 530 9800 42 5410 075 0000 0000 0 General Fund/Expenditures/Food Service 411.08 345877 0 10 E 530 9800 42 5410 075 0000 0000 0 General Fund/Expenditures/Food Service 411.08 345873 0 10 E 530 9800 42 5410 075 0000 0000 0 General Fund/Expenditures/Food Service 411.08 345873 0 10 E 530 9800 42 5410 075 0000 0000 0 General Fund/Expenditures/Food Service 411.08 345873 0 10 E 530 9800 42 5410 075 0000 0000 0 General Fund/Expenditures/Food Service 34593A									339	9206A						0		700.14	
305.20 341804 10 E 530 9800 42 5410 075 0000 0000 0 General Fund/Expenditures/Food Service 305.20 341804 0 121.82 121.82 341805 0 284.19 10 E 530 9800 42 5410 075 0000 0000 0 General Fund/Expenditures/Food Service 341805 0 284.19 10 E 530 9800 42 5410 075 0000 0000 0 General Fund/Expenditures/Food Service 341806 10 E 530 9800 42 5410 075 0000 0000 0 General Fund/Expenditures/Food Service 101.56 101.56 102.530 9800 42 5410 075 0000 0000 0 General Fund/Expenditures/Food Service 34286A 10 E 530 9800 42 5410 075 0000 0000 0 General Fund/Expenditures/Food Service 34288A 10 E 530 9800 42 5410 075 0000 0000 0 General Fund/Expenditures/Food Service 343793A 10 E 530 9800 42 5410 075 0000 0000 0 General Fund/Expenditures/Food Service 343793A 10 E 530 9800 42 5410 075 0000 0000 0 General Fund/Expenditures/Food Service 343793A 10 E 530 9800 42 5410 075 0000 0000 0 General Fund/Expenditures/Food Service 343828A 10 E 530 9800 42 5410 075 0000 0000 0 General Fund/Expenditures/Food Service 343793A 10 E 530 9800 42 5410 075 0000 0000 0 General Fund/Expenditures/Food Service 343829A 10 E 530 9800 42 5410 075 0000 0000 0 General Fund/Expenditures/Food Service 344557 0 205.37 10 E 530 9800 42 5410 075 0000 0000 0 General Fund/Expenditures/Food Service 346567 10 E 530 9800 42 5410 075 0000 0000 0 General Fund/Expenditures/Food Service 411.08 345637 0 -10.25 -10.25	10 E 530	9800	42 5410	075	0000	0000	0	Gener	ral	Fund,	/Expen	ditures	/Food	Servic	e			700.14	
309.20 341804 10 E 530 9800 42 5410 075 0000 0000 0 General Fund/Expenditures/Food Service 309.20 341804 0 121.82 121.82 341805 0 284.19 10 E 530 9800 42 5410 075 0000 0000 0 General Fund/Expenditures/Food Service 341805 0 284.19 10 E 530 9800 42 5410 075 0000 0000 0 General Fund/Expenditures/Food Service 341806 10 E 530 9800 42 5410 075 0000 0000 0 General Fund/Expenditures/Food Service 101.56 101.56 102.530 9800 42 5410 075 0000 0000 0 General Fund/Expenditures/Food Service 342851A 0 294.42 2494.42 10 E 530 9800 42 5410 075 0000 0000 0 General Fund/Expenditures/Food Service 342886A 10 E 530 9800 42 5410 075 0000 0000 0 General Fund/Expenditures/Food Service 342888A 0 121.82 343793A 0 872.48 10 E 530 9800 42 5410 075 0000 0000 0 General Fund/Expenditures/Food Service 343793A 0 121.82 343794A 10 E 530 9800 42 5410 075 0000 0000 0 General Fund/Expenditures/Food Service 343829A 10 E 530 9800 42 5410 075 0000 0000 0 General Fund/Expenditures/Food Service 344557 10 E 530 9800 42 5410 075 0000 0000 0 General Fund/Expenditures/Food Service 34618 10 E 530 9800 42 5410 075 0000 0000 0 General Fund/Expenditures/Food Service 34618 10 E 530 9800 42 5410 075 0000 0000 0 General Fund/Expenditures/Food Service 34618 10 E 530 9800 42 5410 075 0000 0000 0 General Fund/Expenditures/Food Service 34618 10 E 530 9800 42 5410 075 0000 0000 0 General Fund/Expenditures/Food Service 411.08 345637 0 -10.25 10.25																			
341894 0 121.82 10 E 530 9800 42 5410 075 0000 0000 0 General Fund/Expenditures/Food Service 1221.82 341805 0 284.19 10 E 530 9800 42 5410 075 0000 0000 0 General Fund/Expenditures/Food Service 284.19 341846 0 10 E 530 9800 42 5410 075 0000 0000 0 General Fund/Expenditures/Food Service 101.56 342651A 0 294.42 10 E 530 9800 42 5410 075 0000 0000 0 General Fund/Expenditures/Food Service 294.42 342886A 0 121.82 10 E 530 9800 42 5410 075 0000 0000 0 General Fund/Expenditures/Food Service 121.82 342888A 0 872.48 10 E 530 9800 42 5410 075 0000 0000 0 General Fund/Expenditures/Food Service 572.48 343793A 0 121.82 10 E 530 9800 42 5410 075 0000 0000 0 General Fund/Expenditures/Food Service 121.82 343793A 0 121.82 10 E 530 9800 42 5410 075 0000 0000 0 General Fund/Expenditures/Food Service 487.28 10 E 530 9800 42 5410 075 0000 0000 0 General Fund/Expenditures/Food Service 294.82 10 E 530 9800 42 5410 075 0000 0000 0 General Fund/Expenditures/Food Service 487.28 10 E 530 9800 42 5410 075 0000 0000 0 General Fund/Expenditures/Food Service 70.91 343829A 0 70.91 344857 0 205.37 34638 0 411.08 10 E 530 9800 42 5410 075 0000 0000 0 General Fund/Expenditures/Food Service 411.08 134557 0 10 E 530 9800 42 5410 075 0000 0000 0 General Fund/Expenditures/Food Service 411.08 134557 0 10 E 530 9800 42 5410 075 0000 0000 0 General Fund/Expenditures/Food Service 411.08 134557 0 10 E 530 9800 42 5410 075 0000 0000 0 General Fund/Expenditures/Food Service 411.08																0			
10 E 530 9800 42 5410 075 0000 0000 0 General Fund/Expenditures/Food Service 121.82 341805 0 284.19 10 E 530 9800 42 5410 075 0000 0000 0 General Fund/Expenditures/Food Service 284.19 341846 0 101.56 10 E 530 9800 42 5410 075 0000 0000 0 General Fund/Expenditures/Food Service 101.56 10 E 530 9800 42 5410 075 0000 0000 0 General Fund/Expenditures/Food Service 294.42 34286A 0 121.82 34288A 0 872.48 10 E 530 9800 42 5410 075 0000 0000 0 General Fund/Expenditures/Food Service 121.82 34288A 0 872.48 10 E 530 9800 42 5410 075 0000 0000 0 General Fund/Expenditures/Food Service 872.48 10 E 530 9800 42 5410 075 0000 0000 0 General Fund/Expenditures/Food Service 121.82 10 E 530 9800 42 5410 075 0000 0000 0 General Fund/Expenditures/Food Service 121.82 343793A 0 121.82 10 E 530 9800 42 5410 075 0000 0000 0 General Fund/Expenditures/Food Service 487.28 343829A 0 70.91 344557 0 205.37 10 E 530 9800 42 5410 075 0000 0000 0 General Fund/Expenditures/Food Service 205.37 10 E 530 9800 42 5410 075 0000 0000 0 General Fund/Expenditures/Food Service 205.37 10 E 530 9800 42 5410 075 0000 0000 0 General Fund/Expenditures/Food Service 205.37 10 E 530 9800 42 5410 075 0000 0000 0 General Fund/Expenditures/Food Service 411.08 10 E 530 9800 42 5410 075 0000 0000 0 General Fund/Expenditures/Food Service 411.08 10 E 530 9800 42 5410 075 0000 0000 0 General Fund/Expenditures/Food Service 411.08 10 E 530 9800 42 5410 075 0000 0000 0 General Fund/Expenditures/Food Service 411.08	10 E 530	9800	42 5410	075	0000	0000	0	Gener	ral	Fund.	/Expen	ditures	/Food	Servic	e			305.20	
10 E 530 9800 42 5410 075 0000 0000 0 General Fund/Expenditures/Food Service 121.82 341805 0 284.19 10 E 530 9800 42 5410 075 0000 0000 0 General Fund/Expenditures/Food Service 284.19 341846 0 101.56 10 E 530 9800 42 5410 075 0000 0000 0 General Fund/Expenditures/Food Service 101.56 10 E 530 9800 42 5410 075 0000 0000 0 General Fund/Expenditures/Food Service 294.42 34286A 0 121.82 34288A 0 872.48 10 E 530 9800 42 5410 075 0000 0000 0 General Fund/Expenditures/Food Service 121.82 34288A 0 872.48 10 E 530 9800 42 5410 075 0000 0000 0 General Fund/Expenditures/Food Service 872.48 10 E 530 9800 42 5410 075 0000 0000 0 General Fund/Expenditures/Food Service 121.82 10 E 530 9800 42 5410 075 0000 0000 0 General Fund/Expenditures/Food Service 121.82 343793A 0 121.82 10 E 530 9800 42 5410 075 0000 0000 0 General Fund/Expenditures/Food Service 487.28 343829A 0 70.91 344557 0 205.37 10 E 530 9800 42 5410 075 0000 0000 0 General Fund/Expenditures/Food Service 205.37 10 E 530 9800 42 5410 075 0000 0000 0 General Fund/Expenditures/Food Service 205.37 10 E 530 9800 42 5410 075 0000 0000 0 General Fund/Expenditures/Food Service 205.37 10 E 530 9800 42 5410 075 0000 0000 0 General Fund/Expenditures/Food Service 411.08 10 E 530 9800 42 5410 075 0000 0000 0 General Fund/Expenditures/Food Service 411.08 10 E 530 9800 42 5410 075 0000 0000 0 General Fund/Expenditures/Food Service 411.08 10 E 530 9800 42 5410 075 0000 0000 0 General Fund/Expenditures/Food Service 411.08									241	1004						0		121 92	
341805 0 284.19 10 E 530 9800 42 5410 075 0000 0000 0 General Fund/Expenditures/Food Service 284.19 341846 0 101.56 10 E 530 9800 42 5410 075 0000 0000 0 General Fund/Expenditures/Food Service 101.56 10 E 530 9800 42 5410 075 0000 0000 0 General Fund/Expenditures/Food Service 294.42 10 E 530 9800 42 5410 075 0000 0000 0 General Fund/Expenditures/Food Service 121.82 10 E 530 9800 42 5410 075 0000 0000 0 General Fund/Expenditures/Food Service 121.82 10 E 530 9800 42 5410 075 0000 0000 0 General Fund/Expenditures/Food Service 872.48 10 E 530 9800 42 5410 075 0000 0000 0 General Fund/Expenditures/Food Service 121.82 10 E 530 9800 42 5410 075 0000 0000 0 General Fund/Expenditures/Food Service 121.82 10 E 530 9800 42 5410 075 0000 0000 0 General Fund/Expenditures/Food Service 487.28 10 E 530 9800 42 5410 075 0000 0000 0 General Fund/Expenditures/Food Service 70.91 10 E 530 9800 42 5410 075 0000 0000 0 General Fund/Expenditures/Food Service 205.37 10 E 530 9800 42 5410 075 0000 0000 0 General Fund/Expenditures/Food Service 205.37 10 E 530 9800 42 5410 075 0000 0000 0 General Fund/Expenditures/Food Service 205.37 10 E 530 9800 42 5410 075 0000 0000 0 General Fund/Expenditures/Food Service 411.08 10 E 530 9800 42 5410 075 0000 0000 0 General Fund/Expenditures/Food Service 411.08 10 E 530 9800 42 5410 075 0000 0000 0 General Fund/Expenditures/Food Service 411.08 10 E 530 9800 42 5410 075 0000 0000 0 General Fund/Expenditures/Food Service 411.08 10 E 530 9800 42 5410 075 0000 0000 0 General Fund/Expenditures/Food Service -10.25 10 E 530 9800 42 5410 075 0000 0000 0 General Fund/Expenditures/Food Service -10.25 10 E 530 9800 42 5410 075 0000 0000 0 General Fund/Expenditures/Food Service -10.25	10 5 520	0000	40 5410	075	0000	0000	0	Conor			/Evnen	ditures	/Food	Servic		0.			
341846 10 E 530 9800 42 5410 075 0000 0000 0 General Fund/Expenditures/Food Service 341846 10 E 530 9800 42 5410 075 0000 0000 0 General Fund/Expenditures/Food Service 101.56 342651A 0 294.42 10 E 530 9800 42 5410 075 0000 0000 0 General Fund/Expenditures/Food Service 234.42 342886A 0 121.82 10 E 530 9800 42 5410 075 0000 0000 0 General Fund/Expenditures/Food Service 342888A 0 872.48 10 E 530 9800 42 5410 075 0000 0000 0 General Fund/Expenditures/Food Service 343793A 0 121.82 10 E 530 9800 42 5410 075 0000 0000 0 General Fund/Expenditures/Food Service 343793A 0 121.82 10 E 530 9800 42 5410 075 0000 0000 0 General Fund/Expenditures/Food Service 343829A 0 487.28 10 E 530 9800 42 5410 075 0000 0000 0 General Fund/Expenditures/Food Service 343829A 0 70.91 10 E 530 9800 42 5410 075 0000 0000 0 General Fund/Expenditures/Food Service 344557 0 205.37 205.37 244818 0 411.08 10 E 530 9800 42 5410 075 0000 0000 0 General Fund/Expenditures/Food Service 345533A 0 123.25	10 E 330	, 3600	42 3410	075	0000	0000	0	Getter	141	Lund	/ DAPCH	41.00	,, : 004	001710				111101	
341846 10 E 530 9800 42 5410 075 0000 0000 0 General Fund/Expenditures/Food Service 101.56 342651A 0 294.42 10 E 530 9800 42 5410 075 0000 0000 0 General Fund/Expenditures/Food Service 294.42 10 E 530 9800 42 5410 075 0000 0000 0 General Fund/Expenditures/Food Service 121.82 10 E 530 9800 42 5410 075 0000 0000 0 General Fund/Expenditures/Food Service 121.82 34288A 0 872.48 10 E 530 9800 42 5410 075 0000 0000 0 General Fund/Expenditures/Food Service 872.48 10 E 530 9800 42 5410 075 0000 0000 0 General Fund/Expenditures/Food Service 121.82 343793A 0 121.82 10 E 530 9800 42 5410 075 0000 0000 0 General Fund/Expenditures/Food Service 487.28 10 E 530 9800 42 5410 075 0000 0000 0 General Fund/Expenditures/Food Service 487.28 10 E 530 9800 42 5410 075 0000 0000 0 General Fund/Expenditures/Food Service 70.91 10 E 530 9800 42 5410 075 0000 0000 0 General Fund/Expenditures/Food Service 205.37 10 E 530 9800 42 5410 075 0000 0000 0 General Fund/Expenditures/Food Service 205.37 10 E 530 9800 42 5410 075 0000 0000 0 General Fund/Expenditures/Food Service 411.08 10 E 530 9800 42 5410 075 0000 0000 0 General Fund/Expenditures/Food Service 411.08 10 E 530 9800 42 5410 075 0000 0000 0 General Fund/Expenditures/Food Service 411.08 10 E 530 9800 42 5410 075 0000 0000 0 General Fund/Expenditures/Food Service 411.08									34:	1805						0		284.19	
10 E 530 9800 42 5410 075 0000 0000 0 General Fund/Expenditures/Food Service 101.56 342651A 10 E 530 9800 42 5410 075 0000 0000 0 General Fund/Expenditures/Food Service 294.42 342886A 10 E 530 9800 42 5410 075 0000 0000 0 General Fund/Expenditures/Food Service 121.82 342888A 10 E 530 9800 42 5410 075 0000 0000 0 General Fund/Expenditures/Food Service 872.48 343793A 10 E 530 9800 42 5410 075 0000 0000 0 General Fund/Expenditures/Food Service 121.82 343794A 10 E 530 9800 42 5410 075 0000 0000 0 General Fund/Expenditures/Food Service 121.82 343794A 10 E 530 9800 42 5410 075 0000 0000 0 General Fund/Expenditures/Food Service 487.28 343829A 10 E 530 9800 42 5410 075 0000 0000 0 General Fund/Expenditures/Food Service 205.37 10 E 530 9800 42 5410 075 0000 0000 0 General Fund/Expenditures/Food Service 205.37 344818 10 E 530 9800 42 5410 075 0000 0000 0 General Fund/Expenditures/Food Service 411.08 345457 10 E 530 9800 42 5410 075 0000 0000 0 General Fund/Expenditures/Food Service 411.08 345457 10 E 530 9800 42 5410 075 0000 0000 0 General Fund/Expenditures/Food Service 411.08 345457 10 E 530 9800 42 5410 075 0000 0000 0 General Fund/Expenditures/Food Service 411.08 345593A 0 122.25	10 E 530	9800	42 5410	075	0000	0000	0	Gene	ral	Fund	/Expen	ditures	/Food	Servic	e			284.19	
10 E 530 9800 42 5410 075 0000 0000 0 General Fund/Expenditures/Food Service 101.56 342651A 10 E 530 9800 42 5410 075 0000 0000 0 General Fund/Expenditures/Food Service 294.42 342886A 10 E 530 9800 42 5410 075 0000 0000 0 General Fund/Expenditures/Food Service 121.82 342888A 10 E 530 9800 42 5410 075 0000 0000 0 General Fund/Expenditures/Food Service 872.48 10 E 530 9800 42 5410 075 0000 0000 0 General Fund/Expenditures/Food Service 121.82 343794A 10 E 530 9800 42 5410 075 0000 0000 0 General Fund/Expenditures/Food Service 121.82 343794A 10 E 530 9800 42 5410 075 0000 0000 0 General Fund/Expenditures/Food Service 487.28 343829A 10 E 530 9800 42 5410 075 0000 0000 0 General Fund/Expenditures/Food Service 205.37 10 E 530 9800 42 5410 075 0000 0000 0 General Fund/Expenditures/Food Service 205.37 344818 10 E 530 9800 42 5410 075 0000 0000 0 General Fund/Expenditures/Food Service 411.08 345457 10 E 530 9800 42 5410 075 0000 0000 0 General Fund/Expenditures/Food Service 411.08 345457 10 E 530 9800 42 5410 075 0000 0000 0 General Fund/Expenditures/Food Service 411.08 345457 10 E 530 9800 42 5410 075 0000 0000 0 General Fund/Expenditures/Food Service 411.08 345457 10 E 530 9800 42 5410 075 0000 0000 0 General Fund/Expenditures/Food Service 10.25 10 E 530 9800 42 5410 075 0000 0000 0 General Fund/Expenditures/Food Service 10.25 345593A 0 122.25																			
342651A 10 E 530 9800 42 5410 075 0000 0000 0 General Fund/Expenditures/Food Service 294.42 342886A 0 121.82 10 E 530 9800 42 5410 075 0000 0000 0 General Fund/Expenditures/Food Service 121.82 342888A 0 872.48 10 E 530 9800 42 5410 075 0000 0000 0 General Fund/Expenditures/Food Service 872.48 10 E 530 9800 42 5410 075 0000 0000 0 General Fund/Expenditures/Food Service 121.82 343793A 0 121.82 343794A 0 487.28 10 E 530 9800 42 5410 075 0000 0000 0 General Fund/Expenditures/Food Service 487.28 343829A 0 70.91 10 E 530 9800 42 5410 075 0000 0000 0 General Fund/Expenditures/Food Service 70.91 344557 0 205.37 10 E 530 9800 42 5410 075 0000 0000 0 General Fund/Expenditures/Food Service 205.37 344818 10 E 530 9800 42 5410 075 0000 0000 0 General Fund/Expenditures/Food Service 411.08 34557 0 205.37 344818 0 411.08 10 E 530 9800 42 5410 075 0000 0000 0 General Fund/Expenditures/Food Service 411.08 34557 0 205.37 344818 0 411.08 34557 0 -10.25 345593A 0 122.25									34	1846						0		101.56	
10 E 530 9800 42 5410 075 0000 0000 0 General Fund/Expenditures/Food Service 294.42 342886A 0 121.82 10 E 530 9800 42 5410 075 0000 0000 0 General Fund/Expenditures/Food Service 121.82 342888A 0 872.48 10 E 530 9800 42 5410 075 0000 0000 0 General Fund/Expenditures/Food Service 872.48 10 E 530 9800 42 5410 075 0000 0000 0 General Fund/Expenditures/Food Service 121.82 343793A 0 121.82 10 E 530 9800 42 5410 075 0000 0000 0 General Fund/Expenditures/Food Service 121.82 343794A 0 487.28 10 E 530 9800 42 5410 075 0000 0000 0 General Fund/Expenditures/Food Service 487.28 343829A 0 70.91 344557 0 70.91 344557 10 E 530 9800 42 5410 075 0000 0000 0 General Fund/Expenditures/Food Service 205.37 344818 0 411.08 10 E 530 9800 42 5410 075 0000 0000 0 General Fund/Expenditures/Food Service 411.08 345593A 0 123.25	10 E 530	9800	42 5410	075	0000	0000	0	Gene	ral	Fund	/Expen	ditures	/Food	Servic	e			101.56	
10 E 530 9800 42 5410 075 0000 0000 0 General Fund/Expenditures/Food Service 294.42 342886A 0 121.82 10 E 530 9800 42 5410 075 0000 0000 0 General Fund/Expenditures/Food Service 121.82 342888A 0 872.48 10 E 530 9800 42 5410 075 0000 0000 0 General Fund/Expenditures/Food Service 872.48 10 E 530 9800 42 5410 075 0000 0000 0 General Fund/Expenditures/Food Service 121.82 343793A 0 121.82 10 E 530 9800 42 5410 075 0000 0000 0 General Fund/Expenditures/Food Service 121.82 343794A 0 487.28 10 E 530 9800 42 5410 075 0000 0000 0 General Fund/Expenditures/Food Service 487.28 343829A 0 70.91 344557 0 70.91 344557 10 E 530 9800 42 5410 075 0000 0000 0 General Fund/Expenditures/Food Service 205.37 344818 0 411.08 10 E 530 9800 42 5410 075 0000 0000 0 General Fund/Expenditures/Food Service 411.08 345593A 0 123.25																			
342886A 0 121.82 10 E 530 9800 42 5410 075 0000 0000 0 General Fund/Expenditures/Food Service 121.82 342888A 0 872.48 10 E 530 9800 42 5410 075 0000 0000 0 General Fund/Expenditures/Food Service 872.48 10 E 530 9800 42 5410 075 0000 0000 0 General Fund/Expenditures/Food Service 121.82 10 E 530 9800 42 5410 075 0000 0000 0 General Fund/Expenditures/Food Service 121.82 343794A 0 487.28 10 E 530 9800 42 5410 075 0000 0000 0 General Fund/Expenditures/Food Service 487.28 343829A 0 70.91 344557 0 205.37 10 E 530 9800 42 5410 075 0000 0000 0 General Fund/Expenditures/Food Service 205.37 34818 0 411.08 345457 0 411.08 345457 0 -10.25 10 E 530 9800 42 5410 075 0000 0000 0 General Fund/Expenditures/Food Service 411.08 345457 0 -10.25 345457 0 -10.25 345457 0 -10.25 345457 0 -10.25 345457 0 -10.25																0			
10 E 530 9800 42 5410 075 0000 0000 0 General Fund/Expenditures/Food Service 121.82 342888A 0 872.48 10 E 530 9800 42 5410 075 0000 0000 0 General Fund/Expenditures/Food Service 872.48 343793A 0 121.82 10 E 530 9800 42 5410 075 0000 0000 0 General Fund/Expenditures/Food Service 121.82 343794A 0 487.28 10 E 530 9800 42 5410 075 0000 0000 0 General Fund/Expenditures/Food Service 487.28 10 E 530 9800 42 5410 075 0000 0000 0 General Fund/Expenditures/Food Service 70.91 10 E 530 9800 42 5410 075 0000 0000 0 General Fund/Expenditures/Food Service 205.37 10 E 530 9800 42 5410 075 0000 0000 0 General Fund/Expenditures/Food Service 205.37 344818 0 411.08 10 E 530 9800 42 5410 075 0000 0000 0 General Fund/Expenditures/Food Service 411.08 345457 0 -10.25 345593A 0 123.25	10 E 530	9800	42 5410	075	0000	0000	0	Gene	ral	Fund	/Expen	ditures	Food	Servic	ce			294.42	
10 E 530 9800 42 5410 075 0000 0000 0 General Fund/Expenditures/Food Service 121.82 342888A 0 872.48 10 E 530 9800 42 5410 075 0000 0000 0 General Fund/Expenditures/Food Service 872.48 343793A 0 121.82 10 E 530 9800 42 5410 075 0000 0000 0 General Fund/Expenditures/Food Service 121.82 343794A 0 487.28 10 E 530 9800 42 5410 075 0000 0000 0 General Fund/Expenditures/Food Service 487.28 10 E 530 9800 42 5410 075 0000 0000 0 General Fund/Expenditures/Food Service 70.91 10 E 530 9800 42 5410 075 0000 0000 0 General Fund/Expenditures/Food Service 205.37 10 E 530 9800 42 5410 075 0000 0000 0 General Fund/Expenditures/Food Service 205.37 344818 0 411.08 10 E 530 9800 42 5410 075 0000 0000 0 General Fund/Expenditures/Food Service 411.08 345457 0 -10.25 345593A 0 123.25									2.4	00063						0		121 82	
342888A 0 872.48 10 E 530 9800 42 5410 075 0000 0000 0 General Fund/Expenditures/Food Service 872.48 343793A 0 121.82 10 E 530 9800 42 5410 075 0000 0000 0 General Fund/Expenditures/Food Service 121.82 343794A 0 487.28 10 E 530 9800 42 5410 075 0000 0000 0 General Fund/Expenditures/Food Service 487.28 10 E 530 9800 42 5410 075 0000 0000 0 General Fund/Expenditures/Food Service 70.91 10 E 530 9800 42 5410 075 0000 0000 0 General Fund/Expenditures/Food Service 205.37 10 E 530 9800 42 5410 075 0000 0000 0 General Fund/Expenditures/Food Service 205.37 344818 0 411.08 10 E 530 9800 42 5410 075 0000 0000 0 General Fund/Expenditures/Food Service 411.08 34557 0 411.08 345457 0 -10.25 345593A 0 123.25	10 = 520		42 5410	075	0000	0000	0	Cana				dituras	:/Food	Servic	ne e	v			
343793A 0 121.82 10 E 530 9800 42 5410 075 0000 0000 0 General Fund/Expenditures/Food Service 872.48 343793A 0 121.82 10 E 530 9800 42 5410 075 0000 0000 0 General Fund/Expenditures/Food Service 121.82 343794A 0 487.28 10 E 530 9800 42 5410 075 0000 0000 0 General Fund/Expenditures/Food Service 487.28 343829A 0 70.91 10 E 530 9800 42 5410 075 0000 0000 0 General Fund/Expenditures/Food Service 70.91 344557 0 205.37 10 E 530 9800 42 5410 075 0000 0000 0 General Fund/Expenditures/Food Service 205.37 344818 0 411.08 10 E 530 9800 42 5410 075 0000 0000 0 General Fund/Expenditures/Food Service 411.08 345457 0 -10.25 10 E 530 9800 42 5410 075 0000 0000 0 General Fund/Expenditures/Food Service -10.25	10 E 530	J 9600	42 3410	075	0000	0000	U	Gene.	Lai	Lana	/ LAPCII	41,416	37 L 00 a	002430				202112	
343793A 0 121.82 10 E 530 9800 42 5410 075 0000 0000 0 General Fund/Expenditures/Food Service 121.82 343794A 0 487.28 10 E 530 9800 42 5410 075 0000 0000 0 General Fund/Expenditures/Food Service 487.28 343829A 0 70.91 10 E 530 9800 42 5410 075 0000 0000 0 General Fund/Expenditures/Food Service 70.91 344557 0 205.37 10 E 530 9800 42 5410 075 0000 0000 0 General Fund/Expenditures/Food Service 205.37 344818 0 411.08 10 E 530 9800 42 5410 075 0000 0000 0 General Fund/Expenditures/Food Service 411.08 345457 0 411.08 10 E 530 9800 42 5410 075 0000 0000 0 General Fund/Expenditures/Food Service 411.08 345593A 0 123.25									34:	2888A						0		872.48	
10 E 530 9800 42 5410 075 0000 0000 0 General Fund/Expenditures/Food Service 121.82 343794A 0 487.28 10 E 530 9800 42 5410 075 0000 0000 0 General Fund/Expenditures/Food Service 487.28 343829A 0 70.91 10 E 530 9800 42 5410 075 0000 0000 0 General Fund/Expenditures/Food Service 70.91 344557 0 205.37 10 E 530 9800 42 5410 075 0000 0000 0 General Fund/Expenditures/Food Service 205.37 344818 0 411.08 10 E 530 9800 42 5410 075 0000 0000 0 General Fund/Expenditures/Food Service 411.08 345457 0 -10.25 10 E 530 9800 42 5410 075 0000 0000 0 General Fund/Expenditures/Food Service -10.25	10 E 530	9800	42 5410	075	0000	0000	0	Gene:	ral	Fund	/Expen	ditures	/Food	Servic	ce			872.48	
10 E 530 9800 42 5410 075 0000 0000 0 General Fund/Expenditures/Food Service 121.82 343794A 0 487.28 10 E 530 9800 42 5410 075 0000 0000 0 General Fund/Expenditures/Food Service 487.28 343829A 0 70.91 10 E 530 9800 42 5410 075 0000 0000 0 General Fund/Expenditures/Food Service 70.91 344557 0 205.37 10 E 530 9800 42 5410 075 0000 0000 0 General Fund/Expenditures/Food Service 205.37 344818 0 411.08 10 E 530 9800 42 5410 075 0000 0000 0 General Fund/Expenditures/Food Service 411.08 345457 0 -10.25 10 E 530 9800 42 5410 075 0000 0000 0 General Fund/Expenditures/Food Service -10.25																			
343794A 0 487.28 10 E 530 9800 42 5410 075 0000 0000 0 General Fund/Expenditures/Food Service 487.28 343829A 0 70.91 10 E 530 9800 42 5410 075 0000 0000 0 General Fund/Expenditures/Food Service 70.91 344557 0 205.37 10 E 530 9800 42 5410 075 0000 0000 0 General Fund/Expenditures/Food Service 205.37 344818 0 411.08 10 E 530 9800 42 5410 075 0000 0000 0 General Fund/Expenditures/Food Service 411.08 345457 0 -10.25 10 E 530 9800 42 5410 075 0000 0000 0 General Fund/Expenditures/Food Service -10.25									34	37 93 A						0		121.82	
10 E 530 9800 42 5410 075 0000 0000 0 General Fund/Expenditures/Food Service 487.28 343829A 0 70.91 10 E 530 9800 42 5410 075 0000 0000 0 General Fund/Expenditures/Food Service 70.91 344557 0 205.37 10 E 530 9800 42 5410 075 0000 0000 0 General Fund/Expenditures/Food Service 205.37 344818 0 411.08 10 E 530 9800 42 5410 075 0000 0000 0 General Fund/Expenditures/Food Service 411.08 345457 0 -10.25 10 E 530 9800 42 5410 075 0000 0000 0 General Fund/Expenditures/Food Service -10.25 345593A 0 123.25	10 E 530	9800	42 5410	075	0000	0000	0	Gene	ral	Fund	/Expen	ditures	s/Food	Servic	ce			121.82	
10 E 530 9800 42 5410 075 0000 0000 0 General Fund/Expenditures/Food Service 487.28 343829A 0 70.91 10 E 530 9800 42 5410 075 0000 0000 0 General Fund/Expenditures/Food Service 70.91 344557 0 205.37 10 E 530 9800 42 5410 075 0000 0000 0 General Fund/Expenditures/Food Service 205.37 344818 0 411.08 10 E 530 9800 42 5410 075 0000 0000 0 General Fund/Expenditures/Food Service 411.08 345457 0 -10.25 10 E 530 9800 42 5410 075 0000 0000 0 General Fund/Expenditures/Food Service -10.25 345593A 0 123.25																			
343829A 0 70.91 10 E 530 9800 42 5410 075 0000 0000 0 General Fund/Expenditures/Food Service 70.91 344557 0 205.37 10 E 530 9800 42 5410 075 0000 0000 0 General Fund/Expenditures/Food Service 205.37 344818 0 411.08 10 E 530 9800 42 5410 075 0000 0000 0 General Fund/Expenditures/Food Service 411.08 345457 0 -10.25 10 E 530 9800 42 5410 075 0000 0000 0 General Fund/Expenditures/Food Service -10.25													<i>(</i> –)			0			
10 E 530 9800 42 5410 075 0000 0000 0 General Fund/Expenditures/Food Service 70.91 344557 0 205.37 10 E 530 9800 42 5410 075 0000 0000 0 General Fund/Expenditures/Food Service 205.37 344818 0 411.08 10 E 530 9800 42 5410 075 0000 0000 0 General Fund/Expenditures/Food Service 411.08 10 E 530 9800 42 5410 075 0000 0000 0 General Fund/Expenditures/Food Service -10.25 345457 0 -10.25 345593A 0 123.25	10 E 530	0 9800	42 5410	075	0000	0000	0	Gene	ral	Fund	/Expen	ditures	s/Food	Servic	ce			407.20	
10 E 530 9800 42 5410 075 0000 0000 0 General Fund/Expenditures/Food Service 70.91 344557 0 205.37 10 E 530 9800 42 5410 075 0000 0000 0 General Fund/Expenditures/Food Service 205.37 344818 0 411.08 10 E 530 9800 42 5410 075 0000 0000 0 General Fund/Expenditures/Food Service 411.08 10 E 530 9800 42 5410 075 0000 0000 0 General Fund/Expenditures/Food Service -10.25 345457 0 -10.25 345593A 0 123.25									34	3829A						0		70.91	
344557 0 205.37 10 E 530 9800 42 5410 075 0000 0000 0 General Fund/Expenditures/Food Service 205.37 344818 0 411.08 10 E 530 9800 42 5410 075 0000 0000 0 General Fund/Expenditures/Food Service 411.08 345457 0 -10.25 10 E 530 9800 42 5410 075 0000 0000 0 General Fund/Expenditures/Food Service -10.25 345593A 0 123.25	10 E 530	0 9800	1 42 5410	075	0000	0000	0	Gene				ditures	s/Food	Servic	ce				
10 E 530 9800 42 5410 075 0000 0000 0 General Fund/Expenditures/Food Service 205.37 344818 10 E 530 9800 42 5410 075 0000 0000 0 General Fund/Expenditures/Food Service 411.08 345457 10 E 530 9800 42 5410 075 0000 0000 0 General Fund/Expenditures/Food Service -10.25 345593A 0 123.25	10 1 33	. 5000	, 12 0110																
344818 0 411.08 10 E 530 9800 42 5410 075 0000 0000 0 General Fund/Expenditures/Food Service 411.08 345457 0 -10.25 10 E 530 9800 42 5410 075 0000 0000 0 General Fund/Expenditures/Food Service -10.25									34	4557						0		205.37	
10 E 530 9800 42 5410 075 0000 0000 0 General Fund/Expenditures/Food Service 411.08 345457 0 -10.25 10 E 530 9800 42 5410 075 0000 0000 0 General Fund/Expenditures/Food Service -10.25 345593A 0 123.25	10 E 530	0 9800	42 5410	075	0000	0000	0	Gene	ral	Fund	/Expen	ditures	s/Food	Servic	ce			205.37	
10 E 530 9800 42 5410 075 0000 0000 0 General Fund/Expenditures/Food Service 411.08 345457 0 -10.25 10 E 530 9800 42 5410 075 0000 0000 0 General Fund/Expenditures/Food Service -10.25 345593A 0 123.25																			
345457 0 -10.25 10 E 530 9800 42 5410 075 0000 0000 0 General Fund/Expenditures/Food Service -10.25 345593A 0 123.25																0			
10 E 530 9800 42 5410 075 0000 0000 0 General Fund/Expenditures/Food Service -10.25	10 E 530	0 9800	42 5410	075	0000	0000	0	Gene	ral	Fund	l/Expen	ditures	s/Food	Servio	ce			411.08	
10 E 530 9800 42 5410 075 0000 0000 0 General Fund/Expenditures/Food Service -10.25										E 4 C 3						^		_10 25	
345593A 0 123.25	10 5 50	0 000	12 5410	075	0000	0000	0	Conc			/Evna-	diture	s/Food	Servic	re .	0			
400.05	10 E 530	O 980(, 4∠ 54⊥0	0/5	0000	0000	V	Gene	:rq1	Lunc	, sapen	'ATCATE!	2, 200d	. DCTAT				10,20	
400.05									34	5593A	1					0		123.25	
	10 E 53	0 980	42 5410	075	0000	0000	0	Gene	eral	Fund	l/Exper	diture	s/Food	Servi	ce			123.25	

Check Nbr Vendor Name	Check Date Invoice Number Invoice Desc	PO Number	Invoice Amount	Check Amount
	345594A	0.	462.11	
10 E 530 9800 42 5410 075 0000 0000		*	462.11	
	345639A	0	154.30	
10 E 530 9800 42 5410 075 0000 0000	O General Fund/Expenditures/Food Service		154.30	
	346502A	0	287.64	
10 E 530 9800 42 5410 075 0000 0000			287.64	
	346717A	0	123.25	
10 E 530 9800 42 5410 075 0000 0000	O General Fund/Expenditures/Food Service		123.25	
	346718A	0	790.92	
10 E 530 9800 42 5410 075 0000 0000		·	790.92	
	347732A	0	308.13	
10 E 530 9800 42 5410 075 0000 0000	O General Fund/Expenditures/Food Service		308.13	
196756 THE PRINT GUYS	03/29/2019 123444 Behavior Sheets	1101800047	170.98	170.98
	O General Fund/Expenditures/Basic Education	220200011	170.98	
196757 THE SUPPLY COMPANY LLC	03/29/2019 429605	0	23.52	121.00
10 E 530 9900 53 5000 073 0000 0000	O General Fund/Expenditures/Pupil Transportat	ion	23.52	
	429652	0	97.48	
10 E 530 9900 53 5000 073 0000 0000		•	97.48	
20 2 000 0000 00 0000 000 0000				
196758 TINSLEY, KARLENE	03/29/2019 BOOKS 3/7/2019	0	251.42	294.48
10 E 530 0100 22 5060 450 0000 0000	O General Fund/Expenditures/Basic Education		251.42	
	BOOKS 3/8/2019	0	43.06	
10 E 530 0100 27 5000 450 0000 0000			43.06	
196759 TREASURY MANAGEMENT SERVICES		0	_,	1,958.81
10 E 530 9700 13 7480 072 0000 0000	O General Fund/Expenditures/District-Wide Sup	pport	1,958.81	
196760 USI LAMINATE	03/29/2019 0388511801010 OFFICE:LAMINATE	1201800045	417.61	417.61
	O General Fund/Expenditures/Basic Education		417.61	
196761 VALLEY PUBLISHING CO	03/29/2019 35876	0		82.86
10 E 530 9700 12 5000 071 0000 0000	O General Fund/Expenditures/District-Wide Sup	pport	10.86	
	HMS 2 year sub. Newspaper	2401800081	72.00	
10 E 530 0100 22 5050 240 0000 0000	subscription O General Fund/Expenditures/Basic Education		72.00	
10 5 550 0100 22 5050 240 0000 0000	Concess and Superior Concess and Concess a			
196762 VALLEY THEATER COMPANY	03/29/2019 MISSOULA SPRING 2019	0	1,075.00	1,075.00
10 E 530 0167 27 7000 110 0000 0000	O General Fund/Expenditures/Missoula Children	ns Theatr	1,075.00	
196763 VALLEY WATER SERVICES	03/29/2019 13534	0	187.50	375.00

Check Nbr Vendor Name	Check Date Invoi	ce Number Invoice Desc	PO Nui	umber Invoice	Amount	Check Amount
10 E 530 9700 64 7000 110 0000 0000	0 General Fu	nd/Expenditures/District-Wide	Support		187.50	
	13628			0	187.50	
10 E 530 9700 64 7000 110 0000 0000		nd/Expenditures/District-Wide	Support		187.50	
10 1 330 3700 04 7000 110 0000 0000	o deneral ro	, <u>-</u>				
196764 VAN BELLE EXCAVATING, LLC	03/29/2019 1854			0	895.95	895.95
10 E 530 9700 64 7000 074 0000 0000	0 General Fu	nd/Expenditures/District-Wide	Support		895.95	
196765 VERAX CHEMICAL COMPANY	03/29/2019 93574			0	146.07	146.07
10 E 530 9700 64 7000 110 0000 0000	O General Fu	nd/Expenditures/District-Wide	Support		146.07	
196766 VINE TECH EQUIPMENT LLC	03/29/2019 88006			0	17.42	52.70
10 E 530 9900 53 5000 073 0000 0000	0 General Fu	nd/Expenditures/Pupil Transpor	tation		17.42	
				0	10.00	
	88329			0	12.90	
10 E 530 9900 53 5000 073 0000 0000	O General Fu	nd/Expenditures/Pupil Transpor	tation		12.90	
	88379			0	22.38	
10 E 530 9900 53 5000 073 0000 0000		/ und/Expenditures/Pupil Transpor	tation	v	22.38	
10 2 330 3300 33 3000 073 0000 0000	o General La	ma, Expenditures, rapit framepor				
196767 WAL-MART COMMUNITY	03/29/2019 00770	06		0.	60.15	625.87
10 E 530 3165 27 5000 450 0000 0000	0 General Fu	and/Expenditures/Home/Family			60.15	
	90520	00226441		0	43.36	
10 E 530 3165 27 5000 450 0000 0000	O General Fu	und/Expenditures/Home/Family			43.36	
		00871545		0	323.24	
10 E 530 3465 27 5000 240 0000 0000	O General Fu	und/Expenditures/Home/Family HM	1S		323.24	
				•	100 05	
		00861820	40	•	128.35	
10 E 530 3465 27 5000 240 0000 0000	0 General Fu	und/Expenditures/Home/Family HM	15		128.33	
	90800	00213159		0	70.77	
10 E 530 3165 27 5000 450 0000 0000		and/Expenditures/Home/Family		Ū	70.77	
10 6 330 3163 27 3000 430 0000 0000	V GCHCILI I					
196768 WALDMAN'S PRODUCE	03/29/2019 17850	0		0	981.65	4,534.85
10 E 530 9800 42 5440 075 0000 0000	O General Fu	and/Expenditures/Food Service			981.65	
	17923	3		0	621.80	
10 E 530 9800 42 5440 075 0000 0000	O General Fu	und/Expenditures/Food Service			621.80	
	17968			O	235.50	
10 E 530 9800 42 5440 075 0000 0000	0 General Fu	und/Expenditures/Food Service			235.50	
	1000	4		0	704.75	
10 5 520 0000 42 5440 075 0000 0000	18034	und/Expenditures/Food Service		Ü	704.75	
10 E 530 9800 42 5440 075 0000 0000	o General Fi	and, Expenditutes, 1000 betvice				
	1810	6		0	950.70	
10 E 530 9800 42 5440 075 0000 0000		und/Expenditures/Food Service			950.70	
		-				

Check Nbr Vendor Name	Check Date Invoice Number	Invoice Desc PO Numb	er Invoice Amount	Check Amount
	18179		0 1,040.45	
10 E 530 9800 42 5440 075 0000 0000		es/Food Service	1,040.45	
196769 WASHINGTON FCCLA	03/29/2019 4523 ADVISOR	FCCLA State 45718000 Conference Adviser	00 300.00	630.00
		Registration	200.00	
10 E 530 3465 27 7000 240 0000 0000	O General Fund/Expenditure	es/Home/Family HMS	300.00	
	4552 ADVISOR	FCCLA State 45618000 Conference Adviser Registration	23 330.00	
10 E 530 3165 27 7000 450 0000 0000	O General Fund/Expenditure	*	330.00	
			0.00.01	954.58
196770 WEAVER EXTERMINATING	03/29/2019 574666	es/District-Wide Support	0 99.91 99.91	954.58
10 E 530 9700 64 7700 120 0000 0000	General Fundy Expenditure	es/District wide Support	33.31	
	574670		0 199.82	
10 E 530 9700 64 7700 450 0000 0000	O General Fund/Expenditure	es/District-Wide Support	199.82	
	574672		0 83.62	
10 E 530 9700 64 7700 240 0000 0000	574673 General Fund/Expenditure	es/District-Wide Support	83.62	
10 E 330 3700 04 7700 240 0000 0000	Condition Family Supervisors			
	575028		0 99.91	
10 E 530 9700 64 7700 120 0000 0000	O General Fund/Expenditure	es/District-Wide Support	99.91	
	575030		0 105.34	
10 E 530 9700 64 7700 110 0000 0000		es/District-Wide Support	105.34	
	575031		0 199.82	
10 E 530 9700 64 7700 450 0000 0000	O General Fund/Expenditur	es/District-Wide Support	199.82	
	575034		0 166.16	
10 E 530 9900 53 7700 073 0000 0000		es/Pupil Transportation	166.16	
196771 WESTERN STATES EQUIP CO	03/29/2019 IN000905432		0 92.34	
10 E 530 9900 53 5000 073 0000 0000	O General Fund/Expenditur	es/Pupil Transportation	92.34	
	IN000905442		0 429.36	
10 E 530 9900 53 5000 073 0000 0000	O General Fund/Expenditur	es/Pupil Transportation	429.36	
196772 WHITE, CORTNEY J	03/29/2019 DEC - FEB	(0 D) - Ohaha	0 16.78 16.78	
10 E 530 2100 27 8010 130 0000 0000	O General Fund/Expenditur	es/spec Ed - State	10.78	
196773 WILLIAM V MACGILL & CO	03/29/2019 IN0668350	Personal Care 6301800 Supplies	059 174.00	174.00
10 E 530 2100 27 5000 063 0000 0000	O General Fund/Expenditur	res/Spec Ed - State	188.96	
10 L 601 0000 00 0000 000 0000 0000	General Fund/Accounts P	Payable	-14.96	

Check Nbr Vendor Name	Check Date Invoice Number	Invoice Desc PO	Number Invoice A	mount Check Amount
196774 YAKIMA BINDERY 10 E 530 9700 61 5000 074 0000 0000	03/29/2019 286368-0 0 General Fund/Expenditures/	District-Wide Support	_	43.66 711.36 43.66
10 E 530 9900 51 5000 073 0000 0000	286370-0 O General Fund/Expenditures/	Pupil Transportation		310.39 310.39
10 E 530 9900 51 5000 073 0000 0000	286481-0 O General Fund/Expenditures/	Pupil Transportation		12.60
		2018/2019 Open PO 72018 for District Office supplies.	900011 1	.37.92
10 E 530 9700 12 5000 071 0000 0000				68.96
10 E 530 9700 13 5000 072 0000 0000	•			68.96
		2018/2019 Open PO 7201: for District Office supplies.	800011	6.79
10 E 530 9700 12 5000 071 0000 0000	0 General Fund/Expenditures/	District-Wide Support		3.40
10 E 530 9700 13 5000 072 0000 0000		District-Wide Support		3,39
	116	Computer Check(s) For a Total of	255,106.90

Check Amount

05.19.02.00.00-11.7-010020

Check Nbr Vendor Name

The following vouchers, as audited and certified by the Auditing Officer as required by RCW 42.24.080, and those expense reimbursement claims certified as required by RCW 42.24.090, are approved for payment. Those payments have been recorded on this listing which has been made available to the board.

As of March 26, 2019, the board, by a approves payments, totaling \$160,425.50. The payments are further identified in this document. Total by Payment Type for Cash Account, CP WARRANTS PAYABLE: Warrant Numbers 200000125 through 200000126, totaling \$160,425.50 Board Member _____ Secretary Board Member ____ Board Member _____ Board Member Board Member

03/29/2019 159,985.50 200000125 ESD #112 440.00 03/29/2019 200000126 MENKE JACKSON LAW FIRM

> 160,425.50 Computer Check(s) For a Total of 2

Check Date

Check Nbr Vendor Name	Check Date Invoice Number	Invoice Desc	PO Number	Invoice Amount	Check Amount
200000125 ESD #112 20 E 530 0013 21 7084 100 0450 0000	03/29/2019 0000141235 0 Capital Projects/Expendit	ures/PHS NEW CONSTRU	0 JCTION	159,985.50 159,985.50	159,985.50
200000126 MENKE JACKSON LAW FIRM 20 E 530 0013 21 7012 100 0450 0000	03/29/2019 467 2/28/2019 0 Capital Projects/Expendit	ures/PHS NEW CONSTRO	0 JCTION	440.00	440.00
	2	Computer Che	eck(s) For a	a Total of	160,425.50

713.58

261 U.S. BANK

The following vouchers, as audited and certified by the Auditing Officer as required by RCW 42.24.080, and those expense reimbursement claims certified as required by RCW 42.24.090, are approved for payment. Those payments have been recorded on this listing which has been made available to the board.

1 Computer Check(s) For a Total of 713.58

03/29/2019

Check Nbr Vendor Name	Check Date	Invoice	Number Invoice Desc	PO Number I	Invoice Amount	Check Amount
261 U.S. BANK 30 E 530 4100 00 7000 000 0000 0000	03/29/2019 0 Debt		Fund/Expenditures/BOND TRANSFER	0 FEES	300.00	713.58
30 E 530 4100 00 7000 000 0000 0000	0 Debt	5069535 Service	Fund/Expenditures/BOND TRANSFER	0 FEES	206.79 206.79	
30 E 530 4100 00 7000 000 0000 0000	0 Debt	5069536 Service	Fund/Expenditures/BOND TRANSFER	0 FEES	206.79 206.79	
			1 Computer Che	ck(s) For a	Total of	713.58

The following vouchers, as audited and certified by the Auditing Officer as required by RCW 42.24.080, and those expense reimbursement claims certified as required by RCW 42.24.090, are approved for payment. Those payments have been recorded on this listing which has been made available to the board.

As of March 26, 2019, the board, by a approves payments, totaling \$37,119.54. The payments are further identified in this document.

Total by Payment Type for Cash Account, ASB WARRANTS PAYABLE: Warrant Numbers 186149 through 186209, totaling \$37,119.54

SecretaryI	Board Member	
Board Memberl	Board Member	
Board Member	Board Member	
Check Nbr Vendor Name	Check Date	Check Amount
186149 AKINBADE, MARTHA TEMILOLUWA		15.00
186150 AKINBADE, NAOMI TOLUWANI	03/29/2019	8.00
186151 ALVAREZ, AZALIA MANUELA	03/29/2019	15.00
186152 ANDERSON, CAMI ALEXIS	03/29/2019	5.00
186153 ASHTON, KATE	03/29/2019	15.00 15,252.91
186154 BANK, U S	03/29/2019	15,252.91
186155 BLACK ROCK CREEK	03/29/2019	15.00
186150 AKINBADE, NAOMI TOLUWANI 186151 ALVAREZ, AZALIA MANUELA 186152 ANDERSON, CAMI ALEXIS 186153 ASHTON, KATE 186154 BANK, U S 186155 BLACK ROCK CREEK 186156 BRAVO, BRYANNA 186157 BUTTARS, JENNA BROOKE 186158 CASTILLEJA, ZANE RAY 186159 CHIDUKU, NIKITA FORTUNATE 186160 CONTRERAS, DIEGO ESTEBAN 186161 DERRICK, CHARLEE MARIE	03/29/2019	5.00
186157 BUTTARS, JENNA BROOKE	03/29/2019	8.00
186158 CASTILLEJA, ZANE RAY	03/29/2019	15.00
186159 CHIDUKU, NIKITA FORTUNATE	03/29/2019	15.00
186160 CONTRERAS, DIEGO ESTEBAN	03/29/2019	8.00
186161 DERRICK, CHARLEE MARIE	03/29/2019	301.63
		15.00
186163 EGGLESTON, SUNSHINE ALEXANDER	03/29/2019	175.00
186164 EPHRATA HIGH SCHOOL	U3/29/2019	947.86
186165 FAIRFIELD INN & SUITES SPOKAN	E 03/29/2019	375.00
186166 FERRIS HIGH SCHOOL	03/29/2019	15.00
186165 FAIRFIELD INN & SUITES SPORAN 186166 FERRIS HIGH SCHOOL 186167 FITZGERALD, ABBY MARIE 186168 FLORAFINDER LLC 186169 GILMAN, ANNMARIE ELAINE 186170 GRANDVIEW HIGH SCHOOL 186171 HARRIS, ALEXIS MARIE 186172 HASTY AWARDS	03/29/2019	3,175.25
186168 FLORAFINDER LLC	03/29/2019	5.00
186169 GILMAN, ANNMARIE ELAINE	03/29/2019	220.00
186170 GRANDVIEW HIGH SCHOOL	03/29/2019	15.00
1861/1 HARRIS, ALEXIS MARIE	03/29/2019	264.18
186172 HASTY AWARDS	03/29/2019	3,244.80
186173 HOLIDAY INN TACOMA MALL	03/29/2019	15.00
186174 INIONS, THOMAS ELIAS JOSEPH	03/29/2019	15.00
186175 LARIOS-ROMERO, MARLENE NOELLE	03/29/2019	8.00
186176 LOPEZ, SARAI 186177 MARSHALL, CHLOEI NEVAEH	03/23/2013	15.00
1861// MARSHALL, CHLUEI NEVAER	03/29/2019	399.33
186178 MCCONKEY	03/29/2019	5.00
186179 MCMURTREY, ABIGAIL JUNE 186180 MULLER, SADIE ALEXANDRA 186181 MUNOZ, VANESSA NOEMI	03/29/2019	15.00
106101 MULLEK, SAULE ALEXANDRA	03/29/2019	15.00
186181 MUNOZ, VANESSA NOEMI	00/20/2010	20.00

Check Nbr	Vendor Name	Check Date	Check Amount
186182	NEWBY, JUSTIN	03/29/2019	305.00
186183	OFFICE DEPOT INC	03/29/2019	82.08
186184	OMNI CHEER	03/29/2019	916.86
186185	PEPSI COLA YAKIMA	03/29/2019	65.16
186186	PHE IMPREST FUND	03/29/2019	2,336.48
186187	PROSSER SCHOOL DIST #116	03/29/2019	100.60
186188	OUINONES, LIZETTE	03/29/2019	15.00
186189	RIDGEFIELD SCHOOL DISTRICT #12	03/29/2019	250.00
186190	RODRIGUEZ CAUDILLO, FAITH MERA	03/29/2019	5.00
186191	SALYERS-SMITH, KILA M.	03/29/2019	60.25
186192	SANDOVAL, PERLA	03/29/2019	15.00
186193	SHINDIGZ	03/29/2019	20.23
186194	SKEEN, EMILY ELIZABETH	03/29/2019	8.00
186195	SKEEN, SHELBY LYNN	03/29/2019	8.00
186196	SMITHYMAN, CASSANDRA LEE	03/29/2019	5.00
186197	STIERLE, PAUL	03/29/2019	1,700.00
186198	TASTE OF HEAVEN BAKING LLC	03/29/2019	57.00
186199	TEAM EXPRESS	03/29/2019	1,101.95
186200	THOMAS, BLAKE RYAN	03/29/2019	15.00
186201	TOBIN, CALLA AMARA	03/29/2019	8.00
186202	TRT PRINTED	03/29/2019	1,053.42
186203	URM CASH & CARRY-KENNEWICK	03/29/2019	158.77
186204	VARGAS JR, FRANCISCO ANDRES	03/29/2019	15.00
186205	WAHSET DISTRICT #5	03/29/2019	420.00
186206	WASHINGTON FCCLA	03/29/2019	1,333.00
186207	WATHEN, JOSEPH MICHAEL	03/29/2019	15.00
186208	WHITSTRAN ELEM IMPREST FUND	03/29/2019	847.00
186209	NEWBY, JUSTIN OFFICE DEPOT INC OMNI CHEER PEPSI COLA YAKIMA PHE IMPREST FUND PROSSER SCHOOL DIST #116 QUINONES, LIZETTE RIDGEFIELD SCHOOL DISTRICT #12 RODRIGUEZ CAUDILLO, FAITH MERA SALYERS-SMITH, KILA M. SANDOVAL, PERLA SHINDIGZ SKEEN, EMILY ELIZABETH SKEEN, SHELBY LYNN SMITHYMAN, CASSANDRA LEE STIERLE, PAUL TASTE OF HEAVEN BAKING LLC TEAM EXPRESS THOMAS, BLAKE RYAN TOBIN, CALLA AMARA TRT PRINTED URM CASH & CARRY-KENNEWICK VARGAS JR, FRANCISCO ANDRES WAHSET DISTRICT #5 WASHINGTON FCCLA WATHEN, JOSEPH MICHAEL WHITSTRAN ELEM IMPREST FUND ZAG VOLLEYBALL CAMPS	03/29/2019	700.00
	61 Computer Check(s) Fo	or a Total of	37,119.54

Check Nbr Vendor Name	Check Date Invoice Number	Invoice Desc PO Number	Invoice Amount	Check Amount
40 E 530 4665 05 0000 000 0000 0000	0 Associated Student Body	Fund/Expenditures/CHAMPS	249.50	
186163 EGGLESTON, SUNSHINE ALEXANDER		0	15.00	15.00
40 E 530 1040 05 0000 000 0000 0000	0 Associated Student Body	/ Fund/Expenditures/GENERAL	15.00	
186164 EPHRATA HIGH SCHOOL	03/29/2019 VOLLEYBALL 2018	0	175.00	175.00
40 E 530 2240 05 0000 000 0000 0000	0 Associated Student Body	y Fund/Expenditures/VOLLEYBALL	175.00	
186165 FAIRFIELD INN & SUITES SPOKAN	IE 03/29/2019 436F200002123	Boys basketball 4521800169 hotel rooms for Spokane Tournament.	225.76	947.86
40 E 530 2110 05 0000 000 0000 0000) 0 Associated Student Body	y Fund/Expenditures/BASKETBALL BC	225.76	
	436F200002124	Boys basketball 4521800169 hotel rooms for Spokane Tournament.	225.76	
40 E 530 2110 05 0000 000 0000 0000	0 0 Associated Student Bod	y Fund/Expenditures/BASKETBALL BC	225.76	
	436F200002125	Boys basketball 4521800169 hotel rooms for Spokane Tournament.	135.29	
40 E 530 2110 05 0000 000 0000 0000	0 0 Associated Student Bod	y Fund/Expenditures/BASKETBALL BC	135.29	
	436F200002126	Boys basketball 4521800169 hotel rooms for Spokane Tournament.	135.29	
40 E 530 2110 05 0000 000 0000 0000	0 0 Associated Student Bod	y Fund/Expenditures/BASKETBALL BC	135.29	
	436F200002127	Boys basketball 4521800169 hotel rooms for Spokane Tournament.	112.88	
40 E 530 2110 05 0000 000 0000 0000	0 0 Associated Student Bod	y Fund/Expenditures/BASKETBALL Bo	112.88	
	436F200002128	Boys basketball 4521800169 hotel rooms for Spokane Tournament.	112.88	
40 E 530 2110 05 0000 000 0000 0000	0 0 Associated Student Boo	dy Fund/Expenditures/BASKETBALL Bo	112.88	
186166 FERRIS HIGH SCHOOL	03/29/2019 TOURNAMENT FEE	Volleyball Linda 452180021 Sheridan Classic Tournament entrey fee and deposit	375.00	375.00
40 E 530 2240 05 0000 000 0000 0000	0 0 Associated Student Boo	dy Fund/Expenditures/VOLLEYBALL	375.00	

Check Nbr Vendor Name	Check Date Invoice Number	Invoice Desc PO Number	Invoice Amount	Check Amount
186167 FITZGERALD, ABBY MARIE	03/29/2019 REFUND JOSTENS	0	15.00	15.00
40 E 530 1040 05 0000 000 0000 0000	O Associated Student Body	Fund/Expenditures/GENERAL	15.00	
186168 FLORAFINDER LLC	03/29/2019 1014007	FFA flora finder 4521800095	150.63	3,175.25
40 E 530 4150 05 0000 000 0000 0000	O Associated Student Body		150.63	
40 F 230 4120 02 0000 000 0000 0000	o noscozacia communicacia			
	1014008	FFA flora finder 4521800095 seeds	766.61	
40 E 530 4150 05 0000 000 0000 0000	0 Associated Student Body	Fund/Expenditures/FFA	766.61	
	1014010	FFA flora finder 4521800095 seeds	275.25	
40 E 530 4150 05 0000 000 0000 0000	0 Associated Student Body	.Fund/Expenditures/FFA	275.25	
	1014011	FFA flora finder 4521800095	760.53	
40 E 530 4150 05 0000 000 0000 0000	0 Associated Student Body	seeds Fund/Expenditures/FFA	760.53	
40 E 530 4150 05 0000 000 0000 0000	11330014404 0044011 11-3	•		
	1014012	FFA flora finder 4521800095 seeds	469.36	
40 E 530 4150 05 0000 000 0000 0000	O Associated Student Body	Fund/Expenditures/FFA	469.36	
	1014015	FFA flora finder 4521800095	548.38	
40 E 530 4150 05 0000 000 0000 0000	O Associated Student Body	Fund/Expenditures/FFA	548.38	
	1014016	FFA flora finder 4521800095	5 204.49	
40 E 530 4150 05 0000 000 0000 0000	O Associated Student Body	Fund/Expenditures/FFA	204.49	
	02/00/0010 PERIND TOSTENS		5.00	5.00
186169 GILMAN, ANNMARIE ELAINE 40 E 530 1040 05 0000 000 0000 0000		y Fund/Expenditures/GENERAL	5.00	
40 E 330 1040 03 0000 000 0000 0000				
186170 GRANDVIEW HIGH SCHOOL	03/29/2019 GIRLS INVITE	Girls Wrestling 452180014	8 220.00	220.00
40 E 530 2175 05 0000 000 0000 0000	0 Associated Student Body	fee y Fund/Expenditures/WRESTLING GI	R 220.00	
40 E 330 2173 03 0000 000 0000 1111				
186171 HARRIS, ALEXIS MARIE	03/29/2019 REFUND JOSTENS		0 15.00	
40 E 530 1040 05 0000 000 0000 0000	0 0 Associated Student Body	y Fund/Expenditures/GENERAL	15.00	
186172 HASTY AWARDS	03/29/2019 02193372	Girls Basketball 452180023 and Girls Wrestling awards to include	2 136.45	264.18
	0 0 Accordated Chudent Red	shipping cost y Fund/Expenditures/ATHLETIC AWA	R 136.45	
40 E 530 2030 05 0000 000 0000 000	y v Associated Student Bod	y Lundy Expendicules/ himberto han		
	03190930	Boys Basketball, 452180023	3 127.73	

Check Note Vendor Name Check Date Invoice Mumber Nove Saim piaces					
Boys Satin plaque	Check Nbr Vendor Name	Check Date Invoice Number	Invoice Desc PO Number	Invoice Amount	Check Amount
# WARTER, PRICE to Include # Include			Boys Wrestling,		
10			Boys Swim plaque		
40 E 530 2030 05 0000 000 0000 0000 0000 0 Associated Student Body Fund/Expenditures/ATRETIC AWAR 118.71 -10.98 -10.1 601 0000 000 0000 0000 0000 0000 00			awards, price to		
186173 INCLIDAY INN TACOMA MALL 03/23/2019 482 0 1,244.80 3,244.80 40.0 530.2400 05 0000 0000 0000 0000 0000 0000 00					
186173 HOLIDAY INN TACORA MAIL 33/29/2019 482 0 3,244.80 186174 INIONS, TROMAS ELIAS JOSEPH 03/29/2019 REFUND JOSTENS 0 15.00 186174 INIONS, TROMAS ELIAS JOSEPH 03/29/2019 REFUND JOSTENS 0 15.00 186175 LARIGS-ROMERO, MARLENE MOELLS 03/29/2019 REFUND JOSTENS 0 15.00 186176 LORIGO 05 0000 000 0000 0000 0000 0 Associated Student Body Fund/Expenditures/GENERAL 15.00 186176 LORIGO 05 0000 000 0000 0000 0000 0 Associated Student Body Fund/Expenditures/GENERAL 15.00 186176 LORIGO 05 0000 000 0000 0000 0000 0 Associated Student Body Fund/Expenditures/GENERAL 15.00 186176 LORIGO 05 0000 000 0000 0000 000 0 Associated Student Body Fund/Expenditures/GENERAL 8.00 186177 MARGHALL, CHIDET NEVAER 03/29/2019 REFUND JOSTENS 0 15.00 186178 MCCONKEY 03/29/2019 1234452 FFA pots for 4521800237 399.33 399.33 40 E 530 1040 05 0000 000 0000 0000 000 0 Associated Student Body Fund/Expenditures/GENERAL 15.00 186178 MCCONKEY 03/29/2019 1234452 FFA pots for 4521800237 399.33 399.33 40 E 530 1040 05 0000 000 0000 0000 000 000 0 Associated Student Body Fund/Expenditures/GENERAL 5.00 186180 MCMIRTER, ABIGNII JUNE 03/29/2019 REFUND JOSTENS 0 5.00 186180 MCMIRTER, ABIGNII JUNE 03/29/2019 REFUND JOSTENS 0 5.00 186181 MCNOX, VANESSA NORM 03/29/2019 REFUND JOSTENS 0 15.00 186181 MCNOX, VANESSA NORM 03/29/2019 REFUND JOSTENS 0 15.00 186181 MCNOX, VANESSA NORM 03/29/2019 REFUND JOSTENS 0 15.00 186182 NEMBY, JUSTIN 03/29/2019 REFUND JOSTENS 0 15.00 186183 OFFICE DEPOT INC 03/29/2019 279189970001 ASSOCIATED SUMMI/Expenditures/GENERAL 15.00 186183 OFFICE DEPOT INC 03/29/2019 279189970001 ASSOCIATED SUMMI/Expenditures/RESELING 305.00 186183 OFFICE DEPOT INC 03/29/2019 279189970001 ASSOCIATED SUMMI/Expenditures/RESELING 305.00 186183 OFFICE DEPOT INC 03/29/2019 279189970001 ASSOCIATED SUMMI/Expenditures/RESELING 305.00 186183 OFFICE DEPOT INC 03/29/2019 279189970001 ASSOCIATED SUMMI/Expenditures/RESELING 305.00 186183 OFFICE DEPOT INC 03/29/2019 279189970001 ASSOCIATED SUMMI/Expenditures/RESESTLING 305.00 186183 OFFICE DEPOT INC					
186173 HOLTEN IN TACORA MALL. 3072972013 NEET 186174 INIONS, THOMAS ELIAS COSEPH 0372972013 REFUND JOSTENS 0 15.00 15.00 15.00 16.00	40 L 601 0000 00 0000 000 0000 0000	Associated Student Body	Fund/Accounts Payable	-10.36	
186174 INIONS, THOMAS ELIAS JOSEPH 03/29/2019 REFUND JOSTENS 0 15.00 15.00 15.00 16.	196173 HOLLDRY THE TACOMA MALL	03/29/2019 482	0	3,244.80	3,244.80
186174 INIONS, THOMAS ELIAS JOSEPH			Fund/Expenditures/ATHLETIC TRAV	3,244.80	
186174 IRIONS, THOMAS ELLIS JUSEPH 07.2019 REFUND JOSTENS 15.00 186175 LARIOS-ROMERO, MARLENE NOELLE 03/29/2019 REFUND JOSTENS 0 15.00 15.00 15.00 186176 LOPEZ, SARAI 03/29/2019 REFUND JOSTENS 0 8.00 8.00 8.00 186176 LOPEZ, SARAI 03/29/2019 REFUND JOSTENS 0 8.00 8.00 8.00 186177 MARSHALL, CHLOEI NEVAEH 03/29/2019 REFUND JOSTENS 0 15.00					
186175 LARIOS-ROMENO, NARLENE NOELLE 03/29/2019 REFUND JOSTENS 0 15.00 15.00 16.00 16.00 000 000 0000 0000 0000 0					15.00
186175 LARIOS-ROMENO, MARLER NOBLE U3/29/2019 REFUND JOSTENS 10 8.00 8.00 8.00 8.00 100 000 000 000 000 000 000 000 000	40 E 530 1040 05 0000 000 0000 0000	0 0 Associated Student Body	Fund/Expenditures/GENERAL	15.00	
186175 LARIOS-ROMENO, MARLER NOBLE U3/29/2019 REFUND JOSTENS 10 8.00 8.00 8.00 8.00 100 000 000 000 000 000 000 000 000				15.00	15.00
186176 LOPEZ, SARAI 03/29/2019 REFUND JOSTENS 0 8.00 40 E 530 1040 05 0000 000 0000 0000 0 Associated Student Body Fund/Expenditures/GENERAL 8.00 186177 MARSHALL, CHLOEI NEVAEH 03/29/2019 REFUND JOSTENS 0 15.00 15.00 160 E 530 1040 05 0000 000 0000 0000 0 Associated Student Body Fund/Expenditures/GENERAL 15.00 186178 MCCONKEY 03/29/2019 1234452 FFA pots for 4521800237 399.33 399.33 40 E 530 4150 05 0000 000 0000 0000 0 Associated Student Body Fund/Expenditures/FFA 399.33 186179 MCKURTREY, ABIGAIL JUNE 03/29/2019 REFUND JOSTENS 0 5.00 40 E 530 1040 05 0000 000 0000 0000 000 0 Associated Student Body Fund/Expenditures/GENERAL 5.00 186180 MULLER, SADIE ALEXANDRA 03/29/2019 REFUND JOSTENS 0 15.00 15.00 40 E 530 1040 05 0000 000 0000 0000 000 0 Associated Student Body Fund/Expenditures/GENERAL 15.00 186181 MUNOZ, VANESSA NOEMI 03/29/2019 REFUND JOSTENS 0 15.00 15.00 40 E 530 1040 05 0000 000 0000 000 0 Associated Student Body Fund/Expenditures/GENERAL 15.00 186182 NEWBY, JUSTIN 03/29/2019 148 Body Fund/Expenditures/GENERAL 15.00 186182 NEWBY, JUSTIN 03/29/2019 148 Body Fund/Expenditures/GENERAL 15.00 186182 NEWBY, JUSTIN 03/29/2019 148 Body Fund/Expenditures/GENERAL 15.00 186183 OFFICE DEPOT INC 03/29/2019 279189970001 ASSACHIETIC GENERAL 521800240 305.00 186183 OFFICE DEPOT INC 03/29/2019 279189970001 ASSACHIETIC GENE 500,60 40 E 530 2004 05 0000 000 0000 000 000 0 Associated Student Body Fund/Expenditures/ATHLETIC GENE 50.60 40 E 530 2004 05 0000 000 0000 000 000 0 Associated Student Body Fund/Expenditures/ATHLETIC GENE 50.60			•		13.00
186176 LOPEZ, SARNI 05 1040 05 0000 000 0000 0000 0 Associated Student Body Fund/Expenditures/GENERAL 8.00 186177 MARSHALL, CHLOEI NEVAEH 03/29/2019 REFUND JOSTENS 0 15.00 186178 MCCONNEY 03/29/2019 1234452 FFA pots for 4521800237 399.33 399.33 40 E 530 1040 05 0000 000 0000 0000 0000 0 Associated Student Body Fund/Expenditures/GENERAL 15.00 186179 MCMORTREY, ABIGAIL JUNE 03/29/2019 REFUND JOSTENS 0 5.00 5.00 40 E 530 1040 05 0000 000 0000 0000 0 Associated Student Body Fund/Expenditures/FFA 399.33 186180 MULLER, SADIE ALEXANDRA 03/29/2019 REFUND JOSTENS 0 5.00 5.00 186180 MULLER, SADIE ALEXANDRA 03/29/2019 REFUND JOSTENS 0 15.00 15.00 186181 MUNOZ, VANESSA NOEMI 03/29/2019 REFUND JOSTENS 0 15.00 15.00 186181 MUNOZ, VANESSA NOEMI 03/29/2019 REFUND JOSTENS 0 15.00 15.00 186181 MUNOZ, VANESSA NOEMI 03/29/2019 REFUND JOSTENS 0 15.00 15.00 15.00 186181 MUNOZ, VANESSA NOEMI 03/29/2019 REFUND JOSTENS 0 15.00 15.00 15.00 16.00 No.00 0000 000 0000 000 0 Associated Student Body Fund/Expenditures/GENERAL 15.00 186182 NEWBY, JUSTIN 03/29/2019 148 Boys Wrestling 4521800240 305.00 305.00 No.00 000 000 000 000 000 000 000 000 000	40 E 530 1040 05 0000 000 0000 0000) (Associated Student Body	rulia, Expellateures, ababian	10700	
186177 MARSHALL, CHLOEI NEVAEH 186177 MARSHALL, CHLOEI NEVAEH 186177 MARSHALL, CHLOEI NEVAEH 186178 MCCONNEY 186178 MCCONNEY 186178 MCCONNEY 186178 MCCONNEY 186178 MCCONNEY 186179 MCMURTREY, ABIGAIL JUNE 186179 MCMURTREY, ABIGAIL JUNE 186179 MCMURTREY, ABIGAIL JUNE 186179 MCMURTREY, ABIGAIL JUNE 186180 MULLER, SADIE ALEXANDRA 186180 MULLER, SADIE ALEXANDRA 186181 MUNOZ, VANESSA NOEMI 186181 MUNOZ, VANESSA NOEMI 186181 MUNOZ, VANESSA NOEMI 186182 NEWBY, JUSTIN 186182 NEWBY, JUSTIN 186183 OFFICE DEPOT INC 186184 STUDEN OF SUPPLIES 186184 STUDEN OF SUPPLIES 186184 STUDEN OF SUPPLIES 186185 SUPPLIES 186185 SUPPLIES 186186 SOFFICE DEPOT INC 186186 SUPPLIES 1861	186176 LOPEZ, SARAI	03/29/2019 REFUND JOSTENS	(0	8.00	8.00
186177 MARSHALL, CHLDEI NEVAEH 03/29/2019 REFUND JOSTENS 0 15.00 15.00 15.00 6 2300 1040 05 0000 0000 0000 0000 0000 0000	40 E 530 1040 05 0000 000 0000 0000	0 0 Associated Student Body	/ Fund/Expenditures/GENERAL	8.00	
186177 MARSHALL, CHICET NEWREH 03/29/2019 1234452 FFA pots for 4521800237 J99.33 J99.3					
186178 MCCONKEY 03/29/2019 1234452 FFA pots for 4521800237 399.33 399.33 40 E 530 4150 05 0000 000 0000 0000 0 Associated Student Body Fund/Expenditures/FFA 399.33 186179 MCMURTREY, ABIGAIL JUNE 03/29/2019 REFUND JOSTENS 0 5.00 5.00 40 E 530 1040 05 0000 000 0000 0000 000 0 Associated Student Body Fund/Expenditures/GENERAL 5.00 186180 MULLER, SADIE ALEXANDRA 03/29/2019 REFUND JOSTENS 0 15.00 15.00 40 E 530 1040 05 0000 000 0000 000 0 Associated Student Body Fund/Expenditures/GENERAL 15.00 186181 MUNOZ, VANESSA NOEMI 03/29/2019 REFUND JOSTENS 0 15.00 15.00 15.00 40 E 530 1040 05 0000 000 0000 000 0 Associated Student Body Fund/Expenditures/GENERAL 15.00 186182 NEWBY, JUSTIN 03/29/2019 148 Boys Wrestling 4521800240 305.00 305.00 Rubble in the Valley Tournament Management and Tracker Fees/Justin Newby 40 E 530 2170 05 0000 000 0000 000 0 Associated Student Body Fund/Expenditures/WRESTLING 305.00 186183 OFFICE DEPOT INC 03/29/2019 279189970001 ASB/Athletic 4521800192 50.60 82.08 40 E 530 2004 05 0000 000 0000 000 0 Associated Student Body Fund/Expenditures/ATHLETIC GENE 50.60	186177 MARSHALL, CHLOEI NEVAEH	03/29/2019 REFUND JOSTENS			15.00
Plants sale	40 E 530 1040 05 0000 000 0000 0000	O Associated Student Body	/ Fund/Expenditures/GENERAL	15.00	
Plants sale		00/00/0010 1034453	FFA note for 4521800237	399.33	399.33
40 E 530 4150 05 0000 000 0000 000 0 Associated Student Body Fund/Expenditures/FFA 399.33 186179 MCMURTREY, ABIGAIL JUNE 03/29/2019 REFUND JOSTENS 0 5.00 40 E 530 1040 05 0000 000 0000 0000 0 Associated Student Body Fund/Expenditures/GENERAL 5.00 186180 MULLER, SADIE ALEXANDRA 03/29/2019 REFUND JOSTENS 0 15.00 15.00 40 E 530 1040 05 0000 000 0000 0000 000 Associated Student Body Fund/Expenditures/GENERAL 15.00 186181 MUNOZ, VANESSA NOEMI 03/29/2019 REFUND JOSTENS 0 15.00 15.00 40 E 530 1040 05 0000 000 0000 000 0 Associated Student Body Fund/Expenditures/GENERAL 15.00 186182 NEWBY, JUSTIN 03/29/2019 148 Boys Wrestling 4521800240 305.00 305.00 Rubble in the Valley Tournament Management and Tracker Fees/Justin Newby Fees/Justin Newby 50.60 40 E 530 2170 05 0000 000 0000 000 0 Associated Student Body Fund/Expenditures/WRESTLING 305.00 186183 OFFICE DEPOT INC 03/29/2019 279189970001 ASB/Athletic 4521800192 50.60 82.08 40 E 530 2004 05 0000 000 0000 0000 0 Associated Student Body Fund/Expenditures/ATHLETIC GENE 50.60 279189971001 ASB/Athletic 4521800225 31.48 Office Supplies	186178 MCCONKEY	03/29/2019 1234452			
186179 MCMURTREY, ABIGAIL JUNE 03/29/2019 REFUND JOSTENS 0 5.00 40 E 530 1040 05 0000 000 0000 0 Associated Student Body Fund/Expenditures/GENERAL 5.00 186180 MULLER, SADIE ALEXANDRA 03/29/2019 REFUND JOSTENS 0 15.00 40 E 530 1040 05 0000 000 0000 0000 0 Associated Student Body Fund/Expenditures/GENERAL 15.00 186181 MUNOZ, VANESSA NOEMI 03/29/2019 REFUND JOSTENS 0 15.00 40 E 530 1040 05 0000 000 0000 000 0 Associated Student Body Fund/Expenditures/GENERAL 15.00 186182 NEMBY, JUSTIN 03/29/2019 148 Boys Wrestling 4521800240 305.00 Rubble in the Valley Tournament Management and Tracker Fees/Justin Newby 40 E 530 2170 05 0000 000 0000 0000 0 Associated Student Body Fund/Expenditures/WRESTLING 305.00 186183 OFFICE DEPOT INC 03/29/2019 279189970001 ASB/Athletic 4521800192 50.60 82.08 40 E 530 2004 05 0000 000 0000 0000 0 Associated Student Body Fund/Expenditures/ATHLETIC GENE 50.60 279189971001 ASB/Athletic 4521800225 31.48 Office Supplies	40 E 530 4150 05 0000 000 0000 0000	0 0 Associated Student Body	•	399.33	
186179 MCMURTREY, ABIGAIL JUNE 03/29/2019 REFUND JOSTENS 0 15.00 186180 MULLER, SADIE ALEXANDRA 03/29/2019 REFUND JOSTENS 0 15.00 186181 MUNOZ, VANESSA NOEMI 03/29/2019 REFUND JOSTENS 0 15.00 186181 MUNOZ, VANESSA NOEMI 03/29/2019 REFUND JOSTENS 0 15.00 186182 NEMBY, JUSTIN 03/29/2019 148 Boys Wrestling 4521800240 305.00 186182 NEMBY, JUSTIN 03/29/2019 148 Boys Wrestling 4521800240 305.00 Rubble in the Valley Tournament Management and Tracker Fees/Justin Newby 40 E 530 2170 05 0000 000 0000 0000 0 Associated Student Body Fund/Expenditures/WRESTLING 305.00 186183 OFFICE DEPOT INC 03/29/2019 279189970001 ASB/Athletic 4521800192 50.60 82.08 40 E 530 2004 05 0000 000 0000 0000 0 Associated Student Body Fund/Expenditures/ATHLETIC GENE 50.60 279189971001 ASB/Athletic 4521800225 31.48 Office Supplies					
186180 MULLER, SADIE ALEXANDRA 03/29/2019 REFUND JOSTENS 0 15.00 15.00 40 E 530 1040 05 0000 000 0000 000 0 Associated Student Body Fund/Expenditures/GENERAL 15.00 15.00 40 E 530 1040 05 0000 000 0000 000 0 Associated Student Body Fund/Expenditures/GENERAL 15.00 15.00 40 E 530 1040 05 0000 000 0000 000 0 Associated Student Body Fund/Expenditures/GENERAL 15.00 15.00 16.00 Rubble in the Valley Tournament Management and Tracker Fees/Justin Newby 40 E 530 2170 05 0000 000 0000 000 0 Associated Student Body Fund/Expenditures/WRESTLING 305.00 186183 OFFICE DEPOT INC 03/29/2019 279189970001 ASSACHHELIC 4521800192 50.60 82.08 0000 000 000 0000 0000 0000 0000	186179 MCMURTREY, ABIGAIL JUNE	03/29/2019 REFUND JOSTENS			
186180 MULLER, SADIE ALEXANDRA 40 E 530 1040 05 0000 000 0000 0000 0 Associated Student Body Fund/Expenditures/GENERAL 15.00 186181 MUNOZ, VANESSA NOEMI 03/29/2019 REFUND JOSTENS 0 15.00 40 E 530 1040 05 0000 000 0000 0000 0 Associated Student Body Fund/Expenditures/GENERAL 15.00 186182 NEWBY, JUSTIN 03/29/2019 148 Boys Wrestling 4521800240 Rubble in the Valley Tournament Management and Tracker Fees/Justin Newby 40 E 530 2170 05 0000 000 0000 0000 0 Associated Student Body Fund/Expenditures/WRESTLING 03/29/2019 279189970001 ASB/Athletic 4521800192 00 Student Body Fund/Expenditures/ATHLETIC GENE 279189971001 ASB/Athletic 4521800225 31.48 Office Supplies	40 E 530 1040 05 0000 000 0000 0000	0 0 Associated Student Body	y Fund/Expenditures/GENERAL	5.00	
186180 MULLER, SADIE ALEXANDRA 40 E 530 1040 05 0000 000 0000 0000 0 Associated Student Body Fund/Expenditures/GENERAL 15.00 186181 MUNOZ, VANESSA NOEMI 03/29/2019 REFUND JOSTENS 0 15.00 40 E 530 1040 05 0000 000 0000 0000 0 Associated Student Body Fund/Expenditures/GENERAL 15.00 186182 NEWBY, JUSTIN 03/29/2019 148 Boys Wrestling 4521800240 Rubble in the Valley Tournament Management and Tracker Fees/Justin Newby 40 E 530 2170 05 0000 000 0000 0000 0 Associated Student Body Fund/Expenditures/WRESTLING 03/29/2019 279189970001 ASB/Athletic 4521800192 00 Student Body Fund/Expenditures/ATHLETIC GENE 279189971001 ASB/Athletic 4521800225 31.48 Office Supplies		7000000		15.00	15.00
186181 MUNOZ, VANESSA NOEMI 03/29/2019 REFUND JOSTENS 0 15.00 40 E 530 1040 05 0000 000 0000 0000 0 Associated Student Body Fund/Expenditures/GENERAL 15.00 186182 NEWBY, JUSTIN 03/29/2019 148 Boys Wrestling 4521800240 305.00 Rubble in the Valley Tournament Management and Tracker Fees/Justin Newby 40 E 530 2170 05 0000 000 0000 0000 0 Associated Student Body Fund/Expenditures/WRESTLING 305.00 186183 OFFICE DEPOT INC 03/29/2019 279189970001 ASB/Athletic 4521800192 50.60 82.08 40 E 530 2004 05 0000 000 0000 0000 0 Associated Student Body Fund/Expenditures/ATHLETIC GENE 50.60 279189971001 ASB/Athletic 4521800225 31.48 Office Supplies	186180 MULLER, SADIE ALEXANDRA	03/29/2019 REFUND JOSTENS			
186181 MUNOZ, VANESSA NOEMI 03/29/2019 REFUND JOSTENS 15.00 186182 NEWBY, JUSTIN 03/29/2019 148 Boys Wrestling 4521800240 305.00 305.00 Rubble in the Valley Tournament Management and Tracker Fees/Justin Newby 40 E 530 2170 05 0000 000 0000 0000 0 Associated Student Body Fund/Expenditures/WRESTLING 305.00 186183 OFFICE DEPOT INC 03/29/2019 279189970001 ASB/Athletic 4521800192 50.60 82.08 40 E 530 2004 05 0000 000 0000 0000 0 Associated Student Body Fund/Expenditures/ATHLETIC GENE 50.60 279189971001 ASB/Athletic 4521800225 31.48 Office Supplies	40 E 530 1040 05 0000 000 0000 0000	W W ASSOCIATED Student Box	y - a.i.a, 2.i.p.o.i.a.		
40 E 530 1040 05 0000 000 0000 0000 0 Associated Student Body Fund/Expenditures/GENERAL 15.00 186182 NEWBY, JUSTIN 03/29/2019 148 Boys Wrestling 4521800240 305.00 Rubble in the Valley Tournament Management and Tracker Fees/Justin Newby 40 E 530 2170 05 0000 000 0000 0000 0 Associated Student Body Fund/Expenditures/WRESTLING 305.00 186183 OFFICE DEPOT INC 03/29/2019 279189970001 ASB/Athletic 4521800192 50.60 82.08 40 E 530 2004 05 0000 000 0000 0000 0 Associated Student Body Fund/Expenditures/ATHLETIC GENE 50.60 279189971001 ASB/Athletic 4521800225 31.48 Office Supplies	186181 MUNOZ, VANESSA NOEMI	03/29/2019 REFUND JOSTENS		15.00	15.00
186182 NEWBY, JUSTIN 03/29/2019 148 Rubble in the Valley Tournament Management and Tracker Fees/Justin Newby 40 E 530 2170 05 0000 000 0000 0000 0 Associated Student Body Fund/Expenditures/WRESTLING 305.00 186183 OFFICE DEPOT INC 03/29/2019 279189970001 ASB/Athletic 4521800192 Office Supplies 40 E 530 2004 05 0000 000 0000 0000 0 Associated Student Body Fund/Expenditures/ATHLETIC GENE 50.60 279189971001 ASB/Athletic 4521800225 31.48 Office Supplies			y Fund/Expenditures/GENERAL	15.00	
186182 NEWBY, JUSTIN 03/29/2019 148 Rubble in the Valley Tournament Management and Tracker Fees/Justin Newby 40 E 530 2170 05 0000 000 0000 0000 0 Associated Student Body Fund/Expenditures/WRESTLING 305.00 186183 OFFICE DEPOT INC 03/29/2019 279189970001 ASB/Athletic 4521800192 Office Supplies 40 E 530 2004 05 0000 000 0000 0000 0 Associated Student Body Fund/Expenditures/ATHLETIC GENE 50.60 279189971001 ASB/Athletic 4521800225 31.48 Office Supplies					205.00
Valley Tournament Management and Tracker Fees/Justin Newby 40 E 530 2170 05 0000 000 0000 0000 0 Associated Student Body Fund/Expenditures/WRESTLING 305.00 186183 OFFICE DEPOT INC 03/29/2019 279189970001 ASB/Athletic 4521800192 50.60 82.08 Office Supplies 40 E 530 2004 05 0000 000 0000 0000 0 Associated Student Body Fund/Expenditures/ATHLETIC GENE 50.60 279189971001 ASB/Athletic 4521800225 31.48 Office Supplies	186182 NEWBY, JUSTIN	03/29/2019 148	20,2	305.00	305.00
Management and Tracker Fees/Justin Newby 40 E 530 2170 05 0000 000 0000 0000 0 Associated Student Body Fund/Expenditures/WRESTLING 305.00 186183 OFFICE DEPOT INC 03/29/2019 279189970001 ASB/Athletic 4521800192 50.60 82.08 Office Supplies 40 E 530 2004 05 0000 000 0000 0000 0 Associated Student Body Fund/Expenditures/ATHLETIC GENE 50.60 279189971001 ASB/Athletic 4521800225 31.48 Office Supplies					
Tracker Fees/Justin Newby 40 E 530 2170 05 0000 000 0000 0000 0 Associated Student Body Fund/Expenditures/WRESTLING 186183 OFFICE DEPOT INC 03/29/2019 279189970001 ASB/Athletic 4521800192 50.60 82.08 Office Supplies 40 E 530 2004 05 0000 000 0000 0000 0 Associated Student Body Fund/Expenditures/ATHLETIC GENE 50.60 279189971001 ASB/Athletic 4521800225 31.48 Office Supplies			•		
40 E 530 2170 05 0000 000 0000 0 Associated Student Body Fund/Expenditures/WRESTLING 305.00 186183 OFFICE DEPOT INC 03/29/2019 279189970001 ASB/Athletic 4521800192 50.60 82.08 Office Supplies 40 E 530 2004 05 0000 000 0000 0000 0 Associated Student Body Fund/Expenditures/ATHLETIC GENE 50.60 279189971001 ASB/Athletic 4521800225 31.48 Office Supplies			•		
186183 OFFICE DEPOT INC 03/29/2019 279189970001 ASB/Athletic 4521800192 Office Supplies 40 E 530 2004 05 0000 000 0000 0 Associated Student Body Fund/Expenditures/ATHLETIC GENE 50.60 279189971001 ASB/Athletic 4521800225 Office Supplies Office Supplies			Fees/Justin Newby		
186183 OFFICE DEPOT INC 03/29/2019 2/91899/0001 Office Supplies 40 E 530 2004 05 0000 000 0000 0 Associated Student Body Fund/Expenditures/ATHLETIC GENE 279189971001 ASB/Athletic 4521800225 Office Supplies Office Supplies	40 E 530 2170 05 0000 000 0000 000	0 0 Associated Student Bod	y Fund/Expenditures/WRESTLING	305.00	
186183 OFFICE DEPOT INC 03/29/2019 2/91899/0001 Office Supplies 40 E 530 2004 05 0000 000 0000 0 Associated Student Body Fund/Expenditures/ATHLETIC GENE 279189971001 ASB/Athletic 4521800225 Office Supplies Office Supplies					22.22
40 E 530 2004 05 0000 000 0000 0 Associated Student Body Fund/Expenditures/ATHLETIC GENE 50.60 279189971001 ASB/Athletic 4521800225 31.48 Office Supplies	186183 OFFICE DEPOT INC	03/29/2019 279189970001		2 50.60	82.08
279189971001 ASB/Athletic 4521800225 31.48 Office Supplies		no o Table and Chudont Bod		50.60	
Office Supplies	40 E 530 2004 05 0000 000 0000 000	OU V ASSOCIATED STUDENT BOD	y tana, Expenditures, Alleria Gan.		
Office Supplies		279189971001	ASB/Athletic 452180022	5 31.48	
40 E 530 2004 05 0000 000 0000 0000 0 Associated Student Body Fund/Expenditures/ATHLETIC GENE 31.48			• •		
	40 E 530 2004 05 0000 000 0000 000	00 0 Associated Student Bod	ly Fund/Expenditures/ATHLETIC GEN	E 31.48	

Check Nbr Vendor Name	Check Date Invoice Number	Invoice Desc PC) Number	Invoice Amount	Check Amount
186184 OMNI CHEER	03/29/2019 P064909001018		0	916.86	916.86
40 E 530 4470 05 0000 000 0000 0000	O Associated Student Body	Fund/Expenditures/CHEERI	LEADING	995.71	
40 L 601 0000 00 0000 000 0000 0000				-78.85	
186185 PEPSI COLA YAKIMA	03/29/2019 010748810		0	65.16	65.16
40 E 530 2230 05 0000 000 0000 0000		Fund/Expenditures/SOFTB	ALL	65.16	
186186 PHE IMPREST FUND	03/29/2019 1169		0	2,336.48	2,336.48
40 E 530 6010 03 0000 000 0000 0000		/ Fund/Expenditures/CHARI	TABLE	2,336.48	
186187 PROSSER SCHOOL DIST #116	03/29/2019 123119 WHITSTRAN		0	60.00	100.60
40 E 530 1040 01 0000 000 0000 0000	O Associated Student Body	γ Fund/Expenditures/GENER	AL	60.00	
	FEB. VAN TRIPS 201		0		
40 E 530 1040 05 0000 000 0000 0000		y Fund/Expenditures/GENER		40.60	
186188 QUINONES, LIZETTE	03/29/2019 JOSTENS REFUND		0		15.00
40 E 530 1040 05 0000 000 0000 0000		y Fund/Expenditures/GENER		15.00	050 00
186189 RIDGEFIELD SCHOOL DISTRICT #1			0		250.00
40 E 530 2100 05 0000 000 0000 0000		y Fund/Expenditures/BASEB		250.00	5.00
186190 RODRIGUEZ CAUDILLO, FAITH MER	RA 03/29/2019 REFUND JOSTENS		C	5.00 5.00	5.00
40 E 530 1040 05 0000 000 0000 0000	0 Associated Student Bod	y Fund/Expenditures/GENER	AL	5.00	
186191 SALYERS-SMITH, KILA M.	03/29/2019 SUPPLIES 2019		(60.25	60.25
40 E 530 4645 05 0000 000 0000 0000	0 Associated Student Bod	y Fund/Expenditures/HISTC	RY CLUB	60.25	
10 11 530 1010 00 5500 550 550					
186192 SANDOVAL, PERLA	03/29/2019 REFUND JOSTENS		-	15.00	
40 E 530 1040 05 0000 000 0000 0000) () Associated Student Bod			15.00	
186193 SHINDIGZ	03/29/2019 219092170001	Basketball player 45 big head replacement	521800226	5 20.23	20.23
40 E 530 2004 05 0000 000 0000 0000	0 0 Associated Student Bod	ly Fund/Expenditures/ATHLE	TIC GENE	21.97	
40 L 601 0000 00 0000 000 0000 0000		ly Fund/Accounts Payable		-1.74	
186194 SKEEN, EMILY ELIZABETH	03/29/2019 REFUND JOSTENS			8.00	
40 E 530 1040 05 0000 000 0000 0000	0 0 Associated Student Boo	ly Fund/Expenditures/GENE		8.00	
186195 SKEEN, SHELBY LYNN	03/29/2019 REFUND JOSTENS	(07)		8.00 8.00	
40 E 530 1040 05 0000 000 0000 0000		dy Fund/Expenditures/GENE			
186196 SMITHYMAN, CASSANDRA LEE	03/29/2019 refund jostens	1/- 1/		5.00 5.00	
40 E 530 1040 05 0000 000 0000 000		dy Fund/Expenditures/GENE			
186197 STIERLE, PAUL	03/29/2019 3-19-2019	1 - 1/2 1/2 - 1		0 1,700.00 1,700.00	
40 E 530 1040 02 0000 000 0000 000	0 0 Associated Student Boo	ay runa/Expenditures/GENE	WT	1,700.00	
186198 TASTE OF HEAVEN BAKING LLC	03/29/2019 56044		75	1 57.00	57.00

Check Nbr Vendor Name	Check	Date Invoice Num	nber	Invoice Desc	PO Number	Invoice Amount	Check Amount
40 E 530 6100 05 0000 000 0000 0000	0	Associated Stude	ent Body I	Fund/Expenditures/SA	AUL HAAS	57.00	
186199 TEAM EXPRESS	03/29	/2019 INV00220753	36	Softball bags, balls, nets and helmets	4521800222	1,101.95	1,101.95
40 E 530 2230 05 0000 000 0000 0000	0	Associated Stude	ent Body	Fund/Expenditures/S	OFTBALL	1,196.72	
40 L 601 0000 00 0000 000 0000 0000				Fund/Accounts Payab		-94.77	
186200 THOMAS, BLAKE RYAN	03/29	/2019 REFUND JOST	TENS		0	15.00	15.00
40 E 530 1040 05 0000 000 0000 0000				Fund/Expenditures/G	ENERAL	15.00	
186201 TOBIN, CALLA AMARA	03/29	/2019 REFUND JOST	TENS		0	8.00	8.00
40 E 530 1040 05 0000 000 0000 0000				Fund/Expenditures/G	ENERAL	8.00	
186202 TRT PRINTED	03/29	2/2019 1328		Woosh tshirts	4521800239	130.32	1,053.42
40 E 530 4645 05 0000 000 0000 0000			ent Body	Fund/Expenditures/H	ISTORY CLUB	130.32	
		1329		Senior class	4521800241	923.10	
40 E 530 3019 05 0000 000 0000 0000	0	Associated Stud	ent Body	Fund/Expenditures/C	LASS OF 2019	923.10	
186203 URM CASH & CARRY-KENNEWICK	03/2	9/2019 3-0-303459)	Concession Supplies	4521800127	79.16	158.77
40 E 530 1200 05 0000 000 0000 0000	0	Associated Stud	lent Body	Fund/Expenditures/C	CONCESSIONS	79.16	
		3-0-312455		Student store supplies	4521800046		
40 E 530 4190 05 0000 000 0000 0000	0 0	Associated Stud	dent Body	Fund/Expenditures/S	SCHOOL STORE	79.61	
186204 VARGAS JR, FRANCISCO ANDRES	03/2	9/2019 REFUND JOS			O		15.00
40 E 530 1040 05 0000 000 0000 0000	0 0	Associated Stud	dent Body	Fund/Expenditures/0	GENERAL	15.00	100.00
186205 WAHSET DISTRICT #5	03/2	9/2019 MARCH 22-2	24	WAHSET Meet #1 camping fees, stalls, and shavings	4521800235	420.00	420.00
40 E 530 4420 05 0000 000 0000 000	0 0	Associated Stud	dent Body	Fund/Expenditures/	EQUESTRIAN TE	420.00	
186206 WASHINGTON FCCLA	03/2	9/2019 4523		WA-FCCLA State Leadership Conference	2421800033	1,333.00	1,333.00
40 E 530 4160 04 0000 000 0000 000	0 0	Associated Stud	dent Body	Fund/Expenditures/	FCCLA	1,333.00	
186207 WATHEN, JOSEPH MICHAEL 40 E 530 1040 05 0000 000 0000 000		9/2019 REFUND JOS		Fund/Expenditures/		15.00 15.00	
40 5 330 1040 03 0000 000 0000 000	- •		-				
186208 WHITSTRAN ELEM IMPREST FUND 40 E 530 2120 01 0000 000 0000 000		29/2019 1193 Associated Stu	dent Body	Fund/Expenditures/		500.00	
		1194				0 347.00	

Check Nbr Vendor Name	Check Date Invoice Number	Invoice Desc	PO Number Invo	oice Amount	Check Amount
40 E 530 3150 01 0000 000 0000 0000) Associated Student Body	/ Fund/Expenditures/	FIFTH-BELL	347.00	
186209 ZAG VOLLEYBALL CAMPS	03/29/2019 2019 DEPOSIT	Volleyball Gonzaga Camp	4521800219	700.00	700.00
40 E 530 2240 05 0000 000 0000 0000	0 Associated Student Body	, ,	VOLLEYBALL	700.00	
		61 Computer	Check(s) For a To	tal of	37,119.54

05.19.02.00.00-11.7-010020

The following vouchers, as audited and certified by the Auditing Officer as required by RCW 42.24.080, and those expense reimbursement claims certified as required by RCW 42.24.090, are approved for payment. Those payments have been recorded on this listing which has been made available to the board.

As of March 26, 2019, the board, by a approves payments, totaling \$433,861.38. The payments are further identified in this document.

Total by Payment Type for Cash Account, TVF WARRANTS PAYABLE: Warrant Numbers 2009 through 2010, totaling \$433,861.38

Secretary	Board Member	
Board Member	Board Member	
Board Member	Board Member	
Check Nbr Vendor Name	Check Date	Check Amount
2009 BRYSON SALES & SERVICE 2010 FOSTER PEPPER PLLC	03/29/2019 03/29/2019	431,361.38
2 Computer Check(s)	For a Total of	433,861.38

Check Nbr Vendor Name	Check Date Invoice Number	Invoice Desc PO Number	Invoice Amount	Check Amount
2009 BRYSON SALES & SERVICE	03/29/2019 4224	Blue Bird Front 7301800007 Engine School Bus	135,458.96	431,361.38
90 E 530 0000 33 0000 000 0000 0000	O Transportation Vehicle	Fund/Expenditures/Unassigned	135,458.96	
	4225	Blue Bird Front 7301800007 Engine School Bus	135,458.96	
90 E 530 0000 33 0000 000 0000 0000	O Transportation Vehicle	Fund/Expenditures/Unassigned	135,458.96	
	4295	Blue Bird Rear 7301800006 Engine Trip Bus	160,443.46	
90 E 530 0000 33 0000 000 0000 0000	0 Transportation Vehicle	Fund/Expenditures/Unassigned	160,443.46	
2010 FOSTER PEPPER PLLC 90 E 530 0000 33 0000 000 0000 0000	03/29/2019 77939-9 0 Transportation Vehicle	0 Fund/Expenditures/Unassigned	2,500.00	2,500.00
	2	Computer Check(s) For	a Total of	433,861.38

TO: Board of Directors

SUBJECT: District Instructional Materials Committee Membership

AGENDA: ACTION ITEM

DATE: March 26, 2019

PREPARED BY: Deanna Flores, Assistant Superintendent

Background

The District Instructional Materials Committee is the body that makes core instructional material adoption recommendations. This committee is essential in approving new instruction programs and courses.

As part of the Instructional Material Adoption procedure, the school board must approve the committee membership.

Deanna Flores	Chair
Tammy Feakin	Secretary
Sally Juzeler	Principal – Elementary
Kevin Gilman	Principal – Elementary
Kevin Lusk	Principal – Secondary
Pauline Shenyer	Instructional Coach
Connie Hachtel	Instructional Coach
Leonor de Maldonado	Program Director – Migrant/Bilingual
Syndi Duehn	Program Director – Special Education
Amy Beightol	Teacher
Maresa Fajardo	Teacher
Jessie Wilson	Teacher
Dean Smith	Teacher
Carla Wyatt	Teacher
Kasey Blair	Teacher
Michelle Hall	Teacher
Haley Greene	Parent
Jani Andrews	Parent
Bridget Soto	Parent

Recommendation:

It is recommended that the Board of Directors consider approval of the District Instructional Materials Committee members.

TO:

Board of Directors

SUBJECT:

Amendment of Policy No. 4213: School District

Firearms and Use of Force - SECOND READING

AGENDA:

Action

DATE:

March 26, 2019

PREPARED BY:

Mr. Matt Ellis, Superintendent

Background

At the February 19, 2019 Special Board Meeting, Policy No.4213: School District Firearms and Use of Force was presented to the Board for First Reading. At that meeting, I discussed a suggestion from a staff member about removing some of the procedural language in the policy and moving it to the procedure. My recommendation is to not make this change and leave the policy unchanged.

The policy is being brought back for Second Reading and adoption.

Recommendation

It is recommended that the Board of Directors take action to approve the Second Reading of Policy No. 4213: School District Firearms and Use of Force, as amended.

School District Firearms and Use of Force

It is the intent of the Prosser School District to provide a safe, disciplined and drug free school environment for all who visit and occupy our buildings. In order to strengthen the District's efforts to increase safety and security, the Superintendent will develop procedures to implement policy to provide guidance to security personnel and general school staff regarding use of force and when force may be used.

Prosser School District staff SHALL be in compliance with Washington State Law in regard to the use of force and deadly force. All staff shall adhere to RCW 9A.16.040 when applying force that could be potentially deadly.

General Staff

Prosser School District staff shall be authorized under the direction of the current school Superintendent, to use any force necessary with any weapon of opportunity based on Gap Training, to include issued bats as trained, to protect students, staff or any other persons where there is an immediate threat of great personal injury or death while on Prosser School District property. The use of the issued bats or any other weapon of opportunity SHALL be used as a last resort and only for the protection of staff, students or anyone else on the Prosser School District property.

Security Officers

Additional measures will be set in place to allow school security officers engaged in school security activities as stated in RCW 9.41.280, to carry concealed firearms.

USE of FORCE BY SECURITY OFFICER/S

The firearm/use of force policy and procedure will be reviewed with security staff. Security staff will acknowledge the review at each firearms/use of force training.

The school district recognizes that school security officers may be confronted with circumstances where control must be exercised to restrain individuals who pose harm to themselves or others, to quell disturbances or to effect protective custody detainment. In most circumstances the decision to use physical force to gain compliance, will follow verbal persuasion, advisement or warning. This policy is intended to guide school security officers in their decision to use reasonable force and to consider alternative methods in the application of that force. The reasonableness of the force applied shall be evaluated against the facts and collective knowledge available to the officer at the time the force is applied.

All school staff including security officers, upon arrival of law enforcement, shall follow the instruction of said law enforcement while at the scene, whether to cease and desist with the current security functions or to assist in a security capacity as directed by the officer(s) on scene.

WHEN FORCE MAY BE USED

Physical force is necessary when the security personnel can articulate a threat to self or others

where lower level means of defense, restraint, removal or disarmament would likely be ineffective "OR" after such other means have been attempted and were ineffective.

In determining whether the use of physical force is reasonable and necessary, all circumstances shall be considered, including without limitation the student's or person's age, physical strength, size, sex, maturity and previous history, the seriousness of the problem and the threat posed by the student or person and the availability and use of other means of defense, restraint, removal or disarmament not involving the use of physical force. When physical force is no longer necessary, it should be discontinued.

Examples of force that could be reasonable and necessary include, but are not limited to the following.

- Using reasonable and necessary force to quell a disturbance or prevent an act that threatens physical injury;
- Using reasonable and necessary force to obtain possession of a weapon or other dangerous object within a student's or person's control;
- Using reasonable and necessary force for the purpose of self-defense or the defense of others;
- Using reasonable and necessary force to remove a disruptive student or person from a classroom or school premises, motor vehicle or school bus or from school-sponsored activities;
- Using reasonable and necessary force to prevent student or person from inflicting harm to himself or herself;
- Using reasonable and necessary force on any person to protect the safety of others;
- Using incidental, minor or reasonable physical contact designed to maintain order and control, protect or defend.

References: RCW 9.41.280

Adopted: September 17, 2013

Amended: November 5, 2013, August 15, 2017

School District Firearms and Use of Force

Establishment of a School Safety and Security Advisory Committee

The school district will establish a school safety advisory committee to assist the school district in the operation of school safety and security activities. This committee shall represent various agencies or individuals considered to be subject matter experts in the field of school and community safety and security. The membership may consist of the following but not necessarily limited to: Law enforcement, school safety and security, school security officer, key school personnel, fire service, emergency management, the District's insurance carrier, District legal counsel and a parent representative. The School Safety and Security Advisory Committee shall make an annual report to the Board of Directors at the appropriate time for budgetary considerations.

DEFINITION OF TERMS:

Reasonable: Needed, necessary or justified when evaluated against all facts and circumstances.

<u>Necessary</u>: No reasonably effective alternative to the use of force appeared to exist and that the amount of force used was reasonable to affect the lawful purpose intended.

<u>Deadly Force</u>: The intentional application of force through the use of firearms or any other means reasonably likely to cause death or serious physical injury.

<u>School Property</u>: All property owned and operated by the school district. It may also include, by definition, school activities that are sponsored by the school district and held off campus in a neutral location.

Physical Force: Intentional application of force through the use of physical contact. This includes counter joints, hitting, kicking or any other use of force that results in injury or complaint of injury. This does not include escorting techniques, not amounting to the conditions above.

Bodily Injury/Harm: Physical pain or injury or an impairment of physical condition.

Great Bodily Harm: Bodily injury which creates the probability of death or causes significant serious permanent disfigurement or loss or impairment of any part of organ.

<u>Deadly Weapon</u>: Any explosive, firearm (loaded or unloaded), any other instrument, device, article or substance, including vehicles, which under circumstances of its use, is readily capable of causing death or substantial bodily harm.

<u>School Security Officer</u>: An employee of Prosser School District who has been designated and trained to provide safety and security.

PROCEDURES FOR GENERAL STAFF:

It is the intent of Prosser School District to train all staff in the Active Shooter/Critical Incident Response training for the purpose of immediate protection of students, staff or any persons on school property during an event of any kind that jeopardizes the safety of any persons on school property whether by human or animal.

Page 1 of 6

Any person employed by or in a volunteer status with the Prosser School District and who have been trained in the Active Shooter/Critical Incident Response training shall adhere to training given and applicable Washington State Law in regard to the use of force on school district property.

The Prosser School District shall purchase and supply T-ball bats, to be located throughout the school district at the discretion of the Superintendent, a bat similar to what the staff trained on for the sole purpose of defending students, staff and other persons on school property in the event of a potentially deadly threat to staff, students or anyone on school property.

The exact location of the T-ball bats will be left to the discretion of the individual school administrators and in compliance with the District Superintendent and should be kept easily accessible.

The issued T-ball bats shall stay on Prosser School District property at all times unless authorized by the current Superintendent. At no time will the issued T-ball bats be used for sporting events, games or any other event other than what they are intended for in training unless authorized by the Prosser School District Superintendent.

The Prosser School District will provide annual GAP training for employees and substitutes.

PROCEDURES FOR SECURITY OFFICER/S:

PERSONS and QUALIFICATIONS:

Retired or former law enforcement personnel in good standing with their previous law enforcement agency. Per RCW 9.41.060, law enforcement officers retired from service that possess a retired deputy sheriff or retired police officer identification card from a law enforcement agency within Washington State, shall be exempt from the concealed pistol licensing requirements of this state. Former law enforcement personnel in good standing, who are not eligible for the above exemption, and hired by the school district where part of their job function will be carrying a concealed firearm, shall be in possession of a valid concealed pistol license issued by a municipal police department or sheriff's office.

GUIDELINES FOR THE USE OF PHYSICAL FORCE

The State of Washington has identified and labeled several levels of force that a regular law enforcement officer may use and has categorized several control techniques into each level of force. Since school security officers are considered persons of authority within the school setting, SSO's will follow similar guidelines for the use of force continuum as regular law enforcement officers. The categories and use of force guidelines are as follows:

Levels:

Officer Presence: The mere presence of a school security officer is often enough to calm a tense situation or deter unwanted activity.

Verbal Communication: The use of verbal skills, to include commands, can achieve the desired results in most situations. Proper communication can de-escalate a tense situation

and deter the need for a physical intervention. Use of force beyond officer presence and communication must be justified.

Physical Intervention: Situations arise where words alone do not resolve a conflict. Physical force/bare hands contact to guide, direct, hold, restrain or defend are necessary at this level. Defensive tactic holds may be applied to restrain aggressive individuals. Restraints may be applied to person(s) who are aggressive, pose an imminent threat or are believed to have committed a crime that the level of offense dictates the need for restraints prior to an arrest by law enforcement.

Deadly Force: Use of deadly force must be justified - RCW 9A.16.040. When you are in immediate fear of death or serious physical harm to yourself or others you are justified to use deadly force. Deadly force can be applied by any means available including, but not limited to, hands, impact tools or firearm.

Legal References: Chapter RCW 9A.16, WAC 392-400-235

Use of Force Requires a Report:

Any use of force that requires the security officer or staff member to place hands upon a student, adult or other person, will require a written report to be submitted to the District Superintendent or their designee. Any use of force that results in a known injury to any person shall require a report to be made and mandatory notification of law enforcement for investigation.

Caring for Injured Due to Use of Force:

Any use of force by school security officers, engaged in school security activities, which results in injury, will require a request for immediate medical attention. This will cause a report to be made and law enforcement may be called for investigation depending upon the severity of the injury.

Standard Issue Equipment:

All security personnel will be supplied with the following standard tools and equipment to be used in carrying out their security functions:

- a. Ballistics vest + plate
- b. Tactical flashlight
- Identification badge and vest
- d. District communication radio
- e. Gun safe
- Handcuffs

Authorized Firearms:

Handguns:

Security officers will be required to carry a concealed pistol as their primary weapon. Any pistol purchased by the officer or member for the purpose of concealing in their security role must be approved by the District. It will be placed in the employee's name by a licensed firearms dealer and shall remain the property of the officer or member. The cost of the pistol

and holster will be reimbursed by the District as part of an equipment stipend. The pistol shall meet the following descriptive qualities: Double action revolver, single or double action semi-automatic pistol, with a barrel length of not less than 2 ½ and no longer than 6. All pistols shall have a minimum 5 round capacity but shall not exceed capacities limited by current Washington State Law. Ported barrels shall not be authorized.

Support Firearms: Security personnel who have received specialized training and qualification may possess authorized support firearms. These firearms shall be of high quality and of reputable firearms manufacturer and be one of the following calibers: 223 / 5.56 rifle cartridge or 9mm. There is no limit to the capacity of the magazine so long as the operator of the firearm is in compliance with current Washington State law. As these are support weapons, storage shall be maintained in a secured gun safe and shall be accessed only by certified personnel.

Authorized Ammunition:

All ammunition for authorized firearms shall be determined and provided by the District's designated firearms instructor. Duty ammunition shall meet descriptive qualities such as, but not limited to, factory new hollow point and/or frangible ammunition designed for lower chamber pressures and limited penetration.

Full metal jacketed and reloaded ammunition will be allowed for training purposes only.

Any violation of the listed firearms policy will result in disciplinary action and possibly removal of the armed security position at the discretion of the Superintendent or authorized designee.

Storage and/or Transportation of Firearms:

A school security officer engaged in school security activities who has been approved to carry firearms will transport their weapons to and from home and school. Transportation and carrying of firearms will be done in accordance with current state law.

Firearms Training and Qualification:

All employees hired to carry a firearm, SHALL pass a 40 hour firearms training course, taught by a qualified/certified firearms instructor and must qualify with the firearm issued or selected. All staff qualified to carry firearms SHALL have a minimum 4-hour refresher course per quarter, taught by a qualified firearms instructor.

The weapons qualification is done by weapons platform in three categories: Striker fired, Single action only (1911 style platform) and revolver. Once qualified on one platform, that employee is qualified on any firearm in that category so long as the firearm and ammunition meets the requirements listed above.

The 40 hour firearms training course must cover basic firearms safety rules and the safe handling/carrying of semi-automatic handguns. This training will consist of approximately 20 hours of classroom material, weapons nomenclature, force on force training using SIRT training pistols, weapons trapping/disarming, room entries, Gap training, legal

liability and R.C.W's, concealed carry and all aspects of the small concealable semi-auto and revolver type handguns. The classroom training must include specific mental preparation and thought processes for being armed in the school environment. The training will include approximately 20 hours of live fire training on paper and steel targets at varying distances in real world scenarios and integrating tactical movements, triangulation sighting system, marksmanship and CQB (close quarters combat) training. Mental and physical preparation for a deadly force encounter in the school environment must be at the core of all training elements.

The qualification will consist of 50 rounds from distances of 25 feet, moving to approximately 3 feet testing the student's ability to fire their weapons under stress, striking the body in the upper thorax for maximum incapacitation from various distances, but more importantly, teaches the student when not to shoot under the same stress. Various shooting positions will include movement upon shooting to maximize the reality of the situation. Proper grip, stance, hit ratio and shooting platform must be observed and all students are required to meet the minimum qualification of all 50 rounds within the 8-1/2" x 11" silhouette to successfully complete the qualification. A single round missed is a fail of the qualification.

If an employee is under disciplinary actions by the school district and or Superintendent and is removed from the firearms program, the employee SHALL cease to carry a firearm on school property until further notice by the current Superintendent. The employee SHALL be subject to current state laws regarding the carrying of firearms on school property and can be charged with a crime if he/she carries a firearm on the Prosser School District property without the expressed permission of the current Superintendent and or authorized administration.

Firearms training and qualification records, along with use of force training records, shall be kept on file with the District office. Any security officer who fails to demonstrate an understanding of the use of force policy or who fails to qualify with their firearm, shall be required to undergo remedial training and re-qualification at the discretion of the Superintendent. Failure to maintain proficiency in any aspect of the policy is adequate grounds for dismissal by the Superintendent.

Care and Maintenance of Firearms:

School security officers will be personally responsible to maintain the firearm's working integrity and maintenance. Firearms will be inspected for functionality and safety at each qualification.

Authorized Concealed Carry Requirements:

- 1. All security personnel SHALL carry their firearms concealed at all times.
- 2. The firearms SHALL be carried in a manner consistent with the required training and completely out of sight from the public view.
- 3. The firearm SHALL be carried on his/her person at all times. At no time will the firearm be left unattended or in a manner that could jeopardize the safety of the public, students or school staff.
- 4. All firearms SHALL be carried in a holster that either has level one, two or three retention capabilities or tension/friction grip.

- 5. The security personnel shall at no time, draw their firearm, un-holster the firearm, display the firearm or brandish the firearm without due cause unless in a training environment or if there is need to draw the firearms to protect the life of the security personnel or the lives of others.
- 6. All security personnel will at all times, adhere to ALL firearms safety rules learned in the firearms course. Keep finger off trigger until ready to shoot. Never point at anything you're not willing to destroy. Treat every firearm as if loaded. Always know your backstop, or what's behind your target.
- 7. All security personnel will be required to carry at least one loaded spare magazine for the semi auto pistols or at least one loaded speed loader for those that will carry a revolver. The location of the spare magazine or speed loader will be left to the discretion of the individual; however, must be carried on their person and out of sight from the public view. Additional ammunition and or magazines/speed loaders can be stored on school property but must be in a secured, locked location, inaccessible to the public or any of the school children.
- 8. No purses, bags, satchels, backpacks or any other separate article of clothing will be allowed for concealed carry. The firearm SHALL be carried on his/her person secured at all times. The only exception will be a "fanny pack" or "hip pack" style pouch that can be securely fastened around the waist with a clasp or lock that holds the belt into place. It must be specifically designed to hold a firearm and SHALL be in a closed position at all times.



Implemented with adoption of policy on 9/17/13. Amended policy on 3/9/2017. Amended policy and procedure on 8/15/17

TO:

Board of Directors

SUBJECT:

Policy No. 3206: Sexual Harassment of Students

Prohibited - SECOND READING

AGENDA:

Action

DATE:

March 26, 2019

PREPARED BY:

Deanna Flores, Assistant Superintendent

Background

At the March 19, 2019 Special Board Meeting, Policy No.3206: Sexual Harassment of Students Prohibited was presented to the Board for First Reading. It is being brought back for Second Reading and adoption.

Recommendation:

It is recommended that the Board of Directors approve Policy No. 3206: Sexual Harassment of Students Prohibited.

Sexual Harassment of Students Prohibited

This district is committed to a positive and productive education free from discrimination, including sexual harassment. This commitment extends to all students involved in academic, educational, extracurricular, athletic, and other programs or activities of the school, whether that program or activity is in a school facility, on school transportation or at a class or school training held elsewhere.

Definitions

For purposes of this policy, sexual harassment means unwelcome conduct or communication of a sexual nature. Sexual harassment can occur adult to student, student to student or can be carried out by a group of students or adults and will be investigated by the District even if the alleged harasser is not a part of the school staff or student body. The district prohibits sexual harassment of students by other students, employees or third parties involved in school district activities.

Under federal and state law, the term "sexual harassment" may include

- acts of sexual violence;
- unwelcome sexual or gender-directed conduct or communication that interferes with an individual's educational performance or creates an intimidating, hostile, or offensive environment;
- unwelcome sexual advances;
- · unwelcome requests for sexual favors;
- sexual demands when submission is a stated or implied condition of obtaining an educational benefit;
- sexual demands where submission or rejection is a factor in an academic, or other schoolrelated decision affecting an individual.

A "hostile environment" has been created for a student when sexual harassment is sufficiently serious to interfere with or limit the student's ability to participate in or benefit from the school's program. The more severe the conduct, the less need there is to demonstrate a repetitive series of incidents. In fact, a single or isolated incident of sexual harassment may create a hostile environment if the incident is sufficiently severe, violent, or egregious.

Investigation and Response

If the district knows, or reasonably should know, that sexual harassment has created a hostile environment, it will promptly investigate to determine what occurred and take appropriate steps to resolve the situation. If an investigation reveals that sexual harassment has created a hostile environment, the district will take prompt and effective steps reasonably calculated to end the sexual harassment, eliminate the hostile environment, prevent its recurrence and as appropriate, remedy its effects. The district will take prompt, equitable and remedial action within its authority on reports, complaints and grievances alleging sexual harassment that come to the attention of the district, either formally or informally. The district will take these steps every time a complaint, alleging sexual harassment comes to the attention of the district, either formally or informally.

Allegations of criminal misconduct will be reported to law enforcement and suspected child abuse will be reported to law enforcement or Child Protective Services. Regardless of whether the misconduct is reported to law enforcement, school staff will promptly investigate to determine what occurred and take appropriate steps to resolve the situation, to the extent that such investigation does not interfere with an ongoing criminal investigation. A criminal investigation does not relieve the district of its independent obligation to investigate and resolve sexual harassment.

Engaging in sexual harassment will result in appropriate discipline or other appropriate sanctions against offending students, staff or other third parties involved in school district activities. Anyone else who engages in sexual harassment on school property or at school activities will have their access to school property and activities restricted, as appropriate.

Retaliation and False Allegations

Retaliation against any person who makes or is a witness in a sexual harassment complaint is prohibited and will result in appropriate discipline. The district will take appropriate actions to protect involved persons from retaliation.

It is a violation of this policy to knowingly report false allegations of sexual harassment. Persons found to knowingly report or corroborate false allegations will be subject to appropriate discipline.

Staff Responsibilities

The superintendent will develop and implement formal and informal procedures for receiving, investigating and resolving complaints or reports of sexual harassment. The procedures will include reasonable and prompt time lines and delineate staff responsibilities under this policy.

Any school employee who witnesses sexual harassment or receives a report, informal complaint, or written complaint about sexual harassment is responsible for informing the district Title IX or Civil Rights Compliance Coordinator. All staff are also responsible for directing complainants to the formal complaint process.

Reports of discrimination and discriminatory harassment will be referred to the district's Title IX/Civil Rights Compliance Coordinator. Reports of disability discrimination or harassment will be referred to the district's Section 504 Coordinator.

Notice and Training

The superintendent will develop procedures to provide age-appropriate information and education to district staff, students, parents and volunteers regarding this policy and the recognition and prevention of sexual harassment. At a minimum sexual harassment recognition and prevention and the elements of this policy will be included in staff, student and regular volunteer orientation. This policy and the procedure, which includes the complaint process, will be posted in each district building in a place available to staff, students, parents, volunteers and visitors. Information about the policy and procedure will be clearly stated and conspicuously posted throughout each school building, provided to each employee and reproduced in each student, staff, volunteer and parent handbook. Such notices will identify the District's Title IX

coordinator and provide contact information, including the coordinator's email address.

Policy Review

The superintendent will make an annual report to the board reviewing the use and efficacy of this policy and related procedures. Recommendations for changes to this policy, if applicable, will be included in the report. The superintendent is encouraged to involve staff, students, volunteers and parents in the review process.

Cross References:

3207 - Prohibition of Harassment, Intimidation and Bullying

3210 - Nondiscrimination 3211 - Transgender Students

3240 - Student Conduct Expectations and Reasonable Sanctions

3241 - Classroom Management, Discipline and Corrective

Action

5010 - Nondiscrimination and Affirmative Action
 5011 - Sexual Harassment of District Staff Prohibited

Legal References:

20 U.S.C. 1681-1688

WAC 392-190-058 Sexual harassment

RCW 28A.640.020 Regulations, guidelines to eliminate discrimination — Scope — Sexual harassment policies

TO: Board of Directors

SUBJECT: 2018-2019 Boys and Girls Club of Benton and Franklin Counties

Teen Recreational Services Agreement.

AGENDA: Action Item

DATE: March 26, 2019

PREPARED BY: Deanna Flores, Assistant Superintendent

Background

The Boys and Girls Club of Benton and Franklin Counties is losing their current location for their Prosser Teen Center. The Prosser School District would like to enter into an agreement for their use of the White Church for secondary students as a Teen Center. The Teen Center would be operated by The Boys and Girls Club on a year-round basis to provide programming for middle school and high school students in Prosser School District.

Recommendation:

It is recommended that the Board of Directors approve the of Boys and Girls Club of Benton and Franklin Counties Teen Recreational Services agreement.

TO: Board of Directors

SUBJECT: Out-of-State Travel: AVID 9 Class to University of

Idaho

AGENDA: Action

DATE: March 26, 2019

PREPARED BY: Deanna Flores, Assistant Superintendent

Clare Padelford, PHS AVID Site Coordinator

Background:

Prosser High School's AVID (Advancement Via Individual Determination) 9 class would like to attend the University of Idaho's *Sneak Peek Day* on April 19, 2019. The AVID classes visit one to two college campuses a year and this is the only visit this group will have this year. Students will leave PHS at 4:30 a.m. and return around 7:00 p.m. The agenda for the event is attached. This will be funded through AVID.

Recommendation:

It is recommended the Board of Directors approve the out-of-state travel request for the AVID 9 class to travel to the University of Idaho.

Friday, April 19

8-9 a.m. | Event Check-In Pitman Center Lobby

8:30-9 a.m. | Early Bird Campus Tours

Pitman Center Lobby

Tours depart every 15 minutes. Last tour leaves at 9 a.m.

8:30-10:30 a.m. | Academic & Resource Fair

Pitman Center Vandal Ballroom

- Grab a cup of coffee and a bite to eat and browse the fair.
- College and department representatives will be on hand to answer questions about our programs and services.

10:30 a.m. | Welcome

Pitman Center International Ballroom

Let us formally welcome you to campus.

10:45 a.m. | Admissions & Financing College

Pitman Center International Ballroom

Learn all about your future at the University of Idaho and gain valuable information about preparing to pay for college.

11:30 a.m.-1 p.m. | Lunch Break

The Hub or Idaho Commons Food Court

Take a break and enjoy lunch on us. Eat where our students eat and choose from one of the locations in the Idaho Commons or The Hub in the Wallace Residence Center.

11:30 a.m.-1 p.m. | Student Recreation Center Tours

Student Recreation Tours

 Explore our 80,000 square foot student fitness center complete with our own climbing center.

11:30 a.m.-1 p.m. | VandalStore Shopping

VandalStore

Do some shopping at the VandalStore and get your Silver and Gold on!

1-1:30 p.m. | Information Session I

Idaho Commons

1:45-2:15 p.m. | Information Session II Idaho Commons

2-4 p.m. | Tours Idaho Commons Plaza

- Tours depart every 30 minutes. Last tour departs at 4 p.m.
- Campus This 60-minute walking tour will highlight the great spots on our beautiful campus.
- Residence Hall Check out all our residence hall options for incoming students.
- Student Recreation Center Come see our 80,000 square foot student fitness center complete with our own climbing center.