

District Report Card 2019-2020 314 Longhorn Drive | Viola, AR 72583 870-458-2323

Superintendent John May





The Purpose of the Report Card

The Report Card is a comprehensive report of state and federal accountability and additional reporting requirements. The Report Card is comprised of the School Report Card (state and federal reporting), ESSA School Index (federal accountability), Discipline Act 1015 of 2017 (state reporting), and Waivers. All stakeholders have access to aggregate data, data disaggregated by subgroups and grade levels (where applicable), and comparisons of schools, district, and state. The ESSA law in Section 1111(h)(1)(C)(i) requires states to report, "A clear and concise description of the State's accountability system. The State Accountability System empowers the State and public school districts to assess the effectiveness of student-focused education using multiple factors, measures, and indicators of student achievement and school quality, rather than relying solely on an annual statewide assessment. Stakeholders are encouraged to examine the Report Card and engage in communication with local schools and district.

Overview of the State's accountability system under Title I

Arkansas' ESSA plan was approved January 18, 2018. In this plan, Arkansas utilizes a summative (one final score) accountability system based on the following indicators: weighted achievement, value-added growth and English learner progress toward English language proficiency, cohort graduation rates, and school quality and student success. Arkansas's system is known as the ESSA School Index. As per stakeholder request, the indicators are weighted as noted in https://dese.ade.arkansas.gov/Files/20201126143234_What_is_the_ESSA_School_Index.pdf (https://dese.ade.arkansas.gov/Files/20201126143234_What_is_the_ESSA_School Index.pdf) The full ESSA School Index. pdf (https://dese.ade.arkansas.gov/Files/20201126143234_What_is_the_ESSA_School_Index.pdf) The full ESSA School Index.pdf (https://dese.ade.arkansas.gov/Files/20201126143234_What_is_the_ESSA_School_Index

Reporting the N-Size and Subgroup Membership

The ESSA law in Section 1111(h)(1)(C)(i)(l); seeks to determine how many students must be in a group for the data to be used for accountability. Arkansas uses an n size of 15 students to identify student subgroups. This means a school must have a minimum of 15 students in a subgroup to be held accountable for that subgroup. Arkansas reports on six subgroups of students including Black/African American, Hispanic/Latino, White, English Learners, Low-Income, and Special Education as required under federal requirements of Every Student Succeeds Act (ESSA). Arkansas will also report on additional subgroups of students including Gifted and Talented, Military Dependents, Foster, Homeless, and former English Learners in the School Report Card. The ESSA School Index identifies scores for each of the six subgroups of students. The scores for these subgroups of students are available under the School Report and on the ESSA School Index Report under the Reports tab.

Arkansas is committed to student privacy therefore n size of 10 is used for reporting. "N<10" is shown instead of a value if there are fewer than ten students in a subgroup. "RV" is Restricted Value. "RV" is used instead of a value so that information identifiable for individual students will not be shown.

How does the state differentiate to support public schools?

Arkansas is committed to supporting local education agencies to ensure all students are college, career and community ready. Arkansas's approved ESSA plan explains that in addition to supporting all districts and schools, the state will also differentiate support to schools in need of comprehensive support and improvement and schools in need of targeted support and improvement.

Arkansas offers support to schools that are in need of support for consistently underperforming subgroups.

The ESSA law in Section 1111 (h)(1)(C)(i)(IV)(cc) requires states to define consistently underperforming subgroup, as any subgroup, pursuant to ESEA Section 1111(C)(3), in any school that scores at or below the bottom one percent in each of the three prior years. Effective 2018-2019 and annually thereafter, Arkansas will identify schools with one or more subgroups that meet the above definition of consistently underperforming for Targeted Support and Improvement. In addition, ADE provides a statistical report annually that is posted on the Informational Documents webpage under the column Business Rules and Statistics on the ADE website at https://dese.ade.arkansas.gov/Offices/public-school-accountability/every-student-succeeds-act-essa/-informational-documents (https://dese.ade.arkansas.gov/Offices/public-school-accountability/every-student-succeeds-act-essa/-informational-documents).

Arkansas Identifies schools in need of comprehensive support and improvement (CSI).

The ESSA law in Section 1111 (h)(1)(C)(i)(IV)(dd) requires states to identify schools for comprehensive support and Improvement (CSI). (1) All schools will be assigned to one of three grade spans based on each school's grade configuration. (2) Schools receiving Title I, Part A funds will be ranked by ESSA School Index score within their respective grade span. (3) Schools receiving Title I, Part A funds with ESSA School Index scores at or below the ESSA School Index score of the lowest five percent in each grade span will be identified as in need of comprehensive support and improvement. (4) Arkansas will identify schools in need of comprehensive support and improvement in 2018-2019 and every three years thereafter.

Arkansas Identified schools can exit from comprehensive support and improvement.



2019-2020 LEA# 2503000

Section 1111 (h)(1)(C)(i)(VI) of the ESSA Law examines how identified schools can exit from comprehensive support and improvement. Arkansas exit criteria requires a school identified in need of comprehensive support and improvement to demonstrate continued progress by exhibiting an upward trend on the ESSA School Index for two or more years and meet or exceed the ESSA School Index score that initially led to identification (the 5% cut score). High schools will be exited from comprehensive support and improvement services after three years if the schools' four-year Adjusted Cohort Graduation Rate is greater than 66.667 percent.

Arkansas schools that have been identified as additional targeted support schools can exit.

Beginning in 2018-2019 (and every three years thereafter), schools will be identified in need of additional targeted support. Arkansas's exit criteria requires the school to demonstrate continued progress by exhibiting an upward trend on the ESSA School Index for two or more years for each identified subgroup of students and meet or exceed the ESSA School Index score that initially led to identification (the 5% cut score).



MODULE: Achi	ievement																	
										8-2019					201	9-2020		
	% Tested 2019-2020	In Need of Support	Close	Ready	Exceeding	Ready or Exceeding	In Need of Support	Close	Ready	Exceeding	Ready or Exceeding	State Avg Ready or Exceeding	In Need of Support	Close	Ready	Exceeding	Ready or Exceeding	State Avg Ready or Exceeding
All Grades All S		eading																
All Students Percentage of Students	cv						22.07	27.03	30.63	20.27	50.90	41.27	cv	cv	cv	cv	cv	cv
3rd Grade Engl	lish Langua	age Arts (ELA	١)															
All Students Percentage of Students	cv	RV	RV	30.00	30.00	60.00	RV	RV	24.00	40.00	64.00	41.00	cv	cv	cv	cv	cv	cv
All Students Numb Students	ber of	RV	RV	RV	RV	18	RV	RV	RV	10	RV		cv	cv	cv	cv	cv	
African American	cv												CV	cv	cv	CV	cv	cv
Hispanic	cv												cv	CV	cv	cv	CV	cv
Caucasian	CV	RV	RV	30.00	30.00	60.00	RV	RV	24.00	40.00	64.00	48.23	CV	cv	cv	CV	cv	cv
Economically Disadvantaged	CV	RV	RV	36.00	28.00	64.00	RV	RV	26.32	31.58	57.89	32.57	cv	CV	cv	cv	cv	cv
Non- Economically Disadvantaged	cv	N<10	N<10	N<10	N<10	N<10	N<10	N<10	N<10	N<10	N<10	59.50	cv	CV	cv	CV	cv	cv
Students with Disabilities	cv	N<10	N<10	N<10	N<10	N<10	N<10	N<10	N<10	N<10	N<10	14.51	CV	CV	cv	CV	cv	cv
Students without Disabilities	cv	RV	RV	32.00	32.00	64.00	RV	RV	23.81	42.86	66.67	45.59	cv	cv	cv	CV	cv	cv
Students with the Number (Percent)	-	ant cognitive dis	abilities who ta	ke an alternat	e assessment:	RV (RV %)						RV (RV %)						CV (CV %)
Current English Learners (EL)	cv												cv	cv	cv	cv	cv	cv
Non-English Learners (includes Former EL Monitored 1-4 years)	CV	RV	RV	30.00	30.00	60.00	RV	RV	24.00	40.00	64.00	42.09	cv	cv	cv	cv	cv	cv
Former English Learner (Monitored 1-4 years)	cv												cv	cv	cv	cv	cv	cv
Recently Arrived E Number (Percent)	-	ers (RAEL) Exc	luded from Acc	countability Ind	licators:	RV (RV %)						RV (RV %)						(%)
Homeless	CV												CV	cv	cv	CV	cv	CV
Children in Foster Care	cv												cv	cv	cv	cv	cv	cv



				2017-2018					201	8-2019					201	9-2020		
	% Tested 2019-2020	In Need of Support	Close	Ready	Exceeding	Ready or Exceeding	In Need of Support	Close	Ready	Exceeding	Ready or Exceeding	State Avg Ready or Exceeding	In Need of Support	Close	Ready	Exceeding	Ready or Exceeding	State Avg Ready or Exceeding
Children with Parent that is Military Connected	cv												cv	cv	cv	cv	cv	cv
Gifted and Talented	cv												cv	cv	cv	cv	cv	cv
Female Students	cv	RV	RV	35.71	35.71	71.43	N<10	N<10	N<10	N<10	N<10	46.06	cv	cv	cv	cv	cv	cv
Male Students	cv	RV	RV	25.00	25.00	50.00	RV	RV	25.00	31.25	56.25	36.21	cv	CV	cv	cv	cv	cv
Migrant	cv												cv	cv	cv	cv	cv	cv



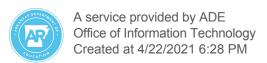
MODULE: Achie	evement																	
									201	8-2019					201	9-2020		
	% Tested 2019-2020	In Need of Support	Close	Ready	Exceeding	Ready or Exceeding	In Need of Support	Close	Ready	Exceeding	Ready or Exceeding	State Avg Ready or Exceeding	In Need of Support	Close	Ready	Exceeding	Ready or Exceeding	State Avg Ready or Exceeding
3rd Grade Mathe	ematics																	
All Students Percentage of Students	cv	RV	RV	50.00	30.00	80.00	RV	RV	48.00	36.00	84.00	61.47	cv	CV	cv	CV	cv	cv
All Students Number Students	er of	RV	RV	15	RV	RV	RV	RV	12	RV	RV		CV	cv	cv	cv	cv	
African American	cv												cv	CV	cv	CV	CV	cv
Hispanic	CV												cv	CV	cv	CV	cv	CV
Caucasian	CV	RV	RV	50.00	30.00	80.00	RV	RV	48.00	36.00	84.00	69.28	cv	CV	cv	CV	cv	CV
Economically Disadvantaged	cv	RV	RV	48.00	32.00	80.00	RV	RV	52.63	26.32	78.95	53.69	CV	cv	cv	CV	cv	CV
Non- Economically Disadvantaged	cv	N<10	N<10	N<10	N<10	N<10	N<10	N<10	N<10	N<10	N<10	78.53	cv	cv	cv	CV	cv	cv
Students with Disabilities	cv	N<10	N<10	N<10	N<10	N<10	N<10	N<10	N<10	N<10	N<10	24.28	cv	CV	cv	CV	cv	CV
Students without Disabilities	cv	RV	RV	48.00	36.00	84.00	RV	RV	57.14	38.10	>95%	67.92	cv	cv	cv	cv	cv	cv
Students with the m	nost significa	ant cognitive dis	abilities who ta	ake an alternat	te assessment:	RV (RV %)						RV (RV %)						CV (CV %)
Current English Learners (EL)	cv												cv	cv	cv	cv	cv	cv
Non-English Learners (includes Former EL Monitored 1-4 years)	cv	RV	RV	50.00	30.00	80.00	RV	RV	48.00	36.00	84.00	62.68	cv	cv	cv	cv	cv	cv
Former English Learner (Monitored 1-4 years)	cv												CV	cv	cv	CV	cv	CV
Recently Arrived Er Number (Percent)	nglish Learn	ers (RAEL) Exc	luded from Acc	countability Ind	dicators:	RV (RV %)						RV (RV %)						(%)
Homeless	cv												cv	cv	cv	CV	cv	cv
Children in Foster Care	cv												CV	cv	cv	CV	cv	CV
Children with Parent that is Military Connected	cv												cv	cv	cv	cv	cv	cv



				2017-2018					201	8-2019					201	9-2020		
	% Tested 2019-2020	In Need of Support	Close	Ready	Exceeding	Ready or Exceeding	In Need of Support	Close	Ready	Exceeding	Ready or Exceeding	State Avg Ready or Exceeding	In Need of Support	Close	Ready	Exceeding	Ready or Exceeding	State Avg Ready or Exceeding
Gifted and Talented	cv												cv	cv	cv	cv	cv	cv
Female Students	CV	RV	RV	42.86	42.86	85.71	N<10	N<10	N<10	N<10	N<10	62.75	cv	CV	cv	cv	CV	cv
Male Students	cv	RV	RV	56.25	18.75	75.00	RV	RV	37.50	37.50	75.00	60.26	cv	cv	CV	CV	cv	cv
Migrant	CV												cv	CV	cv	CV	cv	CV



MODULE: Achi	ievement																	
										8-2019					201	9-2020		
	% Tested 2019-2020	In Need of Support	Close	Ready	Exceeding	Ready or Exceeding	In Need of Support	Close	Ready	Exceeding	Ready or Exceeding	State Avg Ready or Exceeding	In Need of Support	Close	Ready	Exceeding	Ready or Exceeding	State Avg Ready or Exceeding
3rd Grade Scien	ence																	
All Students Percentage of Students	CV	RV	RV	17.24	41.38	58.62	RV	RV	24.00	40.00	64.00	39.11	cv	CV	cv	cv	cv	cv
All Students Numb	ber of	RV	RV	RV	12	17	RV	RV	RV	10	RV		cv	cv	CV	cv	CV	
African American	cv												cv	cv	cv	CV	cv	cv
Hispanic	cv												cv	cv	cv	cv	cv	cv
Caucasian	cv	RV	RV	17.24	41.38	58.62	RV	RV	24.00	40.00	64.00	48.17	cv	cv	cv	cv	CV	cv
Economically Disadvantaged	cv	RV	RV	12.50	45.83	58.33	RV	RV	26.32	26.32	52.63	30.43	cv	cv	CV	cv	CV	CV
Non- Economically Disadvantaged	cv	N<10	N<10	N<10	N<10	N<10	N<10	N<10	N<10	N<10	N<10	58.17	cv	cv	cv	cv	cv	cv
Students with Disabilities	cv	N<10	N<10	N<10	N<10	N<10	N<10	N<10	N<10	N<10	N<10	14.16	cv	cv	CV	cv	CV	CV
Students without Disabilities	cv	RV	RV	20.00	48.00	68.00	RV	RV	28.57	42.86	71.43	43.44	cv	CV	cv	cv	cv	cv
Students with the Number (Percent)		ant cognitive dis	sabilities who ta	ake an alternat	te assessment:	RV (RV %)						RV (RV %)						CV (CV %)
Current English Learners (EL)	cv												cv	cv	cv	cv	cv	CV
Non-English Learners (includes Former EL Monitored 1-4 years)	cv	RV	RV	17.24	41.38	58.62	RV	RV	24.00	40.00	64.00	40.69	cv	cv	cv	CV	cv	cv
Former English Learner (Monitored 1-4 years)	cv												cv	cv	cv	CV	cv	cv
Recently Arrived E Number (Percent)	-	ers (RAEL) Exc	cluded from Acc	countability Ind	dicators:	RV (RV %)						RV (RV %)						(%)
Homeless	cv												cv	cv	cv	cv	cv	cv
Children in Foster Care	cv												cv	cv	cv	cv	cv	CV
Children with Parent that is Military Connected	cv												cv	cv	cv	CV	cv	cv

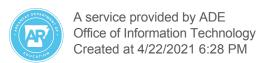




				2017-2018					201	8-2019					201	9-2020		
	% Tested 2019-2020	In Need of Support	Close	Ready	Exceeding	Ready or Exceeding	In Need of Support	Close	Ready	Exceeding	Ready or Exceeding	State Avg Ready or Exceeding	In Need of Support	Close	Ready	Exceeding	Ready or Exceeding	State Avg Ready or Exceeding
Gifted and Talented	cv												cv	cv	cv	cv	cv	cv
Female Students	cv	RV	RV	28.57	57.14	85.71	N<10	N<10	N<10	N<10	N<10	38.62	cv	CV	cv	CV	CV	cv
Male Students	cv	RV	RV	6.67	26.67	33.33	RV	RV	25.00	37.50	62.50	39.57	cv	cv	CV	CV	cv	cv
Migrant	CV												cv	cv	cv	CV	cv	CV



MODULE: Ach	ievement																	
										8-2019					201	9-2020		
	% Tested 2019-2020	In Need of Support	Close	Ready	Exceeding	Ready or Exceeding	In Need of Support	Close	Ready	Exceeding	Ready or Exceeding	State Avg Ready or Exceeding	In Need of Support	Close	Ready	Exceeding	Ready or Exceeding	State Avg Ready or Exceeding
4th Grade Engl	lish Langua	ige Arts (ELA	.)															
All Students Percentage of Students	cv	38.71	RV	RV	22.58	41.94	34.48	RV	RV	27.59	55.17	44.98	cv	CV	cv	cv	cv	cv
All Students Numb	ber of	12	RV	RV	RV	13	10	RV	RV	RV	16		cv	cv	CV	cv	CV	
African American	cv	N<10	N<10	N<10	N<10	N<10							cv	cv	cv	CV	cv	cv
Hispanic	cv	N<10	N<10	N<10	N<10	N<10							cv	cv	CV	cv	cv	cv
Caucasian	cv	42.86	RV	RV	17.86	39.29	34.48	RV	RV	27.59	55.17	52.79	cv	cv	cv	cv	cv	cv
Economically Disadvantaged	cv	RV	RV	13.64	22.73	36.36	RV	RV	27.27	27.27	54.55	35.92	cv	cv	CV	cv	CV	CV
Non- Economically Disadvantaged	cv	N<10	N<10	N<10	N<10	N<10	N<10	N<10	N<10	N<10	N<10	64.30	cv	cv	cv	cv	cv	CV
Students with Disabilities	cv	N<10	N<10	N<10	N<10	N<10	N<10	N<10	N<10	N<10	N<10	13.41	cv	cv	cv	CV	cv	cv
Students without Disabilities	cv	RV	RV	20.83	29.17	50.00	RV	RV	26.09	34.78	60.87	50.44	cv	CV	cv	cv	cv	cv
Students with the Number (Percent)	-	ant cognitive dis	abilities who ta	ake an alternat	te assessment:	RV (RV %)						RV (RV %)						CV (CV %)
Current English Learners (EL)	cv												cv	CV	cv	cv	cv	cv
Non-English Learners (includes Former EL Monitored 1-4 years)	cv	38.71	RV	RV	22.58	41.94	34.48	RV	RV	27.59	55.17	46.57	cv	CV	cv	cv	cv	cv
Former English Learner (Monitored 1-4 years)	cv												cv	cv	cv	CV	cv	cv
Recently Arrived B Number (Percent)	-	ers (RAEL) Exc	luded from Acc	countability Ind	dicators:	RV (RV %)						RV (RV %)						(%)
Homeless	CV	N<10	N<10	N<10	N<10	N<10							cv	cv	CV	CV	cv	cv
Children in Foster Care	cv												cv	cv	CV	CV	cv	cv
Children with Parent that is Military Connected	cv												cv	cv	cv	cv	cv	cv





				2017-2018					201	8-2019					201	9-2020		
	% Tested 2019-2020	In Need of Support	Close	Ready	Exceeding	Ready or Exceeding	In Need of Support	Close	Ready	Exceeding	Ready or Exceeding	State Avg Ready or Exceeding	In Need of Support	Close	Ready	Exceeding	Ready or Exceeding	State Avg Ready or Exceeding
Gifted and Talented	cv												cv	cv	cv	cv	cv	cv
Female Students	cv	RV	RV	5.26	21.05	26.32	RV	RV	45.45	27.27	72.73	50.06	cv	CV	cv	CV	CV	CV
Male Students	cv	RV	RV	41.67	25.00	66.67	RV	RV	16.67	27.78	44.44	40.24	cv	cv	cv	cv	cv	cv
Migrant	CV												cv	CV	CV	CV	CV	cv



MODULE: Achie	evement																	
									201	8-2019					201	9-2020		
	% Tested 2019-2020	In Need of Support	Close	Ready	Exceeding	Ready or Exceeding	In Need of Support	Close	Ready	Exceeding	Ready or Exceeding	State Avg Ready or Exceeding	In Need of Support	Close	Ready	Exceeding	Ready or Exceeding	State Avg Ready or Exceeding
4th Grade Mathe	ematics																	
All Students Percentage of Students	cv	RV	38.71	45.16	RV	54.84	RV	34.48	41.38	RV	58.62	53.37	cv	CV	cv	cv	cv	cv
All Students Number Students	er of	RV	12	14	RV	17	RV	10	12	RV	17		cv	CV	cv	CV	cv	
African American	cv	N<10	N<10	N<10	N<10	N<10							cv	cv	cv	CV	CV	cv
Hispanic	cv	N<10	N<10	N<10	N<10	N<10							cv	cv	cv	cv	cv	cv
Caucasian	cv	RV	39.29	46.43	RV	53.57	RV	34.48	41.38	RV	58.62	61.45	cv	CV	cv	CV	CV	CV
Economically Disadvantaged	CV	RV	45.45	RV	13.64	45.45	RV	RV	50.00	13.64	63.64	45.01	CV	cv	cv	cv	cv	CV
Non- Economically Disadvantaged	cv	N<10	N<10	N<10	N<10	N<10	N<10	N<10	N<10	N<10	N<10	71.21	cv	CV	cv	cv	cv	CV
Students with Disabilities	cv	N<10	N<10	N<10	N<10	N<10	N<10	N<10	N<10	N<10	N<10	20.00	cv	CV	cv	CV	CV	cv
Students without Disabilities	cv	RV	RV	58.33	8.33	66.67	RV	RV	47.83	21.74	69.57	59.15	cv	CV	cv	cv	cv	cv
Students with the m Number (Percent)	nost significa	ant cognitive dis	abilities who ta	ake an alternat	te assessment:	RV (RV %)						RV (RV %)						CV (CV %)
Current English Learners (EL)	cv												cv	cv	cv	cv	cv	cv
Non-English Learners (includes Former EL Monitored 1-4 years)	cv	RV	38.71	45.16	RV	54.84	RV	34.48	41.38	RV	58.62	53.85	cv	cv	cv	cv	cv	cv
Former English Learner (Monitored 1-4 years)	cv												CV	cv	cv	CV	cv	CV
Recently Arrived En Number (Percent)	nglish Learn	ers (RAEL) Exc	luded from Acc	countability Ind	dicators:	RV (RV %)						RV (RV %)						(%)
Homeless	cv	N<10	N<10	N<10	N<10	N<10							cv	cv	cv	CV	cv	cv
Children in Foster Care	cv												CV	cv	cv	CV	cv	CV
Children with Parent that is Military Connected	cv												CV	cv	cv	CV	cv	cv



				2017-2018					201	8-2019					201	9-2020		
	% Tested 2019-2020	In Need of Support	Close	Ready	Exceeding	Ready or Exceeding	In Need of Support	Close	Ready	Exceeding	Ready or Exceeding	State Avg Ready or Exceeding	In Need of Support	Close	Ready	Exceeding	Ready or Exceeding	State Avg Ready or Exceeding
Gifted and Talented	cv												cv	cv	cv	cv	cv	cv
Female Students	cv	RV	RV	42.11	5.26	47.37	RV	RV	36.36	18.18	54.55	53.08	cv	CV	cv	cv	CV	cv
Male Students	cv	RV	RV	50.00	16.67	66.67	RV	RV	44.44	16.67	61.11	53.64	cv	cv	cv	CV	cv	cv
Migrant	CV												cv	CV	CV	CV	cv	CV



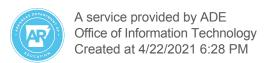
MODULE: Achie	evement								<u> </u>									
									201	8-2019					201	9-2020		
	% Tested 2019-2020	In Need of Support	Close	Ready	Exceeding	Ready or Exceeding	In Need of Support	Close	Ready	Exceeding	Ready or Exceeding	State Avg Ready or Exceeding	In Need of Support	Close	Ready	Exceeding	Ready or Exceeding	State Avg Ready or Exceeding
4th Grade Scien	псе																	
All Students Percentage of Students	cv	RV	33.33	RV	20.00	40.00	RV	RV	31.03	20.69	51.72	41.97	cv	CV	cv	CV	cv	cv
All Students Number Students	er of	RV	10	RV	RV	12	RV	RV	RV	RV	15		CV	cv	cv	cv	cv	
African American	cv	N<10	N<10	N<10	N<10	N<10							cv	cv	cv	cv	cv	cv
Hispanic	cv	N<10	N<10	N<10	N<10	N<10							cv	cv	cv	cv	cv	cv
Caucasian	cv	RV	RV	18.52	18.52	37.04	RV	RV	31.03	20.69	51.72	50.74	cv	CV	cv	CV	CV	CV
Economically Disadvantaged	CV	RV	RV	14.29	14.29	28.57	RV	RV	31.82	22.73	54.55	33.20	cv	CV	cv	CV	cv	CV
Non- Economically Disadvantaged	cv	N<10	N<10	N<10	N<10	N<10	N<10	N<10	N<10	N<10	N<10	60.68	cv	CV	cv	cv	cv	cv
Students with Disabilities	cv	N<10	N<10	N<10	N<10	N<10	N<10	N<10	N<10	N<10	N<10	13.55	cv	cv	cv	cv	cv	cv
Students without Disabilities	cv	RV	RV	25.00	25.00	50.00	RV	RV	39.13	21.74	60.87	46.89	cv	CV	cv	cv	cv	cv
Students with the n Number (Percent)	most significa	ant cognitive dis	abilities who ta	ake an alternat	te assessment:	RV (RV %)						RV (RV %)						CV (CV %)
Current English Learners (EL)	cv												cv	cv	cv	cv	cv	CV
Non-English Learners (includes Former EL Monitored 1-4 years)	cv	RV	33.33	RV	20.00	40.00	RV	RV	31.03	20.69	51.72	43.48	cv	cv	cv	cv	cv	cv
Former English Learner (Monitored 1-4 years)	cv												CV	cv	cv	CV	cv	cv
Recently Arrived En Number (Percent)	nglish Learn	ers (RAEL) Exc	luded from Acc	countability Ind	dicators:	RV (RV %)						RV (RV %)						(%)
Homeless	cv	N<10	N<10	N<10	N<10	N<10							cv	cv	cv	CV	cv	CV
Children in Foster Care	cv												CV	cv	cv	CV	cv	CV
Children with Parent that is Military Connected	cv												cv	cv	cv	cv	cv	cv



				2017-2018					201	8-2019					201	9-2020		
	% Tested 2019-2020	In Need of Support	Close	Ready	Exceeding	Ready or Exceeding	In Need of Support	Close	Ready	Exceeding	Ready or Exceeding	State Avg Ready or Exceeding	In Need of Support	Close	Ready	Exceeding	Ready or Exceeding	State Avg Ready or Exceeding
Gifted and Talented	cv												cv	cv	cv	cv	cv	cv
Female Students	CV	RV	RV	10.53	15.79	26.32	RV	RV	27.27	18.18	45.45	41.26	cv	CV	cv	CV	CV	cv
Male Students	cv	RV	RV	36.36	27.27	63.64	RV	RV	33.33	22.22	55.56	42.63	cv	cv	CV	CV	cv	cv
Migrant	CV												cv	CV	cv	CV	CV	cv



MODULE: Achie	evement								<u> </u>									
										8-2019					201	9-2020		
	% Tested 2019-2020	In Need of Support	Close	Ready	Exceeding	Ready or Exceeding	In Need of Support	Close	Ready	Exceeding	Ready or Exceeding	State Avg Ready or Exceeding	In Need of Support	Close	Ready	Exceeding	Ready or Exceeding	State Avg Ready or Exceeding
5th Grade Englis	sh Langua	ge Arts (ELA)															
All Students Percentage of Students	cv	RV	RV	27.27	36.36	63.64	37.50	RV	RV	28.13	46.88	44.42	cv	CV	cv	CV	cv	cv
All Students Number Students	er of	RV	RV	RV	12	21	12	RV	RV	RV	15		cv	CV	cv	CV	cv	
African American	cv						N<10	N<10	N<10	N<10	N<10	24.65	cv	cv	cv	CV	CV	CV
Hispanic	cv	N<10	N<10	N<10	N<10	N<10	N<10	N<10	N<10	N<10	N<10	38.79	CV	CV	cv	CV	cv	CV
Caucasian	cv	RV	RV	30.00	36.67	66.67	37.93	RV	RV	27.59	44.83	52.14	CV	CV	cv	CV	CV	CV
Economically Disadvantaged	cv	RV	RV	36.36	22.73	59.09	50.00	RV	RV	22.73	31.82	34.87	CV	CV	cv	cv	cv	CV
Non- Economically Disadvantaged	cv	RV	RV	9.09	63.64	72.73	RV	RV	40.00	40.00	80.00	64.36	cv	cv	cv	CV	cv	cv
Students with Disabilities	cv	N<10	N<10	N<10	N<10	N<10	N<10	N<10	N<10	N<10	N<10	11.12	cv	CV	cv	CV	cv	cv
Students without Disabilities	cv	RV	RV	30.77	42.31	73.08	RV	RV	24.00	32.00	56.00	49.74	cv	CV	cv	cv	cv	cv
Students with the m	nost significa	ant cognitive dis	abilities who ta	ake an alternat	te assessment:	RV (RV %)						RV (RV %)						CV (CV %)
Current English Learners (EL)	cv												cv	cv	cv	cv	cv	cv
Non-English Learners (includes Former EL Monitored 1-4 years)	cv	RV	RV	27.27	36.36	63.64	37.50	RV	RV	28.13	46.88	45.53	cv	cv	cv	cv	cv	cv
Former English Learner (Monitored 1-4 years)	cv												CV	cv	cv	CV	cv	CV
Recently Arrived Er Number (Percent)	nglish Learn	ers (RAEL) Excl	luded from Acc	countability Ind	dicators:	RV (RV %)						RV (RV %)						(%)
Homeless	cv												cv	cv	cv	CV	cv	cv
Children in Foster Care	cv												CV	cv	cv	CV	cv	CV
Children with Parent that is Military Connected	cv												cv	cv	cv	cv	cv	cv






				2017-2018					201	8-2019					201	9-2020		
	% Tested 2019-2020	In Need of Support	Close	Ready	Exceeding	Ready or Exceeding	In Need of Support	Close	Ready	Exceeding	Ready or Exceeding	State Avg Ready or Exceeding	In Need of Support	Close	Ready	Exceeding	Ready or Exceeding	State Avg Ready or Exceeding
Gifted and Talented	cv	N<10	N<10	N<10	N<10	N<10	N<10	N<10	N<10	N<10	N<10	89.86	cv	cv	cv	cv	cv	cv
Female Students	cv	RV	RV	41.67	41.67	83.33	RV	RV	21.05	15.79	36.84	50.99	cv	CV	cv	CV	CV	cv
Male Students	cv	RV	RV	19.05	33.33	52.38	RV	RV	15.38	46.15	61.54	38.12	cv	cv	CV	CV	cv	cv
Migrant	CV												cv	cv	cv	CV	cv	CV



MODULE: Achie	evement																	
									201	8-2019					201	9-2020		
	% Tested 2019-2020	In Need of Support	Close	Ready	Exceeding	Ready or Exceeding	In Need of Support	Close	Ready	Exceeding	Ready or Exceeding	State Avg Ready or Exceeding	In Need of Support	Close	Ready	Exceeding	Ready or Exceeding	State Avg Ready or Exceeding
5th Grade Mathe	ematics																	
All Students Percentage of Students	cv	RV	42.42	39.39	RV	51.52	RV	43.75	31.25	RV	40.63	48.82	cv	CV	cv	CV	cv	cv
All Students Number Students	er of	RV	14	13	RV	17	RV	14	10	RV	13		cv	CV	cv	CV	cv	
African American	cv						N<10	N<10	N<10	N<10	N<10	25.89	cv	cv	cv	CV	CV	cv
Hispanic	cv	N<10	N<10	N<10	N<10	N<10	N<10	N<10	N<10	N<10	N<10	44.97	cv	cv	cv	cv	cv	cv
Caucasian	cv	RV	40.00	40.00	RV	53.33	RV	41.38	RV	10.34	41.38	57.29	cv	CV	cv	CV	CV	CV
Economically Disadvantaged	CV	RV	45.45	RV	<5%	45.45	RV	54.55	RV	13.64	27.27	39.40	CV	cv	cv	cv	cv	CV
Non- Economically Disadvantaged	cv	RV	RV	36.36	27.27	63.64	RV	RV	70.00	<5%	70.00	68.49	cv	CV	cv	cv	cv	cv
Students with Disabilities	cv	N<10	N<10	N<10	N<10	N<10	N<10	N<10	N<10	N<10	N<10	12.66	cv	cv	cv	cv	cv	cv
Students without Disabilities	cv	RV	RV	50.00	11.54	61.54	RV	48.00	40.00	RV	48.00	54.60	cv	CV	cv	cv	cv	cv
Students with the m Number (Percent)	nost significa	ant cognitive dis	abilities who ta	ake an alternat	te assessment:	RV (RV %)						RV (RV %)						CV (CV %)
Current English Learners (EL)	cv												cv	cv	cv	cv	cv	cv
Non-English Learners (includes Former EL Monitored 1-4 years)	cv	RV	42.42	39.39	RV	51.52	RV	43.75	31.25	RV	40.63	49.58	cv	cv	cv	cv	cv	cv
Former English Learner (Monitored 1-4 years)	cv												CV	cv	cv	CV	cv	CV
Recently Arrived En Number (Percent)	nglish Learn	ers (RAEL) Exc	luded from Acc	countability Ind	dicators:	RV (RV %)						RV (RV %)						(%)
Homeless	cv												cv	cv	cv	CV	cv	cv
Children in Foster Care	cv												CV	cv	cv	CV	cv	CV
Children with Parent that is Military Connected	cv												cv	cv	cv	cv	cv	cv






				2017-2018					201	8-2019					201	9-2020		
	% Tested 2019-2020	In Need of Support	Close	Ready	Exceeding	Ready or Exceeding	In Need of Support	Close	Ready	Exceeding	Ready or Exceeding	State Avg Ready or Exceeding	In Need of Support	Close	Ready	Exceeding	Ready or Exceeding	State Avg Ready or Exceeding
Gifted and Talented	cv	N<10	N<10	N<10	N<10	N<10	N<10	N<10	N<10	N<10	N<10	89.56	cv	cv	cv	cv	cv	cv
Female Students	CV	RV	RV	33.33	16.67	50.00	RV	RV	15.79	5.26	21.05	49.75	cv	CV	cv	CV	CV	CV
Male Students	cv	RV	RV	42.86	9.52	52.38	RV	RV	53.85	15.38	69.23	47.92	cv	CV	cv	CV	cv	CV
Migrant	cv												cv	cv	cv	CV	cv	cv



MODULE: Achi	ievement																	
										8-2019					201	9-2020		
	% Tested 2019-2020	In Need of Support	Close	Ready	Exceeding	Ready or Exceeding	In Need of Support	Close	Ready	Exceeding	Ready or Exceeding	State Avg Ready or Exceeding	In Need of Support	Close	Ready	Exceeding	Ready or Exceeding	State Avg Ready or Exceeding
5th Grade Scien	ence																	
All Students Percentage of Students	cv	RV	RV	30.30	27.27	57.58	43.75	RV	34.38	RV	34.38	40.46	cv	CV	cv	cv	cv	cv
All Students Numb	ber of	RV	RV	10	RV	19	14	RV	11	RV	11		cv	CV	cv	cv	CV	
African American	cv						N<10	N<10	N<10	N<10	N<10	17.58	cv	cv	cv	cv	cv	cv
Hispanic	cv	N<10	N<10	N<10	N<10	N<10	N<10	N<10	N<10	N<10	N<10	33.35	cv	cv	cv	cv	cv	cv
Caucasian	cv	RV	RV	33.33	26.67	60.00	48.28	RV	34.48	RV	34.48	49.72	cv	cv	cv	CV	CV	cv
Economically Disadvantaged	cv	RV	RV	31.82	18.18	50.00	50.00	RV	RV	<5%	27.27	30.93	cv	CV	cv	cv	CV	CV
Non- Economically Disadvantaged	cv	RV	RV	27.27	45.45	72.73	RV	RV	50.00	<5%	50.00	60.36	cv	cv	CV	cv	cv	cv
Students with Disabilities	cv	N<10	N<10	N<10	N<10	N<10	N<10	N<10	N<10	N<10	N<10	12.09	cv	cv	cv	CV	cv	cv
Students without Disabilities	cv	RV	RV	34.62	34.62	69.23	RV	RV	40.00	<5%	40.00	44.99	cv	CV	cv	cv	cv	cv
Students with the Number (Percent)		ant cognitive dis	sabilities who ta	ake an alternat	te assessment:	RV (RV %)						RV (RV %)						CV (CV %)
Current English Learners (EL)	cv												cv	CV	cv	cv	cv	cv
Non-English Learners (includes Former EL Monitored 1-4 years)	cv	RV	RV	30.30	27.27	57.58	43.75	RV	34.38	RV	34.38	41.77	cv	cv	cv	cv	cv	cv
Former English Learner (Monitored 1-4 years)	cv												CV	cv	cv	cv	cv	CV
Recently Arrived E Number (Percent)	-	ers (RAEL) Exc	cluded from Acc	countability Ind	dicators:	RV (RV %)						RV (RV %)						(%)
Homeless	cv												cv	cv	cv	CV	cv	cv
Children in Foster Care	cv												CV	cv	cv	CV	cv	cv
Children with Parent that is Military Connected	cv												cv	cv	cv	cv	cv	cv






				2017-2018					201	8-2019					201	9-2020		
	% Tested 2019-2020	In Need of Support	Close	Ready	Exceeding	Ready or Exceeding	In Need of Support	Close	Ready	Exceeding	Ready or Exceeding	State Avg Ready or Exceeding	In Need of Support	Close	Ready	Exceeding	Ready or Exceeding	State Avg Ready or Exceeding
Gifted and Talented	cv	N<10	N<10	N<10	N<10	N<10	N<10	N<10	N<10	N<10	N<10	86.11	cv	cv	cv	cv	cv	cv
Female Students	CV	RV	RV	33.33	25.00	58.33	RV	RV	15.79	<5%	15.79	39.93	cv	CV	cv	CV	CV	cv
Male Students	cv	RV	RV	28.57	28.57	57.14	RV	RV	61.54	<5%	61.54	40.96	cv	CV	cv	CV	cv	cv
Migrant	CV												cv	cv	cv	CV	cv	CV



MODULE: Achie	evement																	
										8-2019					201	9-2020		
	% Tested 2019-2020	In Need of Support	Close	Ready	Exceeding	Ready or Exceeding	In Need of Support	Close	Ready	Exceeding	Ready or Exceeding	State Avg Ready or Exceeding	In Need of Support	Close	Ready	Exceeding	Ready or Exceeding	State Avg Ready or Exceeding
6th Grade Englis	sh Langua	ige Arts (ELA	.)															
All Students Percentage of Students	cv	RV	RV	26.47	35.29	61.76	RV	RV	22.58	45.16	67.74	46.13	cv	CV	cv	cv	cv	cv
All Students Number Students	er of	RV	RV	RV	12	21	RV	RV	RV	14	21		CV	cv	cv	CV	cv	
African American	cv												cv	cv	cv	CV	cv	cv
Hispanic	CV	N<10	N<10	N<10	N<10	N<10	N<10	N<10	N<10	N<10	N<10	39.28	cv	cv	cv	cv	cv	cv
Caucasian	cv	RV	RV	24.24	36.36	60.61	RV	RV	25.00	46.43	71.43	54.69	CV	CV	cv	CV	cv	CV
Economically Disadvantaged	cv	RV	RV	30.77	23.08	53.85	RV	RV	18.18	40.91	59.09	36.16	CV	cv	cv	cv	cv	CV
Non- Economically Disadvantaged	cv	N<10	N<10	N<10	N<10	N<10	N<10	N<10	N<10	N<10	N<10	65.70	cv	cv	cv	CV	cv	cv
Students with Disabilities	cv	N<10	N<10	N<10	N<10	N<10	N<10	N<10	N<10	N<10	N<10	11.37	cv	CV	cv	CV	CV	cv
Students without Disabilities	cv	RV	RV	28.57	39.29	67.86	RV	RV	28.00	52.00	80.00	51.59	cv	CV	cv	cv	cv	cv
Students with the m Number (Percent)	nost significa	ant cognitive dis	abilities who ta	ake an alternat	te assessment:	RV (RV %)						RV (RV %)						CV (CV %)
Current English Learners (EL)	cv												cv	cv	cv	cv	cv	cv
Non-English Learners (includes Former EL Monitored 1-4 years)	cv	RV	RV	26.47	35.29	61.76	RV	RV	22.58	45.16	67.74	47.68	cv	cv	cv	cv	cv	cv
Former English Learner (Monitored 1-4 years)	cv												CV	cv	cv	CV	cv	CV
Recently Arrived Er Number (Percent)	nglish Learn	ers (RAEL) Exc	luded from Acc	countability Ind	dicators:	RV (RV %)						RV (RV %)						(%)
Homeless	cv												CV	cv	cv	CV	cv	cv
Children in Foster Care	cv												CV	cv	cv	CV	cv	CV
Children with Parent that is Military Connected	cv												cv	cv	cv	cv	cv	cv

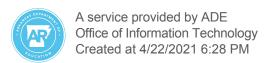




				2017-2018					201	8-2019					201	9-2020		
	% Tested 2019-2020	In Need of Support	Close	Ready	Exceeding	Ready or Exceeding	In Need of Support	Close	Ready	Exceeding	Ready or Exceeding	State Avg Ready or Exceeding	In Need of Support	Close	Ready	Exceeding	Ready or Exceeding	State Avg Ready or Exceeding
Gifted and Talented	cv	N<10	N<10	N<10	N<10	N<10	N<10	N<10	N<10	N<10	N<10	91.31	cv	cv	cv	cv	cv	cv
Female Students	cv	RV	RV	37.50	43.75	81.25	RV	RV	25.00	58.33	83.33	52.40	cv	CV	cv	CV	CV	cv
Male Students	cv	RV	RV	16.67	27.78	44.44	RV	RV	21.05	36.84	57.89	40.14	cv	CV	cv	CV	cv	cv
Migrant	CV												cv	cv	cv	CV	cv	CV



MODULE: Achie	evement																	
									201	8-2019					201	9-2020		
	% Tested 2019-2020	In Need of Support	Close	Ready	Exceeding	Ready or Exceeding	In Need of Support	Close	Ready	Exceeding	Ready or Exceeding	State Avg Ready or Exceeding	In Need of Support	Close	Ready	Exceeding	Ready or Exceeding	State Avg Ready or Exceeding
6th Grade Mathe	ematics																	
All Students Percentage of Students	cv	RV	32.35	38.24	RV	61.76	RV	RV	35.48	38.71	74.19	53.22	cv	CV	cv	cv	cv	cv
All Students Number Students	er of	RV	11	13	RV	21	RV	RV	11	12	RV		CV	cv	cv	cv	CV	
African American	cv												cv	cv	cv	cv	CV	cv
Hispanic	cv	N<10	N<10	N<10	N<10	N<10	N<10	N<10	N<10	N<10	N<10	49.31	cv	cv	cv	cv	CV	cv
Caucasian	CV	RV	30.30	39.39	RV	63.64	RV	RV	39.29	39.29	78.57	62.23	cv	CV	cv	CV	cv	CV
Economically Disadvantaged	cv	RV	38.46	38.46	RV	53.85	RV	RV	40.91	22.73	63.64	43.79	CV	cv	cv	cv	CV	CV
Non- Economically Disadvantaged	cv	N<10	N<10	N<10	N<10	N<10	N<10	N<10	N<10	N<10	N<10	71.73	cv	cv	cv	CV	cv	cv
Students with Disabilities	cv	N<10	N<10	N<10	N<10	N<10	N<10	N<10	N<10	N<10	N<10	15.01	cv	CV	cv	cv	CV	CV
Students without Disabilities	cv	RV	RV	42.86	25.00	67.86	RV	RV	44.00	44.00	88.00	59.24	cv	CV	cv	cv	cv	cv
Students with the m Number (Percent)	nost significa	ant cognitive dis	sabilities who ta	ake an alternat	te assessment:	RV (RV %)						RV (RV %)						CV (CV %)
Current English Learners (EL)	cv												cv	cv	cv	cv	cv	cv
Non-English Learners (includes Former EL Monitored 1-4 years)	cv	RV	32.35	38.24	RV	61.76	RV	RV	35.48	38.71	74.19	54.05	cv	cv	cv	CV	cv	cv
Former English Learner (Monitored 1-4 years)	cv												cv	cv	cv	CV	cv	CV
Recently Arrived En Number (Percent)	nglish Learn	ers (RAEL) Exc	cluded from Acc	countability Ind	dicators:	RV (RV %)						RV (RV %)						(%)
Homeless	cv												cv	cv	cv	cv	CV	cv
Children in Foster Care	cv												cv	cv	cv	CV	CV	CV
Children with Parent that is Military Connected	cv												cv	cv	cv	CV	cv	cv






				2017-2018					201	8-2019					201	9-2020		
	% Tested 2019-2020	In Need of Support	Close	Ready	Exceeding	Ready or Exceeding	In Need of Support	Close	Ready	Exceeding	Ready or Exceeding	State Avg Ready or Exceeding	In Need of Support	Close	Ready	Exceeding	Ready or Exceeding	State Avg Ready or Exceeding
Gifted and Talented	cv	N<10	N<10	N<10	N<10	N<10	N<10	N<10	N<10	N<10	N<10	91.43	cv	cv	cv	cv	cv	cv
Female Students	CV	RV	RV	37.50	31.25	68.75	RV	RV	50.00	41.67	91.67	55.38	cv	CV	cv	CV	CV	CV
Male Students	cv	RV	RV	38.89	16.67	55.56	RV	RV	26.32	36.84	63.16	51.16	cv	cv	cv	cv	cv	CV
Migrant	cv												cv	CV	cv	CV	CV	cv



MODULE: Achie	evement																	
									201	8-2019					201	9-2020		
	% Tested 2019-2020	In Need of Support	Close	Ready	Exceeding	Ready or Exceeding	In Need of Support	Close	Ready	Exceeding	Ready or Exceeding	State Avg Ready or Exceeding	In Need of Support	Close	Ready	Exceeding	Ready or Exceeding	State Avg Ready or Exceeding
6th Grade Scien													1					
All Students Percentage of Students	cv	RV	RV	24.24	27.27	51.52	RV	RV	29.03	35.48	64.52	45.57	cv	cv	cv	cv	cv	cv
All Students Number Students	er of	RV	RV	RV	RV	17	RV	RV	RV	11	20		cv	CV	cv	CV	cv	
African American	cv												cv	cv	cv	CV	CV	CV
Hispanic	cv	N<10	N<10	N<10	N<10	N<10	N<10	N<10	N<10	N<10	N<10	37.21	cv	cv	cv	cv	cv	cv
Caucasian	CV	RV	RV	25.00	28.13	53.13	RV	RV	32.14	35.71	67.86	55.55	cv	CV	cv	CV	CV	CV
Economically Disadvantaged	cv	RV	RV	16.00	24.00	40.00	RV	RV	31.82	22.73	54.55	35.56	CV	cv	cv	cv	cv	CV
Non- Economically Disadvantaged	cv	N<10	N<10	N<10	N<10	N<10	N<10	N<10	N<10	N<10	N<10	65.20	cv	cv	cv	CV	cv	cv
Students with Disabilities	cv	N<10	N<10	N<10	N<10	N<10	N<10	N<10	N<10	N<10	N<10	12.85	cv	CV	cv	CV	CV	cv
Students without Disabilities	cv	RV	RV	25.00	32.14	57.14	RV	RV	32.00	44.00	76.00	50.71	cv	CV	cv	cv	cv	cv
Students with the n Number (Percent)	nost significa	ant cognitive dis	abilities who ta	ake an alternat	te assessment:	RV (RV %)						RV (RV %)						CV (CV %)
Current English Learners (EL)	cv												cv	cv	cv	cv	cv	cv
Non-English Learners (includes Former EL Monitored 1-4 years)	cv	RV	RV	24.24	27.27	51.52	RV	RV	29.03	35.48	64.52	47.23	cv	cv	cv	cv	cv	cv
Former English Learner (Monitored 1-4 years)	cv												CV	cv	cv	CV	cv	cv
Recently Arrived En Number (Percent)	nglish Learn	ers (RAEL) Exc	luded from Acc	countability Ind	dicators:	RV (RV %)						RV (RV %)						(%)
Homeless	cv												cv	cv	cv	CV	cv	cv
Children in Foster Care	cv												CV	cv	cv	CV	cv	CV
Children with Parent that is Military Connected	cv												cv	cv	cv	cv	cv	cv





				2017-2018					201	8-2019					201	9-2020		
	% Tested 2019-2020	In Need of Support	Close	Ready	Exceeding	Ready or Exceeding	In Need of Support	Close	Ready	Exceeding	Ready or Exceeding	State Avg Ready or Exceeding	In Need of Support	Close	Ready	Exceeding	Ready or Exceeding	State Avg Ready or Exceeding
Gifted and Talented	cv	N<10	N<10	N<10	N<10	N<10	N<10	N<10	N<10	N<10	N<10	89.55	cv	cv	cv	cv	cv	cv
Female Students	CV	RV	RV	25.00	25.00	50.00	RV	RV	33.33	41.67	75.00	46.39	cv	CV	cv	CV	CV	cv
Male Students	cv	RV	RV	23.53	29.41	52.94	RV	RV	26.32	31.58	57.89	44.78	cv	CV	cv	CV	cv	cv
Migrant	CV												cv	cv	cv	CV	cv	CV




MODULE: Achie	evement							<u> </u>	<u> </u>									
										8-2019					201	9-2020		
	% Tested 2019-2020	In Need of Support	Close	Ready	Exceeding	Ready or Exceeding	In Need of Support	Close	Ready	Exceeding	Ready or Exceeding	State Avg Ready or Exceeding	In Need of Support	Close	Ready	Exceeding	Ready or Exceeding	State Avg Ready or Exceeding
7th Grade Engli	ish Langua	ige Arts (ELA	1)															
All Students Percentage of Students	CV	36.67	RV	33.33	RV	53.33	29.41	RV	29.41	RV	50.00	46.14	cv	CV	cv	cv	cv	cv
All Students Number Students	er of	11	RV	10	RV	16	10	RV	10	RV	17		cv	CV	cv	CV	CV	
African American	cv												cv	cv	cv	CV	CV	CV
Hispanic	cv	N<10	N<10	N<10	N<10	N<10	N<10	N<10	N<10	N<10	N<10	40.14	cv	cv	cv	cv	CV	cv
Caucasian	cv	RV	RV	35.71	21.43	57.14	30.30	RV	30.30	RV	51.52	54.10	cv	CV	cv	CV	CV	CV
Economically Disadvantaged	cv	RV	RV	25.00	6.25	31.25	38.46	RV	RV	15.38	38.46	36.26	cv	CV	cv	cv	CV	CV
Non- Economically Disadvantaged	cv	RV	RV	42.86	35.71	78.57	N<10	N<10	N<10	N<10	N<10	63.87	cv	cv	cv	cv	cv	cv
Students with Disabilities	CV	N<10	N<10	N<10	N<10	N<10	N<10	N<10	N<10	N<10	N<10	9.86	cv	CV	cv	CV	CV	cv
Students without Disabilities	CV	RV	RV	41.67	25.00	66.67	RV	RV	31.03	24.14	55.17	51.78	cv	CV	cv	cv	cv	cv
Students with the r Number (Percent)	most significa	ant cognitive dis	abilities who ta	ake an alternat	te assessment:	RV (RV %)						RV (RV %)						CV (CV %)
Current English Learners (EL)	CV												cv	cv	cv	cv	cv	cv
Non-English Learners (includes Former EL Monitored 1-4 years)	cv	36.67	RV	33.33	RV	53.33	29.41	RV	29.41	RV	50.00	47.58	cv	cv	cv	CV	cv	cv
Former English Learner (Monitored 1-4 years)	cv												CV	cv	cv	CV	cv	CV
Recently Arrived E Number (Percent)		ers (RAEL) Exc	luded from Acc	countability Ind	dicators:	RV (RV %)						RV (RV %)						(%)
Homeless	cv						N<10	N<10	N<10	N<10	N<10	29.35	cv	cv	cv	cv	cv	cv
Children in Foster Care	cv												CV	cv	cv	CV	cv	CV
Children with Parent that is Military Connected	cv												cv	cv	cv	CV	cv	cv



				2017-2018					201	8-2019					201	9-2020		
	% Tested 2019-2020	In Need of Support	Close	Ready	Exceeding	Ready or Exceeding	In Need of Support	Close	Ready	Exceeding	Ready or Exceeding	State Avg Ready or Exceeding	In Need of Support	Close	Ready	Exceeding	Ready or Exceeding	State Avg Ready or Exceeding
Gifted and Talented	cv	N<10	N<10	N<10	N<10	N<10	N<10	N<10	N<10	N<10	N<10	90.09	cv	cv	cv	cv	cv	cv
Female Students	CV	RV	RV	42.86	28.57	71.43	RV	RV	35.29	35.29	70.59	54.93	cv	CV	cv	CV	CV	CV
Male Students	cv	RV	RV	25.00	12.50	37.50	RV	RV	23.53	5.88	29.41	37.79	cv	cv	cv	CV	cv	CV
Migrant	cv												cv	CV	CV	CV	cv	cv



MODULE: Achie	evement																	
									201	8-2019					201	9-2020		
	% Tested 2019-2020	In Need of Support	Close	Ready	Exceeding	Ready or Exceeding	In Need of Support	Close	Ready	Exceeding	Ready or Exceeding	State Avg Ready or Exceeding	In Need of Support	Close	Ready	Exceeding	Ready or Exceeding	State Avg Ready or Exceeding
7th Grade Mathe	ematics																	
All Students Percentage of Students	cv	RV	RV	33.33	20.00	53.33	RV	RV	41.18	8.82	50.00	47.38	cv	cv	cv	CV	cv	cv
All Students Number Students	er of	RV	RV	10	RV	16	RV	RV	14	RV	17		cv	CV	cv	CV	cv	
African American	cv												cv	cv	cv	CV	CV	cv
Hispanic	cv	N<10	N<10	N<10	N<10	N<10	N<10	N<10	N<10	N<10	N<10	41.28	cv	cv	cv	cv	cv	cv
Caucasian	CV	RV	RV	35.71	21.43	57.14	RV	RV	39.39	9.09	48.48	56.12	cv	CV	cv	CV	CV	CV
Economically Disadvantaged	cv	RV	RV	25.00	<5%	25.00	RV	RV	38.46	<5%	38.46	36.66	cv	CV	cv	CV	cv	cv
Non- Economically Disadvantaged	cv	RV	RV	42.86	42.86	85.71	N<10	N<10	N<10	N<10	N<10	66.63	cv	CV	cv	cv	cv	cv
Students with Disabilities	cv	N<10	N<10	N<10	N<10	N<10	N<10	N<10	N<10	N<10	N<10	8.90	cv	cv	cv	cv	cv	cv
Students without Disabilities	cv	RV	RV	41.67	25.00	66.67	RV	RV	44.83	10.34	55.17	53.37	cv	CV	cv	cv	cv	cv
Students with the m	nost significa	ant cognitive dis	abilities who ta	ake an alternat	te assessment:	RV (RV %)						RV (RV %)						CV (CV %)
Current English Learners (EL)	cv												cv	CV	cv	cv	cv	cv
Non-English Learners (includes Former EL Monitored 1-4 years)	cv	RV	RV	33.33	20.00	53.33	RV	RV	41.18	8.82	50.00	48.78	cv	cv	cv	cv	cv	cv
Former English Learner (Monitored 1-4 years)	cv												cv	cv	cv	cv	cv	cv
Recently Arrived Er Number (Percent)	nglish Learn	ers (RAEL) Exc	luded from Acc	countability Ind	dicators:	RV (RV %)						RV (RV %)						(%)
Homeless	cv						N<10	N<10	N<10	N<10	N<10	28.79	cv	cv	cv	CV	cv	cv
Children in Foster Care	cv												CV	cv	cv	CV	cv	cv
Children with Parent that is Military Connected	cv												cv	cv	cv	cv	cv	cv

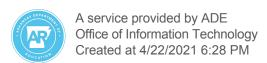




				2017-2018					201	8-2019					201	9-2020		
	% Tested 2019-2020	In Need of Support	Close	Ready	Exceeding	Ready or Exceeding	In Need of Support	Close	Ready	Exceeding	Ready or Exceeding	State Avg Ready or Exceeding	In Need of Support	Close	Ready	Exceeding	Ready or Exceeding	State Avg Ready or Exceeding
Gifted and Talented	cv	N<10	N<10	N<10	N<10	N<10	N<10	N<10	N<10	N<10	N<10	88.46	cv	cv	cv	cv	cv	cv
Female Students	CV	RV	RV	42.86	21.43	64.29	RV	RV	41.18	17.65	58.82	50.68	cv	CV	cv	CV	CV	CV
Male Students	cv	RV	RV	25.00	18.75	43.75	RV	RV	41.18	<5%	41.18	44.24	cv	CV	cv	CV	cv	CV
Migrant	CV												cv	cv	cv	CV	cv	cv



MODULE: Achie	evement																	
									201	8-2019					201	9-2020		
	% Tested 2019-2020	In Need of Support	Close	Ready	Exceeding	Ready or Exceeding	In Need of Support	Close	Ready	Exceeding	Ready or Exceeding	State Avg Ready or Exceeding	In Need of Support	Close	Ready	Exceeding	Ready or Exceeding	State Avg Ready or Exceeding
7th Grade Scien	nce																	
All Students Percentage of Students	CV	33.33	33.33	RV	RV	33.33	38.24	RV	RV	20.59	47.06	42.83	cv	cv	cv	cv	cv	cv
All Students Number Students	er of	10	10	RV	RV	10	13	RV	RV	RV	16		cv	CV	cv	CV	CV	
African American	cv												cv	cv	cv	CV	CV	CV
Hispanic	cv	N<10	N<10	N<10	N<10	N<10	N<10	N<10	N<10	N<10	N<10	35.39	cv	cv	cv	cv	CV	cv
Caucasian	CV	RV	35.71	RV	28.57	35.71	39.39	RV	RV	21.21	45.45	51.58	cv	CV	cv	cv	CV	CV
Economically Disadvantaged	cv	RV	RV	<5%	<5%	<5%	50.00	RV	RV	11.54	34.62	32.51	CV	cv	cv	cv	CV	CV
Non- Economically Disadvantaged	CV	RV	RV	14.29	57.14	71.43	N<10	N<10	N<10	N<10	N<10	61.34	cv	cv	cv	cv	cv	CV
Students with Disabilities	cv	N<10	N<10	N<10	N<10	N<10	N<10	N<10	N<10	N<10	N<10	10.51	cv	cv	cv	CV	CV	CV
Students without Disabilities	cv	RV	41.67	RV	33.33	41.67	RV	RV	27.59	24.14	51.72	47.86	cv	CV	cv	cv	cv	cv
Students with the m	nost significa	ant cognitive dis	abilities who ta	ake an alternat	te assessment:	RV (RV %)						RV (RV %)						CV (CV %)
Current English Learners (EL)	CV												cv	cv	cv	cv	cv	cv
Non-English Learners (includes Former EL Monitored 1-4 years)	cv	33.33	33.33	RV	RV	33.33	38.24	RV	RV	20.59	47.06	44.33	cv	cv	cv	CV	cv	cv
Former English Learner (Monitored 1-4 years)	cv												CV	cv	cv	CV	cv	cv
Recently Arrived Er Number (Percent)	nglish Learn	ers (RAEL) Exc	luded from Acc	countability Ind	dicators:	RV (RV %)						RV (RV %)						(%)
Homeless	CV						N<10	N<10	N<10	N<10	N<10	27.15	cv	cv	cv	CV	cv	CV
Children in Foster Care	cv												cv	CV	cv	CV	CV	cv
Children with Parent that is Military Connected	cv												cv	cv	cv	CV	cv	cv





				2017-2018					201	8-2019					201	9-2020		
	% Tested 2019-2020	In Need of Support	Close	Ready	Exceeding	Ready or Exceeding	In Need of Support	Close	Ready	Exceeding	Ready or Exceeding	State Avg Ready or Exceeding	In Need of Support	Close	Ready	Exceeding	Ready or Exceeding	State Avg Ready or Exceeding
Gifted and Talented	cv	N<10	N<10	N<10	N<10	N<10	N<10	N<10	N<10	N<10	N<10	86.76	cv	cv	cv	cv	cv	cv
Female Students	cv	RV	RV	7.14	21.43	28.57	RV	RV	29.41	29.41	58.82	44.65	cv	CV	cv	CV	CV	cv
Male Students	cv	RV	RV	6.25	31.25	37.50	RV	RV	23.53	11.76	35.29	41.10	cv	CV	cv	CV	cv	cv
Migrant	cv												cv	cv	CV	CV	cv	CV




MODULE: Achi	ievement																	
										8-2019					201	9-2020		
	% Tested 2019-2020	In Need of Support	Close	Ready	Exceeding	Ready or Exceeding	In Need of Support	Close	Ready	Exceeding	Ready or Exceeding	State Avg Ready or Exceeding	In Need of Support	Close	Ready	Exceeding	Ready or Exceeding	State Avg Ready or Exceeding
8th Grade Engl	lish Langua	ige Arts (ELA	.)															
All Students Percentage of Students	cv	RV	RV	38.71	25.81	64.52	RV	RV	16.67	45.83	62.50	49.49	cv	CV	cv	CV	cv	cv
All Students Numb	ber of	RV	RV	12	RV	20	RV	RV	RV	11	RV		cv	cv	cv	cv	cv	
African American	cv												cv	cv	cv	cv	cv	cv
Hispanic	cv	N<10	N<10	N<10	N<10	N<10	N<10	N<10	N<10	N<10	N<10	42.54	cv	cv	cv	CV	cv	cv
Caucasian	cv	RV	RV	37.93	27.59	65.52	RV	RV	17.39	47.83	65.22	57.70	cv	cv	cv	cv	cv	cv
Economically Disadvantaged	cv	RV	RV	47.62	9.52	57.14	RV	RV	16.67	25.00	41.67	38.78	cv	cv	CV	cv	CV	cv
Non- Economically Disadvantaged	cv	RV	RV	20.00	60.00	80.00	RV	RV	16.67	66.67	83.33	67.56	cv	cv	cv	cv	cv	cv
Students with Disabilities	cv	N<10	N<10	N<10	N<10	N<10	N<10	N<10	N<10	N<10	N<10	8.65	cv	cv	cv	cv	cv	CV
Students without Disabilities	cv	RV	RV	46.15	30.77	76.92	RV	RV	20.00	55.00	75.00	55.38	cv	cv	cv	cv	cv	CV
Students with the Number (Percent)		ant cognitive dis	abilities who ta	ake an alternat	e assessment:	RV (RV %)						RV (RV %)						CV (CV %)
Current English Learners (EL)	cv	N<10	N<10	N<10	N<10	N<10							cv	CV	cv	cv	cv	CV
Non-English Learners (includes Former EL Monitored 1-4 years)	cv	RV	RV	40.00	26.67	66.67	RV	RV	16.67	45.83	62.50	51.04	cv	cv	cv	cv	cv	cv
Former English Learner (Monitored 1-4 years)	cv	N<10	N<10	N<10	N<10	N<10							cv	cv	cv	cv	cv	cv
Recently Arrived B Number (Percent)	-	ers (RAEL) Exc	luded from Acc	countability Ind	icators:	RV (RV %)						RV (RV %)						(%)
Homeless	cv												cv	cv	CV	CV	cv	cv
Children in Foster Care	cv						N<10	N<10	N<10	N<10	N<10	31.88	cv	cv	cv	CV	cv	cv
Children with Parent that is Military Connected	cv												cv	cv	cv	cv	cv	cv



				2017-2018					201	8-2019					201	9-2020		
	% Tested 2019-2020	In Need of Support	Close	Ready	Exceeding	Ready or Exceeding	In Need of Support	Close	Ready	Exceeding	Ready or Exceeding	State Avg Ready or Exceeding	In Need of Support	Close	Ready	Exceeding	Ready or Exceeding	State Avg Ready or Exceeding
Gifted and Talented	cv	RV	RV	41.67	50.00	91.67	N<10	N<10	N<10	N<10	N<10	91.03	cv	cv	cv	cv	cv	cv
Female Students	CV	RV	RV	42.11	31.58	73.68	RV	RV	27.27	54.55	81.82	58.77	cv	CV	cv	CV	CV	CV
Male Students	cv	RV	RV	33.33	16.67	50.00	RV	RV	7.69	38.46	46.15	40.70	cv	CV	cv	CV	cv	CV
Migrant	cv												cv	cv	CV	CV	cv	cv



MODULE: Achie	evement							<u> </u>	<u> </u>									
									201	8-2019					201	9-2020		
	% Tested 2019-2020	In Need of Support	Close	Ready	Exceeding	Ready or Exceeding	In Need of Support	Close	Ready	Exceeding	Ready or Exceeding	State Avg Ready or Exceeding	In Need of Support	Close	Ready	Exceeding	Ready or Exceeding	State Avg Ready or Exceeding
8th Grade Mathe	ematics																	
All Students Percentage of Students	cv	RV	RV	12.90	41.94	54.84	RV	RV	37.50	25.00	62.50	47.49	cv	CV	cv	CV	cv	CV
All Students Number Students	er of	RV	RV	RV	13	17	RV	RV	RV	RV	RV		CV	cv	cv	CV	cv	
African American	cv												cv	cv	cv	CV	CV	CV
Hispanic	cv	N<10	N<10	N<10	N<10	N<10	N<10	N<10	N<10	N<10	N<10	40.48	cv	cv	cv	cv	cv	cv
Caucasian	CV	RV	RV	13.79	41.38	55.17	RV	RV	39.13	26.09	65.22	56.69	cv	CV	cv	CV	CV	cv
Economically Disadvantaged	cv	RV	RV	19.05	23.81	42.86	RV	RV	33.33	8.33	41.67	36.14	CV	cv	cv	cv	cv	CV
Non- Economically Disadvantaged	CV	RV	RV	<5%	80.00	80.00	RV	RV	41.67	41.67	83.33	66.65	cv	cv	cv	CV	cv	cv
Students with Disabilities	cv	N<10	N<10	N<10	N<10	N<10	N<10	N<10	N<10	N<10	N<10	7.63	cv	CV	cv	CV	CV	cv
Students without Disabilities	cv	RV	RV	15.38	50.00	65.38	RV	RV	45.00	30.00	75.00	53.24	cv	CV	cv	cv	cv	cv
Students with the m	nost significa	ant cognitive dis	abilities who ta	ake an alternat	te assessment:	RV (RV %)						RV (RV %)						CV (CV %)
Current English Learners (EL)	CV	N<10	N<10	N<10	N<10	N<10							cv	cv	cv	cv	cv	cv
Non-English Learners (includes Former EL Monitored 1-4 years)	cv	RV	RV	13.33	43.33	56.67	RV	RV	37.50	25.00	62.50	48.96	cv	cv	cv	cv	cv	cv
Former English Learner (Monitored 1-4 years)	cv	N<10	N<10	N<10	N<10	N<10							cv	cv	cv	CV	cv	cv
Recently Arrived Er Number (Percent)	nglish Learn	ers (RAEL) Exc	luded from Acc	countability Ind	dicators:	RV (RV %)						RV (RV %)						(%)
Homeless	cv												cv	cv	cv	CV	cv	cv
Children in Foster Care	cv						N<10	N<10	N<10	N<10	N<10	29.71	cv	cv	cv	CV	cv	CV
Children with Parent that is Military Connected	cv												cv	cv	cv	cv	cv	cv

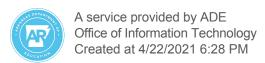




				2017-2018					201	8-2019					201	9-2020		
	% Tested 2019-2020	In Need of Support	Close	Ready	Exceeding	Ready or Exceeding	In Need of Support	Close	Ready	Exceeding	Ready or Exceeding	State Avg Ready or Exceeding	In Need of Support	Close	Ready	Exceeding	Ready or Exceeding	State Avg Ready or Exceeding
Gifted and Talented	cv	RV	RV	<5%	83.33	83.33	N<10	N<10	N<10	N<10	N<10	88.31	cv	cv	cv	cv	cv	cv
Female Students	CV	RV	RV	21.05	36.84	57.89	RV	RV	36.36	27.27	63.64	49.70	cv	CV	cv	CV	CV	CV
Male Students	cv	RV	RV	<5%	50.00	50.00	RV	RV	38.46	23.08	61.54	45.40	cv	cv	cv	CV	cv	CV
Migrant	CV												cv	CV	cv	CV	cv	cv



MODULE: Achie	evement																	
									201	8-2019					201	9-2020		
	% Tested 2019-2020	In Need of Support	Close	Ready	Exceeding	Ready or Exceeding	In Need of Support	Close	Ready	Exceeding	Ready or Exceeding	State Avg Ready or Exceeding	In Need of Support	Close	Ready	Exceeding	Ready or Exceeding	State Avg Ready or Exceeding
8th Grade Scien	nce																	
All Students Percentage of Students	cv	35.48	RV	RV	22.58	51.61	RV	RV	20.83	25.00	45.83	42.43	cv	CV	cv	cv	cv	cv
All Students Number Students	er of	11	RV	RV	RV	16	RV	RV	RV	RV	11		CV	CV	cv	cv	CV	
African American	cv												cv	cv	cv	cv	CV	cv
Hispanic	cv	N<10	N<10	N<10	N<10	N<10	N<10	N<10	N<10	N<10	N<10	34.82	cv	cv	cv	cv	CV	cv
Caucasian	cv	34.48	RV	RV	24.14	51.72	RV	RV	21.74	26.09	47.83	51.28	cv	cv	cv	cv	CV	CV
Economically Disadvantaged	cv	RV	RV	33.33	<5%	38.10	RV	RV	8.33	16.67	25.00	31.81	CV	CV	cv	cv	CV	CV
Non- Economically Disadvantaged	cv	RV	RV	20.00	60.00	80.00	RV	RV	33.33	33.33	66.67	60.35	cv	cv	cv	cv	cv	CV
Students with Disabilities	CV	N<10	N<10	N<10	N<10	N<10	N<10	N<10	N<10	N<10	N<10	8.35	cv	CV	cv	CV	CV	cv
Students without Disabilities	CV	RV	RV	34.62	26.92	61.54	RV	RV	25.00	30.00	55.00	47.34	cv	cv	cv	cv	cv	cv
Students with the ri Number (Percent)	-	ant cognitive dis	abilities who ta	ake an alternat	te assessment:	RV (RV %)						RV (RV %)						CV (CV %)
Current English Learners (EL)	CV	N<10	N<10	N<10	N<10	N<10							cv	CV	cv	cv	cv	cv
Non-English Learners (includes Former EL Monitored 1-4 years)	cv	33.33	RV	RV	23.33	53.33	RV	RV	20.83	25.00	45.83	43.99	cv	cv	cv	cv	cv	cv
Former English Learner (Monitored 1-4 years)	cv	N<10	N<10	N<10	N<10	N<10							cv	cv	cv	CV	cv	cv
Recently Arrived E Number (Percent)		ers (RAEL) Exc	luded from Acc	countability Ind	dicators:	RV (RV %)						RV (RV %)						(%)
Homeless	cv												cv	CV	cv	cv	cv	cv
Children in Foster Care	CV						N<10	N<10	N<10	N<10	N<10	23.19	cv	cv	cv	CV	cv	cv
Children with Parent that is Military Connected	cv												cv	cv	cv	CV	cv	cv





				2017-2018					201	8-2019					201	9-2020		
	% Tested 2019-2020	In Need of Support	Close	Ready	Exceeding	Ready or Exceeding	In Need of Support	Close	Ready	Exceeding	Ready or Exceeding	State Avg Ready or Exceeding	In Need of Support	Close	Ready	Exceeding	Ready or Exceeding	State Avg Ready or Exceeding
Gifted and Talented	cv	RV	RV	33.33	58.33	91.67	N<10	N<10	N<10	N<10	N<10	86.12	cv	cv	cv	cv	cv	cv
Female Students	CV	RV	RV	31.58	21.05	52.63	RV	RV	9.09	36.36	45.45	44.79	cv	CV	cv	CV	CV	CV
Male Students	cv	RV	RV	25.00	25.00	50.00	RV	RV	30.77	15.38	46.15	40.19	cv	CV	cv	CV	cv	cv
Migrant	CV												cv	cv	cv	CV	cv	cv



MODULE: Achi	ievement																	
										8-2019					201	9-2020		
	% Tested 2019-2020	In Need of Support	Close	Ready	Exceeding	Ready or Exceeding	In Need of Support	Close	Ready	Exceeding	Ready or Exceeding	State Avg Ready or Exceeding	In Need of Support	Close	Ready	Exceeding	Ready or Exceeding	State Avg Ready or Exceeding
9th Grade Engl	lish Langua	ige Arts (ELA	.)															
All Students Percentage of Students	CV	RV	RV	33.33	33.33	66.67	RV	RV	24.14	44.83	68.97	42.96	cv	CV	cv	cv	cv	cv
All Students Numb	ber of	RV	RV	RV	RV	RV	RV	RV	RV	13	RV		cv	cv	CV	cv	CV	
African American	cv												cv	cv	cv	cv	cv	cv
Hispanic	cv	N<10	N<10	N<10	N<10	N<10	N<10	N<10	N<10	N<10	N<10	33.86	cv	cv	cv	cv	cv	cv
Caucasian	cv	RV	RV	34.62	34.62	69.23	RV	RV	25.00	42.86	67.86	51.45	cv	cv	cv	cv	CV	cv
Economically Disadvantaged	cv	RV	RV	33.33	20.00	53.33	RV	RV	35.29	29.41	64.71	31.90	cv	cv	CV	cv	CV	CV
Non- Economically Disadvantaged	cv	RV	RV	33.33	50.00	83.33	RV	RV	8.33	66.67	75.00	60.14	cv	CV	cv	cv	cv	CV
Students with Disabilities	cv	N<10	N<10	N<10	N<10	N<10	N<10	N<10	N<10	N<10	N<10	6.88	cv	cv	cv	cv	cv	cv
Students without Disabilities	cv	RV	RV	37.50	37.50	75.00	RV	RV	26.92	50.00	76.92	47.80	cv	CV	cv	cv	cv	cv
Students with the Number (Percent)	-	ant cognitive dis	abilities who ta	ake an alternat	te assessment:	RV (RV %)						RV (RV %)						CV (CV %)
Current English Learners (EL)	cv												cv	cv	cv	cv	cv	cv
Non-English Learners (includes Former EL Monitored 1-4 years)	cv	RV	RV	33.33	33.33	66.67	RV	RV	24.14	44.83	68.97	44.95	cv	cv	cv	cv	cv	cv
Former English Learner (Monitored 1-4 years)	cv												cv	cv	cv	cv	cv	cv
Recently Arrived E Number (Percent)	-	ers (RAEL) Exc	luded from Acc	countability Ind	dicators:	RV (RV %)						RV (RV %)						(%)
Homeless	CV	N<10	N<10	N<10	N<10	N<10	N<10	N<10	N<10	N<10	N<10	27.13	cv	cv	CV	CV	cv	cv
Children in Foster Care	cv												CV	cv	cv	CV	cv	cv
Children with Parent that is Military Connected	cv	N<10	N<10	N<10	N<10	N<10							cv	cv	cv	CV	cv	cv



				2017-2018					201	8-2019					201	9-2020		
	% Tested 2019-2020	In Need of Support	Close	Ready	Exceeding	Ready or Exceeding	In Need of Support	Close	Ready	Exceeding	Ready or Exceeding	State Avg Ready or Exceeding	In Need of Support	Close	Ready	Exceeding	Ready or Exceeding	State Avg Ready or Exceeding
Gifted and Talented	cv	N<10	N<10	N<10	N<10	N<10	RV	RV	<5%	90.91	90.91	86.43	cv	cv	cv	cv	cv	cv
Female Students	CV	RV	RV	26.67	40.00	66.67	RV	RV	26.32	47.37	73.68	50.91	cv	CV	cv	CV	CV	CV
Male Students	cv	RV	RV	41.67	25.00	66.67	RV	RV	20.00	40.00	60.00	35.32	cv	cv	cv	CV	cv	cv
Migrant	CV												cv	CV	CV	CV	cv	cv




MODULE: Achie	vement																	
				2017-2018					201	8-2019					201	9-2020		
	% Tested 2019-2020	In Need of Support	Close	Ready	Exceeding	Ready or Exceeding	In Need of Support	Close	Ready	Exceeding	Ready or Exceeding	State Avg Ready or Exceeding	In Need of Support	Close	Ready	Exceeding	Ready or Exceeding	State Avg Ready or Exceeding
9th Grade Mathe	matics																	
All Students Percentage of Students	cv	RV	RV	37.04	22.22	59.26	RV	34.48	34.48	RV	44.83	35.64	cv	cv	cv	CV	cv	CV
All Students Number Students	er of	RV	RV	10	RV	16	RV	10	10	RV	13		CV	cv	cv	cv	cv	
African American	cv												cv	CV	cv	CV	cv	CV
Hispanic	cv	N<10	N<10	N<10	N<10	N<10	N<10	N<10	N<10	N<10	N<10	26.79	cv	CV	cv	cv	cv	cv
Caucasian	CV	RV	RV	38.46	23.08	61.54	RV	35.71	RV	10.71	42.86	43.96	cv	cv	cv	CV	CV	cv
Economically Disadvantaged	cv	RV	RV	40.00	6.67	46.67	RV	RV	23.53	<5%	23.53	24.74	CV	CV	cv	cv	cv	CV
Non- Economically Disadvantaged	cv	RV	RV	33.33	41.67	75.00	RV	RV	50.00	25.00	75.00	52.59	cv	cv	cv	cv	cv	CV
Students with Disabilities	CV	N<10	N<10	N<10	N<10	N<10	N<10	N<10	N<10	N<10	N<10	6.30	cv	CV	cv	CV	cv	cv
Students without Disabilities	cv	RV	RV	41.67	25.00	66.67	RV	38.46	38.46	RV	50.00	39.57	cv	cv	cv	cv	cv	cv
Students with the mo	ost significa	ant cognitive dis	abilities who ta	ake an alternat	te assessment:	RV (RV %)						RV (RV %)						CV (CV %)
Current English Learners (EL)	cv												cv	cv	cv	cv	cv	cv
Non-English Learners (includes Former EL Monitored 1-4 years)	cv	RV	RV	37.04	22.22	59.26	RV	34.48	34.48	RV	44.83	37.40	cv	cv	cv	cv	cv	cv
Former English Learner (Monitored 1-4 years)	cv												CV	cv	cv	CV	cv	cv
Recently Arrived En Number (Percent)	nglish Learn	ers (RAEL) Exc	luded from Acc	countability Ind	dicators:	RV (RV %)						RV (RV %)						(%)
Homeless	cv	N<10	N<10	N<10	N<10	N<10	N<10	N<10	N<10	N<10	N<10	19.76	cv	cv	cv	CV	cv	cv
Children in Foster Care	CV												CV	cv	cv	CV	cv	cv
Children with Parent that is Military Connected	cv	N<10	N<10	N<10	N<10	N<10							CV	cv	cv	CV	cv	cv



				2017-2018					201	8-2019					201	9-2020		
	% Tested 2019-2020	In Need of Support	Close	Ready	Exceeding	Ready or Exceeding	In Need of Support	Close	Ready	Exceeding	Ready or Exceeding	State Avg Ready or Exceeding	In Need of Support	Close	Ready	Exceeding	Ready or Exceeding	State Avg Ready or Exceeding
Gifted and Talented	cv	N<10	N<10	N<10	N<10	N<10	RV	RV	54.55	27.27	81.82	77.90	cv	cv	cv	cv	cv	cv
Female Students	cv	RV	RV	20.00	26.67	46.67	RV	RV	31.58	10.53	42.11	36.69	cv	CV	cv	CV	CV	CV
Male Students	cv	RV	RV	58.33	16.67	75.00	RV	RV	40.00	10.00	50.00	34.63	cv	cv	CV	CV	cv	cv
Migrant	cv												cv	cv	cv	CV	cv	cv



MODULE: Achie	evement																	
									201	8-2019					201	9-2020		
	% Tested 2019-2020	In Need of Support	Close	Ready	Exceeding	Ready or Exceeding	In Need of Support	Close	Ready	Exceeding	Ready or Exceeding	State Avg Ready or Exceeding	In Need of Support	Close	Ready	Exceeding	Ready or Exceeding	State Avg Ready or Exceeding
9th Grade Scien	ice																	
All Students Percentage of Students	cv	RV	RV	22.22	25.93	48.15	RV	RV	37.93	13.79	51.72	34.87	cv	cv	cv	cv	cv	cv
All Students Number Students	er of	RV	RV	RV	RV	13	RV	RV	11	RV	15		cv	CV	CV	cv	CV	
African American	cv												cv	CV	cv	cv	CV	CV
Hispanic	cv	N<10	N<10	N<10	N<10	N<10	N<10	N<10	N<10	N<10	N<10	25.23	cv	cv	cv	cv	CV	cv
Caucasian	cv	RV	RV	23.08	26.92	50.00	RV	RV	35.71	14.29	50.00	43.18	cv	CV	cv	CV	CV	CV
Economically Disadvantaged	cv	RV	RV	26.67	6.67	33.33	RV	RV	35.29	5.88	41.18	24.62	cv	CV	CV	cv	CV	cv
Non- Economically Disadvantaged	cv	RV	RV	16.67	50.00	66.67	RV	RV	41.67	25.00	66.67	50.81	cv	CV	cv	cv	cv	CV
Students with Disabilities	cv	N<10	N<10	N<10	N<10	N<10	N<10	N<10	N<10	N<10	N<10	6.77	cv	CV	cv	CV	CV	CV
Students without Disabilities	cv	RV	RV	25.00	29.17	54.17	RV	RV	42.31	15.38	57.69	38.63	cv	CV	cv	cv	cv	cv
Students with the m Number (Percent)	nost significa	ant cognitive dis	abilities who ta	ake an alternat	te assessment:	RV (RV %)						RV (RV %)						CV (CV %)
Current English Learners (EL)	cv												cv	cv	cv	cv	cv	cv
Non-English Learners (includes Former EL Monitored 1-4 years)	cv	RV	RV	22.22	25.93	48.15	RV	RV	37.93	13.79	51.72	36.76	cv	cv	cv	CV	cv	cv
Former English Learner (Monitored 1-4 years)	cv												CV	cv	cv	CV	cv	cv
Recently Arrived En Number (Percent)	nglish Learn	ers (RAEL) Exc	luded from Acc	countability Ind	dicators:	RV (RV %)						RV (RV %)						(%)
Homeless	cv	N<10	N<10	N<10	N<10	N<10	N<10	N<10	N<10	N<10	N<10	20.34	cv	cv	cv	cv	cv	cv
Children in Foster Care	cv												CV	CV	cv	CV	cv	cv
Children with Parent that is Military Connected	cv	N<10	N<10	N<10	N<10	N<10							CV	cv	cv	CV	cv	cv






				2017-2018					201	8-2019					201	9-2020		
	% Tested 2019-2020	In Need of Support	Close	Ready	Exceeding	Ready or Exceeding	In Need of Support	Close	Ready	Exceeding	Ready or Exceeding	State Avg Ready or Exceeding	In Need of Support	Close	Ready	Exceeding	Ready or Exceeding	State Avg Ready or Exceeding
Gifted and Talented	cv	N<10	N<10	N<10	N<10	N<10	RV	RV	54.55	36.36	90.91	76.96	cv	cv	cv	cv	cv	cv
Female Students	cv	RV	RV	26.67	20.00	46.67	RV	RV	42.11	10.53	52.63	36.73	cv	CV	cv	CV	CV	CV
Male Students	cv	RV	RV	16.67	33.33	50.00	RV	RV	30.00	20.00	50.00	33.08	cv	CV	cv	CV	cv	cv
Migrant	CV												cv	cv	cv	CV	cv	cv



MODULE: Achie	evement																	
										8-2019					201	9-2020		
	% Tested 2019-2020	In Need of Support	Close	Ready	Exceeding	Ready or Exceeding	In Need of Support	Close	Ready	Exceeding	Ready or Exceeding	State Avg Ready or Exceeding	In Need of Support	Close	Ready	Exceeding	Ready or Exceeding	State Avg Ready or Exceeding
10th Grade Engl	lish Langu	age Arts (EL	A)															
All Students Percentage of Students	cv	RV	33.33	RV	13.33	36.67	RV	RV	31.82	13.64	45.45	41.51	cv	CV	cv	CV	cv	cv
All Students Number Students	er of	RV	10	RV	RV	11	RV	RV	RV	RV	10		CV	cv	cv	cv	cv	
African American	cv												cv	cv	cv	CV	CV	cv
Hispanic	cv												cv	cv	cv	cv	cv	cv
Caucasian	CV	RV	33.33	RV	13.33	36.67	RV	RV	31.82	13.64	45.45	49.66	cv	CV	cv	CV	CV	CV
Economically Disadvantaged	cv	RV	RV	20.83	8.33	29.17	RV	RV	33.33	8.33	41.67	30.80	cv	CV	cv	cv	cv	CV
Non- Economically Disadvantaged	cv	N<10	N<10	N<10	N<10	N<10	RV	RV	30.00	20.00	50.00	57.25	cv	cv	cv	CV	cv	cv
Students with Disabilities	cv	N<10	N<10	N<10	N<10	N<10	N<10	N<10	N<10	N<10	N<10	8.74	cv	CV	cv	CV	cv	CV
Students without Disabilities	cv	RV	34.48	RV	13.79	37.93	RV	RV	36.84	15.79	52.63	46.19	cv	CV	cv	cv	cv	cv
Students with the m	nost significa	ant cognitive dis	abilities who ta	ake an alternat	te assessment:	RV (RV %)						RV (RV %)						CV (CV %)
Current English Learners (EL)	cv												cv	cv	cv	cv	cv	cv
Non-English Learners (includes Former EL Monitored 1-4 years)	cv	RV	33.33	RV	13.33	36.67	RV	RV	31.82	13.64	45.45	43.55	cv	cv	cv	cv	cv	cv
Former English Learner (Monitored 1-4 years)	cv												cv	cv	cv	CV	cv	CV
Recently Arrived Er Number (Percent)	nglish Learn	ers (RAEL) Exc	luded from Acc	countability Inc	dicators:	RV (RV %)						RV (RV %)						(%)
Homeless	CV												cv	cv	cv	CV	cv	CV
Children in Foster Care	cv						N<10	N<10	N<10	N<10	N<10	24.16	cv	CV	cv	CV	cv	CV
Children with Parent that is Military Connected	cv						N<10	N<10	N<10	N<10	N<10	54.91	cv	cv	cv	cv	cv	cv






				2017-2018					201	8-2019					201	9-2020		
	% Tested 2019-2020	In Need of Support	Close	Ready	Exceeding	Ready or Exceeding	In Need of Support	Close	Ready	Exceeding	Ready or Exceeding	State Avg Ready or Exceeding	In Need of Support	Close	Ready	Exceeding	Ready or Exceeding	State Avg Ready or Exceeding
Gifted and Talented	cv	N<10	N<10	N<10	N<10	N<10	N<10	N<10	N<10	N<10	N<10	83.35	cv	cv	cv	cv	cv	cv
Female Students	CV	RV	RV	6.67	20.00	26.67	RV	RV	30.00	30.00	60.00	49.46	cv	CV	cv	CV	CV	CV
Male Students	cv	RV	RV	40.00	6.67	46.67	RV	RV	33.33	<5%	33.33	34.00	cv	CV	cv	CV	cv	cv
Migrant	CV												CV	CV	cv	cv	CV	CV



MODULE: Achie	evement																	
										8-2019					201	9-2020		
	% Tested 2019-2020	In Need of Support	Close	Ready	Exceeding	Ready or Exceeding	In Need of Support	Close	Ready	Exceeding	Ready or Exceeding	State Avg Ready or Exceeding	In Need of Support	Close	Ready	Exceeding	Ready or Exceeding	State Avg Ready or Exceeding
10th Grade Mat	thematics																	
All Students Percentage of Students	CV	43.33	33.33	RV	RV	23.33	RV	RV	27.27	<5%	27.27	28.89	cv	CV	cv	cv	cv	cv
All Students Numb Students	per of	13	10	RV	RV	RV	RV	RV	RV	RV	RV		cv	cv	CV	cv	CV	
African American	cv												cv	cv	cv	cv	cv	cv
Hispanic	cv												cv	cv	cv	cv	cv	cv
Caucasian	cv	43.33	33.33	RV	RV	23.33	RV	RV	27.27	<5%	27.27	36.09	cv	cv	cv	cv	cv	cv
Economically Disadvantaged	cv	45.83	RV	RV	<5%	25.00	RV	RV	8.33	<5%	8.33	18.95	cv	cv	CV	cv	CV	CV
Non- Economically Disadvantaged	cv	N<10	N<10	N<10	N<10	N<10	RV	RV	50.00	<5%	50.00	43.54	cv	CV	cv	cv	cv	CV
Students with Disabilities	cv	N<10	N<10	N<10	N<10	N<10	N<10	N<10	N<10	N<10	N<10	6.19	cv	cv	cv	cv	cv	cv
Students without Disabilities	CV	41.38	34.48	RV	RV	24.14	RV	RV	31.58	<5%	31.58	32.14	cv	cv	cv	cv	cv	cv
Students with the r Number (Percent)		ant cognitive dis	abilities who ta	ake an alternat	te assessment:	RV (RV %)						RV (RV %)						CV (CV %)
Current English Learners (EL)	CV												cv	cv	cv	cv	cv	cv
Non-English Learners (includes Former EL Monitored 1-4 years)	cv	43.33	33.33	RV	RV	23.33	RV	RV	27.27	<5%	27.27	30.40	cv	cv	cv	CV	cv	cv
Former English Learner (Monitored 1-4 years)	cv												cv	cv	cv	CV	cv	cv
Recently Arrived E Number (Percent)	-	ers (RAEL) Exc	luded from Acc	countability Ind	dicators:	RV (RV %)						RV (RV %)						(%)
Homeless	cv												cv	CV	CV	CV	cv	cv
Children in Foster Care	CV						N<10	N<10	N<10	N<10	N<10	6.67	cv	cv	CV	CV	cv	cv
Children with Parent that is Military Connected	cv						N<10	N<10	N<10	N<10	N<10	40.17	cv	cv	cv	CV	cv	cv





				2017-2018					201	8-2019					201	9-2020		
	% Tested 2019-2020	In Need of Support	Close	Ready	Exceeding	Ready or Exceeding	In Need of Support	Close	Ready	Exceeding	Ready or Exceeding	State Avg Ready or Exceeding	In Need of Support	Close	Ready	Exceeding	Ready or Exceeding	State Avg Ready or Exceeding
Gifted and Talented	cv	N<10	N<10	N<10	N<10	N<10	N<10	N<10	N<10	N<10	N<10	69.66	cv	cv	cv	cv	cv	cv
Female Students	cv	RV	RV	6.67	6.67	13.33	RV	RV	30.00	<5%	30.00	29.43	cv	CV	cv	cv	cv	cv
Male Students	cv	RV	RV	26.67	6.67	33.33	RV	RV	25.00	<5%	25.00	28.38	cv	cv	cv	CV	cv	cv
Migrant	CV												cv	cv	cv	CV	CV	cv



MODULE: Achie	evement																	
										8-2019					201	9-2020		
	% Tested 2019-2020	In Need of Support	Close	Ready	Exceeding	Ready or Exceeding	In Need of Support	Close	Ready	Exceeding	Ready or Exceeding	State Avg Ready or Exceeding	In Need of Support	Close	Ready	Exceeding	Ready or Exceeding	State Avg Ready or Exceeding
10th Grade Scie	ence																	
All Students Percentage of Students	cv	RV	RV	30.00	10.00	40.00	RV	RV	40.91	<5%	45.45	32.84	cv	CV	cv	CV	cv	cv
All Students Number Students	er of	RV	RV	RV	RV	12	RV	RV	RV	RV	10		CV	cv	cv	cv	cv	
African American	cv												cv	cv	cv	CV	CV	CV
Hispanic	cv												cv	cv	cv	cv	cv	cv
Caucasian	CV	RV	RV	30.00	10.00	40.00	RV	RV	40.91	<5%	45.45	40.93	cv	CV	cv	CV	cv	CV
Economically Disadvantaged	cv	RV	RV	29.17	8.33	37.50	RV	RV	33.33	<5%	33.33	22.48	CV	cv	cv	CV	cv	CV
Non- Economically Disadvantaged	cv	N<10	N<10	N<10	N<10	N<10	RV	RV	50.00	10.00	60.00	47.96	cv	cv	cv	CV	cv	cv
Students with Disabilities	cv	N<10	N<10	N<10	N<10	N<10	N<10	N<10	N<10	N<10	N<10	6.38	cv	CV	cv	CV	cv	cv
Students without Disabilities	cv	RV	RV	31.03	10.34	41.38	RV	RV	47.37	5.26	52.63	36.27	cv	CV	cv	cv	cv	cv
Students with the m Number (Percent)	nost significa	ant cognitive dis	sabilities who ta	ake an alternat	te assessment:	RV (RV %)						RV (RV %)						CV (CV %)
Current English Learners (EL)	cv												cv	cv	cv	cv	cv	cv
Non-English Learners (includes Former EL Monitored 1-4 years)	CV	RV	RV	30.00	10.00	40.00	RV	RV	40.91	<5%	45.45	34.71	cv	cv	cv	cv	cv	cv
Former English Learner (Monitored 1-4 years)	cv												CV	cv	cv	CV	cv	CV
Recently Arrived Er Number (Percent)	nglish Learn	ers (RAEL) Exc	cluded from Acc	countability Inc	dicators:	RV (RV %)						RV (RV %)						(%)
Homeless	CV												cv	cv	cv	CV	cv	cv
Children in Foster Care	cv						N<10	N<10	N<10	N<10	N<10	10.79	CV	cv	cv	CV	cv	CV
Children with Parent that is Military Connected	cv						N<10	N<10	N<10	N<10	N<10	45.80	CV	cv	cv	CV	cv	cv



				2017-2018					201	8-2019					201	9-2020		
	% Tested 2019-2020	In Need of Support	Close	Ready	Exceeding	Ready or Exceeding	In Need of Support	Close	Ready	Exceeding	Ready or Exceeding	State Avg Ready or Exceeding	In Need of Support	Close	Ready	Exceeding	Ready or Exceeding	State Avg Ready or Exceeding
Gifted and Talented	cv	N<10	N<10	N<10	N<10	N<10	N<10	N<10	N<10	N<10	N<10	73.34	cv	cv	cv	cv	cv	cv
Female Students	CV	RV	RV	20.00	20.00	40.00	RV	RV	40.00	10.00	50.00	34.40	cv	CV	cv	CV	CV	cv
Male Students	CV	RV	RV	40.00	<5%	40.00	RV	RV	41.67	<5%	41.67	31.36	cv	CV	cv	cv	cv	cv
Migrant	cv												cv	cv	cv	CV	cv	cv



MODULE: Growth

															2019-2			
	English Language Arts (ELA)	Math	Average ELA + Math (Content)	Science	ELP*	Content** with ELP	English Language Arts (ELA)	Math	Average ELA + Math (Content)	Science	ELP*	Content** with ELP	English Language Arts (ELA)	Math	Average ELA + Math (Content)	Science	ELP*	Content** with ELP
Grade 3																		
All Students	80.9486	84.9268	82.9377	N/A	N<10		82.5810	84.8151	83.6980	N/A	N<10		cv	cv	cv	N/A	cv	cv
African-American				N/A						N/A			cv	cv	cv	N/A	cv	cv
Hispanic				N/A						N/A			cv	cv	cv	N/A	cv	cv
Caucasian	80.9486	84.9268	82.9377	N/A	N<10		82.5810	84.8151	83.6980	N/A	N<10		cv	cv	cv	N/A	cv	cv
Economically Disadvantaged	80.5386	84.8827	82.7106	N/A	N<10		81.0054	84.5144	82.7599	N/A	N<10		cv	cv	cv	N/A	cv	cv
Non-Economically Disadvantaged	N<10	N<10	N<10	N/A	N<10		N<10	N<10	N<10	N/A	N<10		cv	cv	cv	N/A	cv	cv
Students with Disabilities	N<10	N<10	N<10	N/A	N<10		N<10	N<10	N<10	N/A	N<10		cv	cv	cv	N/A	cv	cv
Students without Disabilities	81.8947	85.4288	83.6617	N/A	N<10		83.3544	84.6791	84.0168	N/A	N<10		cv	cv	cv	N/A	cv	cv
Current English Learners (EL)				N/A						N/A			cv	cv	cv	N/A	cv	cv
Non-English Learners (includes Former EL Monitored 1-4 years)	80.9486	84.9268	82.9377	N/A	N<10		82.5810	84.8151	83.6980	N/A	N<10		cv	cv	cv	N/A	cv	cv
Former English Learner (Monitored 1-4 years)				N/A						N/A			cv	cv	cv	N/A	cv	cv
Homeless				N/A						N/A			cv	cv	cv	N/A	cv	cv
Children in Foster Care				N/A						N/A			cv	cv	cv	N/A	cv	cv
Children with Parent that is Military Connected				N/A						N/A			cv	cv	cv	N/A	cv	cv
Gifted and Talented				N/A						N/A			cv	cv	cv	N/A	cv	cv
Female Students	83.0751	90.3876	86.7313	N/A	N<10		N<10	N<10	N<10	N/A	N<10		cv	cv	cv	N/A	cv	cv
Male Students	78.9640	79.8301	79.3970	N/A	N<10		79.1351	83.2730	81.2040	N/A	N<10		cv	cv	cv	N/A	cv	cv
Migrant				N/A						N/A			cv	cv	cv	N/A	cv	cv

CV is shown instead of a value because the ACT Aspire assessment was not given in school year 2019-2020 due to the COVID-19 outbreak.

*ELP is English Learner Progress toward English language proficiency from ELPA21. Content with ELP is the school growth score. ELP is proportionately weighted in school growth depending on the percentage of students with ELP growth. Schools without a tested grade get growth from their paired school.

															2019-2			
	English Language Arts (ELA)	Math	Average ELA + Math (Content)	Science	ELP*	Content** with ELP	English Language Arts (ELA)	Math	Average ELA + Math (Content)	Science	ELP*	Content** with ELP	English Language Arts (ELA)	Math	Average ELA + Math (Content)	Science	ELP*	Content** with ELP
Grade 4																		
All Students	78.6062	77.8367	78.2215	80.1646	N<10		76.3151	74.2167	75.2659	78.1633	N<10		cv	cv	cv	cv	cv	cv
African-American	N<10	N<10	N<10	N<10	N<10								cv	cv	cv	cv	cv	cv
Hispanic	N<10	N<10	N<10	N<10	N<10								cv	cv	cv	cv	cv	cv
Caucasian	77.0941	77.3291	77.2116	79.5073	N<10		76.3151	74.2167	75.2659	78.1633	N<10		cv	cv	cv	cv	cv	cv
Economically Disadvantaged	78.6134	77.4482	78.0308	79.9501	N<10		74.5189	73.4190	73.9690	79.2663	N<10		cv	cv	cv	cv	cv	cv
Non-Economically Disadvantaged	N<10	N<10	N<10	N<10	N<10		N<10	N<10	N<10	N<10	N<10		cv	cv	cv	cv	cv	cv
Students with Disabilities	N<10	N<10	N<10	N<10	N<10		N<10	N<10	N<10	N<10	N<10		cv	cv	cv	cv	cv	cv
Students without Disabilities	79.3214	79.6881	79.5048	80.4907	N<10		76.8381	75.6722	76.2552	77.3292	N<10		cv	cv	cv	cv	cv	cv
Current English Learners (EL)													cv	cv	cv	cv	cv	cv
Non-English Learners (includes Former EL Monitored 1-4 years)	78.6062	77.8367	78.2215	80.1646	N<10		76.3151	74.2167	75.2659	78.1633	N<10		cv	cv	cv	cv	cv	cv
Former English Learner (Monitored 1-4 years)													cv	cv	cv	cv	cv	cv
Homeless	N<10	N<10	N<10	N<10	N<10								cv	cv	cv	cv	cv	cv
Children in Foster Care													cv	cv	cv	cv	cv	cv
Children with Parent that is Military Connected													cv	cv	cv	cv	cv	cv
Gifted and Talented													cv	cv	cv	cv	cv	cv
Female Students	76.2785	77.3152	76.7969	79.1705	N<10		78.3168	72.0155	75.1661	72.3378	N<10		cv	cv	cv	cv	cv	cv
Male Students	82.5634	78.7232	80.6433	81.8545	N<10		75.0199	75.6410	75.3304	81.9328	N<10		cv	cv	cv	cv	cv	cv
Migrant													cv	cv	cv	cv	cv	cv

CV is shown instead of a value because the ACT Aspire assessment was not given in school year 2019-2020 due to the COVID-19 outbreak.



*ELP is English Learner Progress toward English language proficiency from ELPA21. Content with ELP is the school growth score. ELP is proportionately weighted in school growth depending on the percentage of students with ELP growth. Schools without a tested grade get growth from their paired school.



MODULE: Growth

															2019-2			
	English Language Arts (ELA)	Math	Average ELA + Math (Content)	Science	ELP*	Content** with ELP	English Language Arts (ELA)	Math	Average ELA + Math (Content)	Science	ELP*	Content** with ELP	English Language Arts (ELA)	Math	Average ELA + Math (Content)	Science	ELP*	Content** with ELP
Grade 5																		
All Students	84.1520	78.0732	81.1126	81.5523	N<10		79.9187	76.1587	78.0387	72.1718	N<10		cv	cv	cv	cv	cv	cv
African-American							N<10	N<10	N<10	N<10	N<10		cv	cv	cv	cv	cv	cv
Hispanic	N<10	N<10	N<10	N<10	N<10		N<10	N<10	N<10	N<10	N<10		cv	cv	cv	cv	cv	cv
Caucasian	84.3745	78.0303	81.2024	81.1248	N<10		80.1117	77.0789	78.5953	72.5018	N<10		cv	cv	cv	cv	cv	cv
Economically Disadvantaged	82.3200	78.0566	80.1883	81.2170	N<10		77.2282	76.3652	76.7967	73.0635	N<10		cv	cv	cv	cv	cv	cv
Non-Economically Disadvantaged	87.8161	78.1065	82.9613	82.1924	N<10		85.0306	75.7663	80.3984	70.4777	N<10		cv	cv	cv	cv	cv	cv
Students with Disabilities	N<10	N<10	N<10	N<10	N<10		N<10	N<10	N<10	N<10	N<10		cv	cv	cv	cv	cv	cv
Students without Disabilities	85.2888	75.8393	80.5640	82.1761	N<10		81.4392	75.9193	78.6793	71.7597	N<10		cv	cv	cv	cv	cv	cv
Current English Learners (EL)													cv	cv	cv	cv	cv	cv
Non-English Learners (includes Former EL Monitored 1-4 years)	84.1520	78.0732	81.1126	81.5523	N<10		79.9187	76.1587	78.0387	72.1718	N<10		cv	cv	cv	cv	cv	cv
Former English Learner (Monitored 1-4 years)													cv	cv	cv	cv	cv	cv
Homeless													cv	cv	cv	cv	cv	cv
Children in Foster Care													cv	cv	cv	cv	cv	cv
Children with Parent that is Military Connected													cv	cv	cv	cv	cv	cv
Gifted and Talented	N<10	N<10	N<10	N<10	N<10		N<10	N<10	N<10	N<10	N<10		cv	cv	cv	cv	cv	cv
Female Students	87.3920	71.5253	79.4586	80.8310	N<10		78.3770	73.3809	75.8790	70.3100	N<10		cv	cv	cv	cv	cv	cv
Male Students	82.3007	81.8149	82.0578	81.9851	N<10		82.4413	80.7041	81.5727	75.2185	N<10		cv	cv	cv	cv	cv	cv
Migrant													cv	cv	cv	cv	cv	cv

CV is shown instead of a value because the ACT Aspire assessment was not given in school year 2019-2020 due to the COVID-19 outbreak.

*ELP is English Learner Progress toward English language proficiency from ELPA21. Content with ELP is the school growth score. ELP is proportionately weighted in school growth depending on the percentage of students with ELP growth. Schools without a tested grade get growth from their paired school.

													,					
															2019-2			
	English Language Arts (ELA)	Math	Average ELA + Math (Content)	Science	ELP*	Content** with ELP	English Language Arts (ELA)	Math	Average ELA + Math (Content)	Science	ELP*	Content** with ELP	English Language Arts (ELA)	Math	Average ELA + Math (Content)	Science	ELP*	Content** with ELP
Grade 6																		
All Students	83.6035	81.4757	82.5396	80.4776	N<10		82.1775	90.9873	86.5824	84.6992	N<10		cv	cv	cv	cv	cv	cv
African-American													cv	cv	cv	cv	cv	cv
Hispanic	N<10	N<10	N<10	N<10	N<10		N<10	N<10	N<10	N<10	N<10		cv	cv	cv	cv	cv	cv
Caucasian	83.6503	82.1640	82.9071	81.2964	N<10		82.6461	91.5365	87.0913	84.2427	N<10		cv	cv	cv	cv	cv	cv
Economically Disadvantaged	82.1452	78.4132	80.2792	81.6972	N<10		82.0560	85.1882	83.6221	83.7245	N<10		cv	cv	cv	cv	cv	cv
Non-Economically Disadvantaged	N<10	N<10	N<10	N<10	N<10		N<10	N<10	N<10	N<10	N<10		cv	cv	cv	cv	cv	cv
Students with Disabilities	N<10	N<10	N<10	N<10	N<10		N<10	N<10	N<10	N<10	N<10		cv	cv	cv	cv	cv	cv
Students without Disabilities	84.3222	81.6511	82.9867	81.3869	N<10		83.5426	94.7904	89.1665	83.9809	N<10		cv	cv	cv	cv	cv	cv
Current English Learners (EL)													cv	cv	cv	cv	cv	cv
Non-English Learners (includes Former EL Monitored 1-4 years)	83.6035	81.4757	82.5396	80.4776	N<10		82.1775	90.9873	86.5824	84.6992	N<10		cv	cv	cv	cv	cv	cv
Former English Learner (Monitored 1-4 years)													cv	cv	cv	cv	cv	cv
Homeless													cv	cv	cv	cv	cv	cv
Children in Foster Care													cv	cv	cv	cv	cv	cv
Children with Parent that is Military Connected													cv	cv	cv	cv	cv	cv
Gifted and Talented	N<10	N<10	N<10	N<10	N<10		N<10	N<10	N<10	N<10	N<10		cv	cv	cv	cv	cv	cv
Female Students	84.2078	82.2892	83.2485	76.2154	N<10		84.6437	98.2380	91.4408	84.0605	N<10		cv	cv	cv	cv	cv	cv
Male Students	82.9993	80.6623	81.8308	85.0239	N<10		80.6199	86.4080	83.5139	85.1027	N<10		cv	cv	cv	cv	cv	cv
Migrant													cv	cv	cv	cv	cv	cv

CV is shown instead of a value because the ACT Aspire assessment was not given in school year 2019-2020 due to the COVID-19 outbreak.



*ELP is English Learner Progress toward English language proficiency from ELPA21. Content with ELP is the school growth score. ELP is proportionately weighted in school growth depending on the percentage of students with ELP growth. Schools without a tested grade get growth from their paired school.



MODULE: Growth

															2019-2			
	English Language Arts (ELA)	Math	Average ELA + Math (Content)	Science	ELP*	Content** with ELP	English Language Arts (ELA)	Math	Average ELA + Math (Content)	Science	ELP*	Content** with ELP	English Language Arts (ELA)	Math	Average ELA + Math (Content)	Science	ELP*	Content** with ELP
Grade 7																		
All Students	74.8940	76.8038	75.8489	76.5531	N<10		75.1330	75.9920	75.5625	76.3164	N<10		cv	cv	cv	cv	cv	cv
African-American													cv	cv	cv	cv	cv	cv
Hispanic	N<10	N<10	N<10	N<10	N<10		N<10	N<10	N<10	N<10	N<10		cv	cv	cv	cv	cv	cv
Caucasian	75.6047	77.3594	76.4820	76.5444	N<10		75.4688	75.5951	75.5319	76.0974	N<10		cv	cv	cv	cv	CV	cv
Economically Disadvantaged	74.5411	74.2475	74.3943	74.3937	N<10		74.1352	76.8671	75.5012	75.0255	N<10		cv	cv	cv	cv	cv	cv
Non-Economically Disadvantaged	75.3012	79.7534	77.5273	79.0447	N<10		N<10	N<10	N<10	N<10	N<10		cv	cv	cv	cv	cv	cv
Students with Disabilities	N<10	N<10	N<10	N<10	N<10		N<10	N<10	N<10	N<10	N<10		cv	cv	cv	cv	cv	cv
Students without Disabilities	76.1125	79.6738	77.8931	77.5480	N<10		75.7817	75.9804	75.8810	76.8490	N<10		cv	cv	cv	cv	cv	cv
Current English Learners (EL)													cv	cv	cv	cv	cv	cv
Non-English Learners (includes Former EL Monitored 1-4 years)	74.8940	76.8038	75.8489	76.5531	N<10		75.1330	75.9920	75.5625	76.3164	N<10		cv	cv	cv	cv	cv	cv
Former English Learner (Monitored 1-4 years)													cv	cv	cv	cv	cv	cv
Homeless							N<10	N<10	N<10	N<10	N<10		cv	cv	cv	cv	cv	cv
Children in Foster Care													cv	cv	cv	cv	cv	cv
Children with Parent that is Military Connected													cv	cv	cv	cv	cv	cv
Gifted and Talented	N<10	N<10	N<10	N<10	N<10		N<10	N<10	N<10	N<10	N<10		cv	cv	cv	cv	cv	cv
Female Students	77.8381	83.6458	80.7419	77.1991	N<10		78.4193	76.4287	77.4240	78.9649	N<10		cv	cv	cv	cv	cv	cv
Male Students	72.3424	70.8741	71.6083	75.9932	N<10		71.8467	75.5553	73.7010	73.8334	N<10		cv	cv	cv	cv	cv	cv
Migrant													cv	cv	cv	cv	cv	cv

CV is shown instead of a value because the ACT Aspire assessment was not given in school year 2019-2020 due to the COVID-19 outbreak.

*ELP is English Learner Progress toward English language proficiency from ELPA21. Content with ELP is the school growth score. ELP is proportionately weighted in school growth depending on the percentage of students with ELP growth. Schools without a tested grade get growth from their paired school.

															2019-2			
	English Language Arts (ELA)	Math	Average ELA + Math (Content)	Science	ELP*	Content** with ELP	English Language Arts (ELA)	Math	Average ELA + Math (Content)	Science	ELP*	Content** with ELP	English Language Arts (ELA)	Math	Average ELA + Math (Content)	Science	ELP*	Content** with ELP
Grade 8																		
All Students	77.6411	79.9461	78.7936	77.6913	N<10		78.0988	77.2980	77.6984	76.8043	N<10		cv	cv	cv	cv	cv	cv
African-American													cv	cv	cv	cv	cv	cv
Hispanic	N<10	N<10	N<10	N<10	N<10		N<10	N<10	N<10	N<10	N<10		cv	cv	cv	cv	cv	cv
Caucasian	77.8224	80.2498	79.0361	77.7616	N<10		78.5038	77.7018	78.1028	77.5283	N<10		cv	cv	cv	cv	cv	cv
Economically Disadvantaged	77.9466	78.5804	78.2635	76.0993	N<10		79.3280	78.4108	78.8694	78.5650	N<10		cv	cv	cv	cv	cv	cv
Non-Economically Disadvantaged	76.9996	82.8141	79.9069	80.8753	N<10		76.8696	76.1852	76.5274	75.0437	N<10		cv	cv	cv	cv	cv	cv
Students with Disabilities	N<10	N<10	N<10	N<10	N<10		N<10	N<10	N<10	N<10	N<10		cv	cv	cv	cv	cv	cv
Students without Disabilities	76.8714	82.2753	79.5733	78.4833	N<10		78.1648	78.6420	78.4034	78.0929	N<10		cv	cv	cv	cv	cv	cv
Current English Learners (EL)													cv	cv	cv	cv	cv	cv
Non-English Learners (includes Former EL Monitored 1-4 years)	77.6411	79.9461	78.7936	77.6913	N<10		78.0988	77.2980	77.6984	76.8043	N<10		cv	cv	cv	cv	cv	cv
Former English Learner (Monitored 1-4 years)	N<10	N<10	N<10	N<10	N<10								cv	cv	cv	cv	cv	cv
Homeless													cv	cv	cv	cv	cv	cv
Children in Foster Care							N<10	N<10	N<10	N<10	N<10		cv	cv	cv	cv	cv	cv
Children with Parent that is Military Connected													cv	cv	cv	cv	cv	cv
Gifted and Talented	75.4337	84.3500	79.8919	81.1085	N<10		N<10	N<10	N<10	N<10	N<10		cv	cv	cv	cv	cv	CV
Female Students	80.0843	79.4396	79.7620	76.5745	N<10		77.3452	75.9156	76.6304	80.5581	N<10		cv	cv	cv	cv	cv	cv
Male Students	73.7727	80.7481	77.2604	79.6204	N<10		78.7365	78.4677	78.6021	73.6280	N<10		cv	cv	cv	cv	cv	cv
Migrant													cv	cv	cv	cv	cv	cv

CV is shown instead of a value because the ACT Aspire assessment was not given in school year 2019-2020 due to the COVID-19 outbreak.



*ELP is English Learner Progress toward English language proficiency from ELPA21. Content with ELP is the school growth score. ELP is proportionately weighted in school growth depending on the percentage of students with ELP growth. Schools without a tested grade get growth from their paired school.



MODULE: Growth

															2019-2			
	English Language Arts (ELA)	Math	Average ELA + Math (Content)	Science	ELP*	Content** with ELP	English Language Arts (ELA)	Math	Average ELA + Math (Content)	Science	ELP*	Content** with ELP	English Language Arts (ELA)	Math	Average ELA + Math (Content)	Science	ELP*	Content** with ELP
Grade 9																		
All Students	79.5359	82.3646	80.9503	81.8703	N<10		82.3161	82.3391	82.3276	80.8063	N<10		cv	cv	cv	cv	cv	cv
African-American													cv	cv	cv	cv	cv	cv
Hispanic							N<10	N<10	N<10	N<10	N<10		cv	cv	cv	cv	cv	cv
Caucasian	79.5359	82.3646	80.9503	81.8703	N<10		82.0490	82.4629	82.2559	80.8383	N<10		cv	cv	cv	cv	cv	cv
Economically Disadvantaged	75.9824	78.4989	77.2407	78.2363	N<10		82.9637	82.5864	82.7750	78.8060	N<10		cv	cv	cv	cv	cv	cv
Non-Economically Disadvantaged	83.3855	86.5525	84.9690	85.8070	N<10		81.5067	82.0299	81.7683	83.3068	N<10		cv	cv	cv	cv	cv	cv
Students with Disabilities	N<10	N<10	N<10	N<10	N<10		N<10	N<10	N<10	N<10	N<10		cv	cv	cv	cv	cv	cv
Students without Disabilities	79.0163	83.0542	81.0352	81.9071	N<10		82.2287	80.9238	81.5762	81.8025	N<10		cv	cv	cv	cv	cv	cv
Current English Learners (EL)													cv	cv	cv	cv	cv	cv
Non-English Learners (includes Former EL Monitored 1-4 years)	79.5359	82.3646	80.9503	81.8703	N<10		82.3161	82.3391	82.3276	80.8063	N<10		cv	cv	cv	cv	cv	cv
Former English Learner (Monitored 1-4 years)													cv	cv	cv	cv	cv	cv
Homeless	N<10	N<10	N<10	N<10	N<10								cv	cv	cv	cv	cv	cv
Children in Foster Care													cv	cv	cv	cv	cv	cv
Children with Parent that is Military Connected	N<10	N<10	N<10	N<10	N<10								cv	cv	cv	cv	cv	cv
Gifted and Talented	N<10	N<10	N<10	N<10	N<10		81.2022	75.1515	78.1769	81.0335	N<10		cv	cv	cv	cv	cv	cv
Female Students	80.9567	83.2294	82.0931	84.5104	N<10		82.4134	84.4159	83.4146	82.5180	N<10		cv	cv	cv	cv	cv	cv
Male Students	77.9967	81.4278	79.7122	79.0101	N<10		82.1509	78.8085	80.4797	77.8965	N<10		cv	cv	cv	cv	cv	cv
Migrant													cv	cv	cv	cv	cv	cv

CV is shown instead of a value because the ACT Aspire assessment was not given in school year 2019-2020 due to the COVID-19 outbreak.

*ELP is English Learner Progress toward English language proficiency from ELPA21. Content with ELP is the school growth score. ELP is proportionately weighted in school growth depending on the percentage of students with ELP growth. Schools without a tested grade get growth from their paired school.

															2019-2			
	English Language Arts (ELA)	Math	Average ELA + Math (Content)	Science	ELP*	Content** with ELP	English Language Arts (ELA)	Math	Average ELA + Math (Content)	Science	ELP*	Content** with ELP	English Language Arts (ELA)	Math	Average ELA + Math (Content)	Science	ELP*	Content** with ELP
Grade 10																		
All Students	78.4714	79.3444	78.9079	82.3223	N<10		74.6848	75.7468	75.2158	76.7105	N<10		cv	cv	cv	cv	cv	cv
African-American													cv	cv	cv	cv	cv	cv
Hispanic													cv	cv	cv	cv	cv	CV
Caucasian	78.4714	79.3444	78.9079	82.3223	N<10		74.6848	75.7468	75.2158	76.7105	N<10		cv	cv	cv	cv	cv	cv
Economically Disadvantaged	77.4568	80.6131	79.0350	82.1220	N<10		73.5123	76.4526	74.9824	78.4316	N<10		cv	cv	cv	cv	cv	cv
Non-Economically Disadvantaged	N<10	N<10	N<10	N<10	N<10		76.0919	74.8998	75.4959	74.6453	N<10		cv	cv	cv	cv	cv	cv
Students with Disabilities	N<10	N<10	N<10	N<10	N<10		N<10	N<10	N<10	N<10	N<10		cv	cv	cv	cv	cv	cv
Students without Disabilities	78.5165	79.5697	79.0431	82.4028	N<10		72.4757	75.7601	74.1179	76.1614	N<10		cv	cv	cv	cv	cv	cv
Current English Learners (EL)													cv	cv	cv	cv	cv	cv
Non-English Learners (includes Former EL Monitored 1-4 years)	78.4714	79.3444	78.9079	82.3223	N<10		74.6848	75.7468	75.2158	76.7105	N<10		cv	cv	cv	cv	cv	cv
Former English Learner (Monitored 1-4 years)													cv	cv	cv	cv	cv	cv
Homeless													cv	cv	cv	cv	cv	cv
Children in Foster Care							N<10	N<10	N<10	N<10	N<10		cv	cv	cv	cv	cv	cv
Children with Parent that is Military Connected							N<10	N<10	N<10	N<10	N<10		cv	cv	cv	cv	cv	cv
Gifted and Talented	N<10	N<10	N<10	N<10	N<10		N<10	N<10	N<10	N<10	N<10		cv	cv	cv	cv	cv	cv
Female Students	78.6295	79.9011	79.2653	84.7014	N<10		78.6173	78.2941	78.4557	82.2825	N<10		cv	cv	cv	cv	cv	cv
Male Students	78.3021	78.7480	78.5250	79.7732	N<10		71.4078	73.6239	72.5159	72.0672	N<10		cv	cv	cv	cv	cv	cv
Migrant													cv	cv	cv	cv	cv	cv

CV is shown instead of a value because the ACT Aspire assessment was not given in school year 2019-2020 due to the COVID-19 outbreak.



*ELP is English Learner Progress toward English language proficiency from ELPA21. Content with ELP is the school growth score. ELP is proportionately weighted in school growth depending on the percentage of students with ELP growth. Schools without a tested grade get growth from their paired school.



MODULE: Growth

													,					
															2019-2			
	English Language Arts (ELA)	Math	Average ELA + Math (Content)	Science	ELP*	Content** with ELP	English Language Arts (ELA)	Math	Average ELA + Math (Content)	Science	ELP*	Content** with ELP	English Language Arts (ELA)	Math	Average ELA + Math (Content)	Science	ELP*	Content** with ELP
All Grades																		
All Students	79.8726	80.0729	79.9727	80.0854	N<10		78.9146	79.7894	79.3520	78.0508	N<10		cv	cv	cv	cv	cv	cv
African-American	N<10	N<10	N<10	N<10	N<10		N<10	N<10	N<10	N<10	N<10		cv	cv	cv	cv	cv	cv
Hispanic	N<10	N<10	N<10	N<10	N<10		N<10	N<10	N<10	N<10	N<10		cv	cv	cv	cv	cv	cv
Caucasian	79.8411	80.2805	80.0608	80.0807	N<10		79.0079	79.8886	79.4483	78.0760	N<10		cv	cv	cv	cv	cv	cv
Economically Disadvantaged	79.0893	79.1699	79.1296	79.4583	N<10		77.9742	79.1943	78.5843	78.1159	N<10		cv	cv	cv	cv	cv	cv
Non-Economically Disadvantaged	81.6001	82.0643	81.8322	81.3211	N<10		80.7192	80.9312	80.8252	77.9320	N<10		cv	cv	cv	cv	cv	cv
Students with Disabilities	77.5927	75.4501	76.5214	76.4967	N<10		76.8770	76.5485	76.7128	77.7443	N<10		cv	cv	cv	cv	cv	cv
Students without Disabilities	80.2602	80.8587	80.5594	80.6870	N<10		79.2953	80.3948	79.8450	78.1098	N<10		cv	cv	cv	cv	cv	cv
Current English Learners (EL)													cv	cv	cv	cv	cv	cv
Non-English Learners (includes Former EL Monitored 1-4 years)	79.8726	80.0729	79.9727	80.0854	N<10		78.9146	79.7894	79.3520	78.0508	N<10		cv	cv	cv	cv	cv	cv
Former English Learner (Monitored 1-4 years)	N<10	N<10	N<10	N<10	N<10								cv	cv	cv	cv	cv	cv
Homeless	N<10	N<10	N<10	N<10	N<10		N<10	N<10	N<10	N<10	N<10		cv	cv	cv	cv	cv	cv
Children in Foster Care							N<10	N<10	N<10	N<10	N<10		cv	cv	cv	cv	cv	cv
Children with Parent that is Military Connected	N<10	N<10	N<10	N<10	N<10		N<10	N<10	N<10	N<10	N<10		cv	cv	cv	cv	cv	cv
Gifted and Talented	78.6640	83.4483	81.0561	83.3779	N<10		79.4552	75.4935	77.4743	77.8700	N<10		cv	cv	cv	cv	cv	cv
Female Students	80.8503	80.9409	80.8956	79.6474	N<10		80.5017	80.3149	80.4083	78.3645	N<10		cv	cv	cv	cv	cv	cv
Male Students	78.8608	79.1747	79.0177	80.5595	N<10		77.4409	79.3014	78.3711	77.7498	N<10		cv	cv	cv	cv	cv	cv
Migrant													cv	cv	cv	cv	cv	cv

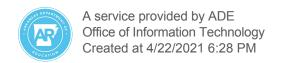
CV is shown instead of a value because the ACT Aspire assessment was not given in school year 2019-2020 due to the COVID-19 outbreak.

*ELP is English Learner Progress toward English language proficiency from ELPA21. Content with ELP is the school growth score. ELP is proportionately weighted in school growth depending on the percentage of students with ELP growth. Schools without a tested grade get growth from their paired school.



MODULE: English Language Proficiency of English Learners on English Language Proficiency Exam (ELPA21)

				2018-2019			2019-2020		
Number ELs Tested	Number ELs Proficient	Percent ELs Proficient	Number ELs Tested	Number ELs Proficient	Percent ELs Proficient	Number ELs Tested	Number ELs Proficient	Percent ELs Proficient	





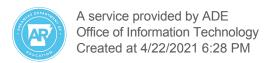
Mathematical Control	MODULE:	sqss																							
Part							2	018-2019											20	019-2020					
Mathematical Control				At Grade		Composite	GPA	Service	Science	Time	Readiness		Total			At Grade		Composite	GPA	Service	Science	Time	Readiness		То
Section Sect	Kindergarten																								
New Process of Proces	All Students																								cv
Maria Mari	African- American													CV	N/A	N/A	N/A	N/A	N/A	N/A	N/A	N/A	N/A	N/A	cv
Process	Hispanic													cv	N/A	N/A	N/A	N/A	N/A	N/A	N/A	N/A	N/A	N/A	cv
State Stat	Caucasian																								cv
Series Se	Economically Disadvantaged	71.43	N<10	N<10	N<10	N<10	N<10	N<10	N<10	N<10	N<10	N<10	71.43	cv	N/A	N/A	N/A	N/A	N/A	N/A	N/A	N/A	N/A	N/A	cv
State of the control	Non- Economically Disadvantaged	N<10	N<10	N<10	N<10	N<10	N<10	N<10	N<10	N<10	N<10	N<10	N<10	cv	N/A	N/A	N/A	N/A	N/A	N/A	N/A	N/A	N/A	N/A	cv
Note	Students with Disabilities	N<10	N<10	N<10	N<10	N<10	N<10	N<10	N<10	N<10	N<10	N<10	N<10	cv	N/A	N/A	N/A	N/A	N/A	N/A	N/A	N/A	N/A	N/A	cv
See	Students vithout Disabilities	70.00	N<10	N<10	N<10	N<10	N<10	N<10	N<10	N<10	N<10	N<10	70.00	cv	N/A	N/A	N/A	N/A	N/A	N/A	N/A	N/A	N/A	N/A	cv
Series of the se	Current English Learners (EL)													cv	N/A	N/A	N/A	N/A	N/A	N/A	N/A	N/A	N/A	N/A	cv
The series of th	Non-English Learners includes Former EL Monitored 1-4 (rears)	75.00	N<10	N<10	N<10	N<10	N<10	N<10	N<10	N<10	N<10	N<10	75.00	cv	N/A	N/A	N/A	N/A	N/A	N/A	N/A	N/A	N/A	N/A	CV
Heading Lighting Ligh	Former English Learner Monitored 1-4 years)													cv	N/A	N/A	N/A	N/A	N/A	N/A	N/A	N/A	N/A	N/A	cv
Selection of the content of the cont	Homeless																								cv
Field of the control	Children in Foster Care													cv	N/A	N/A	N/A	N/A	N/A	N/A	N/A	N/A	N/A	N/A	cv
Heried Reflect Selection	Children with Parent that is Military Connected													cv	N/A	N/A	N/A	N/A	N/A	N/A	N/A	N/A	N/A	N/A	cv
Students	Gifted and Falented													cv	N/A	N/A	N/A	N/A	N/A	N/A	N/A	N/A	N/A	N/A	cv
Student Stud	Female Students	86.67	N<10	N<10	N<10	N<10	N<10	N<10	N<10	N<10	N<10	N<10	86.67	cv	N/A	N/A	N/A	N/A	N/A	N/A	N/A	N/A	N/A	N/A	cv
Student Science Grade Credit Student Credit	Male Students	63.33	N<10	N<10	N<10	N<10	N<10	N<10	N<10	N<10	N<10	N<10	63.33	cv	N/A	N/A	N/A	N/A	N/A	N/A	N/A	N/A	N/A	N/A	cv
Student Science Final Grade Reading Science GPA Growth Composite Science Credits Sci	Migrant													cv	N/A	N/A	N/A	N/A	N/A	N/A	N/A	N/A	N/A	N/A	cv
Engagement & Achievement & At Growth Composite & GPA Service & Science & Time & Readiness & Credit & Benchmark & Credit & Benchmark & Credit & Cred							2	018-2019											20	019-2020					
Students 62.50 N<10 N<10 N<10 N<10 N<10 N<10 N<10 N<1				At Grade		Composite	GPA	Service	Science	Time	Readiness		Total			At Grade		Composite	GPA	Service	Science	Time	Readiness		Tot
rican CV N/A	Grade 1																								
perican	All Students African-																								cv
	American																								
	Hispanic Caucasian																								CV



Economically Disadvantaged	57.89	N<10	57.89	cv	N/A	cv																		
Non- Economically Disadvantaged	N<10	N<10	N<10	N<10	N<10	N<10	N<10	N<10	N<10	N<10	N<10	N<10	cv	N/A	cv									
Students with Disabilities	N<10	N<10	N<10	N<10	N<10	N<10	N<10	N<10	N<10	N<10	N<10	N<10	cv	N/A	cv									
Students without Disabilities	57.50	N<10	57.50	cv	N/A	cv																		
Current English Learners (EL)													cv	N/A	cv									
Non-English Learners (includes Former EL Monitored 1-4 years)	62.50	N<10	62.50	cv	N/A	cv																		
Former English Learner (Monitored 1-4 years)													cv	N/A	cv									
Homeless													cv	N/A	cv									
Children in Foster Care													cv	N/A	cv									
Children with Parent that is Military Connected													cv	N/A	cv									
Gifted and Talented													CV	N/A	cv									
Female Students	58.33	N<10	58.33	cv	N/A	cv																		
Male Students	66.67	N<10	66.67	cv	N/A	cv																		
Migrant													cv	N/A	cv									

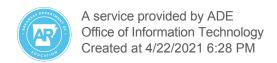


MODULE:	soss																							
						2	018-2019											20	019-2020					
	Student Engagement	Science Achievement	Reading At Grade Level	Science Growth		Final GPA >=2.8	Community Service Learning	Computer Science Credits	On- Time Credits	ACT Readiness Benchmark	AP/IB/Concurrent Credit	Total	Student Engagement	Science Achievement	Reading At Grade Level	Science Growth	ACT Composite >=19	Final GPA >=2.8	Community Service Learning	Computer Science Credits	On- Time Credits	ACT Readiness Benchmark	AP/IB/Concurrent Credit	То
Frade 2							N 40	Nudo	N -40	N -40	Nado	00.50	24										N/A	01/
Il Students frican-	68.52	N<10	N<10	N<10	N<10	N<10	N<10	N<10	N<10	N<10	N<10	68.52	cv	N/A N/A	N/A N/A	N/A N/A	N/A N/A	N/A N/A	N/A N/A	N/A N/A	N/A N/A	N/A N/A	N/A N/A	cv
merican Ispanic													cv	N/A	N/A	N/A	N/A	N/A	N/A	N/A	N/A	N/A	N/A	cv
aucasian	68.52	N<10	N<10	N<10	N<10	N<10	N<10	N<10	N<10	N<10	N<10	68.52		N/A	N/A	N/A	N/A	N/A	N/A	N/A	N/A	N/A	N/A	cv
conomically	60.00	N<10	N<10	N<10	N<10	N<10	N<10	N<10	N<10	N<10	N<10	60.00		N/A	N/A	N/A	N/A	N/A	N/A	N/A	N/A	N/A	N/A	cv
isadvantaged																								
lon- conomically Disadvantaged	N<10	N<10	N<10	N<10	N<10	N<10	N<10	N<10	N<10	N<10	N<10	N<10	cv	N/A	N/A	N/A	N/A	N/A	N/A	N/A	N/A	N/A	N/A	cv
Students with	N<10	N<10	N<10	N<10	N<10	N<10	N<10	N<10	N<10	N<10	N<10	N<10	cv	N/A	N/A	N/A	N/A	N/A	N/A	N/A	N/A	N/A	N/A	cv
Students vithout Disabilities	69.44	N<10	N<10	N<10	N<10	N<10	N<10	N<10	N<10	N<10	N<10	69.44	cv	N/A	N/A	N/A	N/A	N/A	N/A	N/A	N/A	N/A	N/A	cv
Current English Learners (EL)													cv	N/A	N/A	N/A	N/A	N/A	N/A	N/A	N/A	N/A	N/A	cv
lon-English earners includes former EL flonitored 1-4 ears)	68.52	N<10	N<10	N<10	N<10	N<10	N<10	N<10	N<10	N<10	N<10	68.52	cv	N/A	N/A	N/A	N/A	N/A	N/A	N/A	N/A	N/A	N/A	cv
ormer English earner Monitored 1-4 ears)													cv	N/A	N/A	N/A	N/A	N/A	N/A	N/A	N/A	N/A	N/A	cv
Homeless													cv	N/A	N/A	N/A	N/A	N/A	N/A	N/A	N/A	N/A	N/A	cv
Children in Foster Care													cv	N/A	N/A	N/A	N/A	N/A	N/A	N/A	N/A	N/A	N/A	cv
Children with Parent that is Military Connected													cv	N/A	N/A	N/A	N/A	N/A	N/A	N/A	N/A	N/A	N/A	cv
Gifted and													cv	N/A	N/A	N/A	N/A	N/A	N/A	N/A	N/A	N/A	N/A	cv
emale Students	59.09	N<10	N<10	N<10	N<10	N<10	N<10	N<10	N<10	N<10	N<10	59.09	cv	N/A	N/A	N/A	N/A	N/A	N/A	N/A	N/A	N/A	N/A	cv
Nale Students	75.00	N<10	N<10	N<10	N<10	N<10	N<10	N<10	N<10	N<10	N<10	75.00	cv	N/A	N/A	N/A	N/A	N/A	N/A	N/A	N/A	N/A	N/A	cv
Migrant													cv	N/A	N/A	N/A	N/A	N/A	N/A	N/A	N/A	N/A	N/A	cv
						_2	018-2019											_20	019-2020					
	Student Engagement	Science Achievement	Reading At Grade	Science Growth		Final GPA >=2.8	Community Service Learning	Computer Science Credits	On- Time Credits	ACT Readiness Benchmark	AP/IB/Concurrent Credit	Total	Student Engagement	Science Achievement	Reading At Grade	Science Growth	ACT Composite >=19	Final GPA >=2.8	Community Service Learning	Computer Science Credits	On- Time Credits	ACT Readiness Benchmark	AP/IB/Concurrent Credit	Tot
Frade 3			Level												Level									_
Il Students	74.00	62.50	60.87	N<10	N<10	N<10	N<10	N<10	N<10	N<10	N<10	65.97	cv	cv	cv	N/A	N/A	N/A	N/A	N/A	N/A	N/A	N/A	cv
African- American													cv	cv	cv	N/A	N/A	N/A	N/A	N/A	N/A	N/A	N/A	cv
lispanic													cv	cv	cv	N/A	N/A	N/A	N/A	N/A	N/A	N/A	N/A	cv
aucacian	74.00	62 50	60.87	N<10	N<10	N<10	N<10	N<10	N<10	N<10	N<10	65 97		CV	CV	N/A	N/A	N/A	N/A	N/A	N/A	N/A	N/A	CV





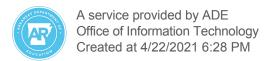
Economically Disadvantaged	71.05	50.00	52.94	N<10	58.33	cv	cv	cv	N/A	cv														
Non- Economically Disadvantaged	N<10	N<10	N<10	N<10	N<10	N<10	N<10	N<10	N<10	N<10	N<10	N<10	cv	cv	CV	N/A	cv							
Students with Disabilities	N<10	N<10	N<10	N<10	N<10	N<10	N<10	N<10	N<10	N<10	N<10	N<10	cv	cv	cv	N/A	cv							
Students without Disabilities	73.81	70.00	65.00	N<10	69.67	cv	cv	cv	N/A	cv														
Current English Learners (EL)													cv	cv	cv	N/A	cv							
Non-English Learners (includes Former EL Monitored 1-4 years)	74.00	62.50	60.87	N<10	65.97	cv	cv	cv	N/A	cv														
Former English Learner (Monitored 1-4 years)													cv	cv	CV	N/A	cv							
Homeless													cv	cv	cv	N/A	cv							
Children in Foster Care													cv	cv	cv	N/A	cv							
Children with Parent that is Military Connected		***											cv	cv	cv	N/A	cv							
Gifted and Talented													CV	cv	cv	N/A	cv							
Female Students	N<10	N<10	N<10	N<10	N<10	N<10	N<10	N<10	N<10	N<10	N<10	N<10	CV	cv	cv	N/A	cv							
Male Students	78.13	60.00	50.00	N<10	63.33	cv	cv	cv	N/A	cv														
Migrant													cv	cv	cv	N/A	cv							





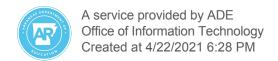
MODULE: SQSS

MODULE: \$	SQSS																							
						2	018-2019											20	19-2020					
	Student Engagement	Science Achievement	Reading At Grade Level	Science Growth	ACT Composite >=19	Final GPA >=2.8	Community Service Learning	Computer Science Credits	On- Time Credits	ACT Readiness Benchmark	AP/IB/Concurrent Credit	Total	Student Engagement	Science Achievement	Reading At Grade Level	Science Growth	ACT Composite >=19	Final GPA >=2.8	Community Service Learning	Computer Science Credits	On- Time Credits	ACT Readiness Benchmark	AP/IB/Concurrent Credit	Tota
Grade 4																								
African-	70.00	50.00	55.56	48.15	N<10	N<10	N<10	N<10	N<10	N<10	N<10	56.25	cv	cv	cv	cv	N/A N/A	N/A N/A	N/A	N/A N/A	N/A N/A	N/A	N/A N/A	cv
American Hispanic													cv	cv	cv	cv	N/A	N/A	N/A	N/A	N/A	N/A	N/A	cv
	70.00	50.00	55.56	48.15	N<10	N<10	N<10	N<10	N<10	N<10	N<10	56.25	cv	cv	cv	cv	N/A	N/A	N/A	N/A	N/A	N/A	N/A	cv
Economically Disadvantaged	72.73	52.38	55.00	47.50	N<10	N<10	N<10	N<10	N<10	N<10	N<10	57.23	cv	cv	cv	cv	N/A	N/A	N/A	N/A	N/A	N/A	N/A	cv
-	N<10	N<10	N<10	N<10	N<10	N<10	N<10	N<10	N<10	N<10	N<10	N<10	cv	cv	cv	cv	N/A	N/A	N/A	N/A	N/A	N/A	N/A	cv
Students with Disabilities	N<10	N<10	N<10	N<10	N<10	N<10	N<10	N<10	N<10	N<10	N<10	N<10	cv	cv	cv	cv	N/A	N/A	N/A	N/A	N/A	N/A	N/A	cv
Students without Disabilities	72.92	59.09	63.64	45.45	N<10	N<10	N<10	N<10	N<10	N<10	N<10	60.56	cv	cv	cv	CV	N/A	N/A	N/A	N/A	N/A	N/A	N/A	cv
Current English Learners (EL)													cv	cv	cv	cv	N/A	N/A	N/A	N/A	N/A	N/A	N/A	cv
Non-English Learners includes Former EL Monitored 1-4 years)	70.00	50.00	55.56	48.15	N<10	N<10	N<10	N<10	N<10	N<10	N<10	56.25	CV	cv	cv	cv	N/A	N/A	N/A	N/A	N/A	N/A	N/A	cv
Former English Learner (Monitored 1-4 years)													cv	cv	cv	cv	N/A	N/A	N/A	N/A	N/A	N/A	N/A	cv
Homeless													CV	cv	cv	cv	N/A	N/A	N/A	N/A	N/A	N/A	N/A	cv
Children in Foster Care													cv	cv	cv	cv	N/A	N/A	N/A	N/A	N/A	N/A	N/A	cv
Children with Parent that is Military Connected													cv	CV	cv	cv	N/A	N/A	N/A	N/A	N/A	N/A	N/A	cv
Gifted and Talented													cv	cv	cv	cv	N/A	N/A	N/A	N/A	N/A	N/A	N/A	cv
Female Students	70.83	45.45	72.73	36.36	N<10	N<10	N<10	N<10	N<10	N<10	N<10	56.67	cv	cv	cv	cv	N/A	N/A	N/A	N/A	N/A	N/A	N/A	cv
Male Students					N<10	N<10	N<10	N<10	N<10	N<10	N<10	55.97	cv	cv	cv	cv	N/A	N/A	N/A	N/A	N/A	N/A	N/A	cv
viaio Otauciită	69.44	52.94	43.75	56.25	14-10	14-10	14-10																	
	69.44	52.94	43.75	56.25									CV	cv	cv	cv	N/A	N/A	N/A	N/A	N/A	N/A	N/A	cv
													cv	cv	cv	cv	N/A		N/A 19-2020	N/A	N/A	N/A	N/A	cv
Migrant		Science					018-2019 Community Service	Computer Science Credits	On- Time Credits	ACT Readiness Benchmark	AP/IB/Concurrent Credit		Student Engagement	Science Achievement	Reading At Grade Level	Science Growth	ACT Composite >=19			Computer Science Credits	On- Time Credits	ACT Readiness Benchmark	N/A AP/IB/Concurrent Credit	
Migrant Grade 5	Student Engagement	Science Achievement	Reading At Grade Level	Science Growth	ACT Composite >=19	Final GPA >=2.8	018-2019 Community Service Learning	Computer Science Credits	On- Time Credits	ACT Readiness Benchmark	AP/IB/Concurrent Credit	Total	Student Engagement	Science Achievement	Reading At Grade Level	Science Growth	ACT Composite >=19	Final GPA >=2.8	Community Service Learning	Computer Science Credits	On- Time Credits	ACT Readiness Benchmark	AP/IB/Concurrent Credit	Tota
Migrant Grade 5	Student	Science	Reading At Grade	Science	ACT Composite	Final GPA	018-2019 Community Service	Computer Science	On- Time	ACT Readiness	AP/IB/Concurrent	Total 50.00	Student Engagement	Science	Reading At Grade	Science	ACT Composite	20 Final GPA	19-2020 Community Service	Computer Science	On- Time	ACT Readiness	AP/IB/Concurrent	
Migrant Grade 5 All Students African- American	Student Engagement	Science Achievement	Reading At Grade Level	Science Growth	ACT Composite >=19	Final GPA >=2.8	Community Service Learning	Computer Science Credits	On- Time Credits	ACT Readiness Benchmark	AP/IB/Concurrent Credit	Total 50.00	Student Engagement	Science Achievement	Reading At Grade Level	Science Growth	ACT Composite >=19	Final GPA >=2.8	19-2020 Community Service Learning	Computer Science Credits	On- Time Credits	ACT Readiness Benchmark	AP/IB/Concurrent Credit	Tota






Economically Disadvantaged	90.91	30.00	26.32	31.58	N<10	46.25	cv	cv	cv	cv	N/A	cv												
Non- Economically Disadvantaged	95.00	N<10	N<10	N<10	N<10	N<10	N<10	N<10	N<10	N<10	N<10	58.11	cv	cv	cv	CV	N/A	cv						
Students with Disabilities	N<10	N<10	N<10	N<10	N<10	N<10	N<10	N<10	N<10	N<10	N<10	N<10	cv	cv	cv	cv	N/A	cv						
Students without Disabilities	92.00	40.91	45.45	31.82	N<10	53.85	cv	cv	cv	cv	N/A	cv												
Current English Learners (EL)													cv	cv	cv	cv	N/A	cv						
Non-English Learners (includes Former EL Monitored 1-4 years)	92.19	34.48	35.71	32.14	N<10	50.00	cv	cv	cv	cv	N/A	cv												
Former English Learner (Monitored 1-4 years)													cv	cv	cv	cv	N/A	cv						
Homeless													cv	cv	cv	cv	N/A	cv						
Children in Foster Care													cv	cv	cv	cv	N/A	cv						
Children with Parent that is Military Connected													cv	cv	cv	CV	N/A	cv						
Gifted and Talented	N<10	N<10	N<10	N<10	N<10	N<10	N<10	N<10	N<10	N<10	N<10	N<10	cv	cv	cv	cv	N/A	cv						
Female Students	92.11	16.67	16.67	30.56	N<10	39.73	cv	cv	cv	cv	N/A	cv												
Male Students	92.31	63.64	70.00	35.00	N<10	67.05	cv	cv	cv	cv	N/A	cv												
Migrant													cv	cv	cv	cv	N/A	cv						



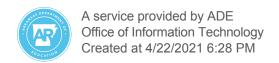


MODULE:	sqss																							
																		20	019-2020					
	Student Engagement	Science Achievement	Reading At Grade Level	Science Growth	ACT Composite >=19	Final GPA >=2.8	Community Service Learning	Computer Science Credits	On- Time Credits	ACT Readiness Benchmark	AP/IB/Concurrent Credit	Total	Student Engagement	Science Achievement	Reading At Grade Level	Science Growth	ACT Composite >=19	Final GPA >=2.8	Community Service Learning	Computer Science Credits	On- Time Credits	ACT Readiness Benchmark	AP/IB/Concurrent Credit	Tot
Grade 6																								
All Students	76.56	64.52	58.06	66.13	N<10	N<10		N<10	N<10	N<10	N<10	66.40		cv	cv	cv	N/A	N/A	N/A	N/A	N/A	N/A	N/A	cv
African- American													cv	cv	cv	cv	N/A	N/A	N/A	N/A	N/A	N/A	N/A	CV
Hispanic	N<10	N<10	N<10	N<10	N<10	N<10	N<10	N<10	N<10	N<10	N<10	N<10	cv	cv	cv	cv	N/A	N/A	N/A	N/A	N/A	N/A	N/A	cv
Caucasian	75.86	67.86	60.71	64.29	N<10	N<10	N<10	N<10	N<10	N<10	N<10	67.26		CV	cv	cv	N/A	N/A	N/A	N/A	N/A	N/A	N/A	cv
Economically Disadvantaged	84.09	54.55	45.45	63.64	N<10	N<10	N<10	N<10	N<10	N<10	N<10	61.93	cv	cv	cv	cv	N/A	N/A	N/A	N/A	N/A	N/A	N/A	cv
Non- Economically Disadvantaged	60.00	N<10	N<10	N<10	N<10	N<10	N<10	N<10	N<10	N<10	N<10	77.03	cv	cv	cv	cv	N/A	N/A	N/A	N/A	N/A	N/A	N/A	cv
Students with Disabilities	N<10	N<10	N<10	N<10	N<10	N<10	N<10	N<10	N<10	N<10	N<10	N<10	cv	cv	cv	cv	N/A	N/A	N/A	N/A	N/A	N/A	N/A	cv
Students without Disabilities	76.92	76.00	68.00	62.00	N<10	N<10	N<10	N<10	N<10	N<10	N<10	70.79	cv	CV	cv	cv	N/A	N/A	N/A	N/A	N/A	N/A	N/A	cv
Current English Learners (EL)													cv	cv	cv	cv	N/A	N/A	N/A	N/A	N/A	N/A	N/A	cv
Non-English Learners (includes Former EL Monitored 1-4 (ears)	76.56	64.52	58.06	66.13	N<10	N<10	N<10	N<10	N<10	N<10	N<10	66.40	cv	cv	cv	cv	N/A	N/A	N/A	N/A	N/A	N/A	N/A	cv
Former English Learner (Monitored 1-4 years)													cv	CV	cv	cv	N/A	N/A	N/A	N/A	N/A	N/A	N/A	cv
Homeless	N<10	N<10	N<10	N<10	N<10	N<10	N<10	N<10	N<10	N<10	N<10	N<10	cv	cv	cv	cv	N/A	N/A	N/A	N/A	N/A	N/A	N/A	cv
Children in Foster Care													cv	cv	CV	CV	N/A	N/A	N/A	N/A	N/A	N/A	N/A	cv
Children with Parent that is Military Connected													cv	cv	cv	cv	N/A	N/A	N/A	N/A	N/A	N/A	N/A	cv
Gifted and Talented	N<10	N<10	N<10	N<10	N<10	N<10	N<10	N<10	N<10	N<10	N<10	N<10	cv	cv	cv	cv	N/A	N/A	N/A	N/A	N/A	N/A	N/A	cv
Female Students	79.17	75.00	66.67	66.67	N<10	N<10	N<10	N<10	N<10	N<10	N<10	71.88	cv	cv	cv	cv	N/A	N/A	N/A	N/A	N/A	N/A	N/A	cv
Male Students	75.00	57.89	52.63	65.79	N<10	N<10	N<10	N<10	N<10	N<10	N<10	62.99	cv	cv	cv	cv	N/A	N/A	N/A	N/A	N/A	N/A	N/A	cv
Migrant													cv	cv	cv	cv	N/A	N/A	N/A	N/A	N/A	N/A	N/A	cv
						2	018-2019											20	019-2020					
	Student Engagement	Science Achievement	Reading At Grade Level	Science Growth		Final GPA >=2.8	Community Service Learning	Computer Science Credits	On- Time Credits	ACT Readiness Benchmark	AP/IB/Concurrent Credit	Total	Student Engagement	Science Achievement	Reading At Grade Level	Science Growth	ACT Composite >=19	Final GPA >=2.8	Community Service Learning	Computer Science Credits	On- Time Credits	ACT Readiness Benchmark	AP/IB/Concurrent Credit	Tot
Grade 7																								
All Students African-	81.82	48.39	43.33	41.38	N<10	N<10	N<10	N<10	N<10	N<10	N<10	54.47	cv	cv	cv	cv	N/A N/A	N/A N/A	N/A N/A	N/A N/A	N/A N/A	N/A N/A	N/A N/A	cv
American				N. 45																				
Hispanic Caucasian	N<10 81.25	N<10 46.67	N<10 41.38	N<10 41.07	N<10 N<10	N<10 N<10	N<10 N<10	N<10 N<10	N<10 N<10	N<10 N<10	N<10 N<10	N<10 53.36	CV	cv	cv	cv	N/A N/A	N/A N/A	N/A N/A	N/A N/A	N/A N/A	N/A N/A	N/A N/A	cv
JUDSIDII	01.20	40.07	41.30	41.07	14~10	IN~ IU	14~10	14~10	IN-IU	14~10	IN-IU	33.30	- V	C 4	CV	CV	N/A	N/A	rv/A	IV/A	N/A	N/A	IVA	





Economically Disadvantaged	80.00	34.78	40.91	38.10	N<10	49.45	cv	cv	cv	cv	N/A	cv												
Non- Economically Disadvantaged	N<10	N<10	N<10	N<10	N<10	N<10	N<10	N<10	N<10	N<10	N<10	N<10	cv	cv	cv	cv	N/A	cv						
Students with Disabilities	N<10	N<10	N<10	N<10	N<10	N<10	N<10	N<10	N<10	N<10	N<10	N<10	cv	cv	cv	cv	N/A	cv						
Students without Disabilities	81.03	51.85	48.15	44.23	N<10	56.88	cv	cv	cv	cv	N/A	cv												
Current English Learners (EL)													cv	cv	cv	cv	N/A	cv						
Non-English Learners (includes Former EL Monitored 1-4 years)	81.82	48.39	43.33	41.38	N<10	54.47	cv	cv	cv	cv	N/A	cv												
Former English Learner (Monitored 1-4 years)													cv	cv	cv	cv	N/A	cv						
Homeless	N<10	N<10	N<10	N<10	N<10	N<10	N<10	N<10	N<10	N<10	N<10	N<10	cv	cv	cv	cv	N/A	cv						
Children in Foster Care													cv	cv	cv	cv	N/A	cv						
Children with Parent that is Military Connected													cv	CV	cv	cv	N/A	cv						
Gifted and Talented	N<10	N<10	N<10	N<10	N<10	N<10	N<10	N<10	N<10	N<10	N<10	N<10	cv	cv	cv	cv	N/A	cv						
Female Students	76.47	56.25	56.25	46.67	N<10	59.38	cv	cv	cv	cv	N/A	cv												
Male Students	87.50	40.00	28.57	35.71	N<10	49.15	cv	cv	cv	cv	N/A	cv												
Migrant													cv	cv	cv	cv	N/A	cv						





MODULE: SQSS

MODULE:	SQSS																							
																		20)19-2020					
	Student Engagement	Science Achievement	Reading At Grade Level	Science Growth	ACT Composite >=19	Final GPA >=2.8	Community Service Learning	Computer Science Credits	On- Time Credits	ACT Readiness Benchmark	AP/IB/Concurrent Credit	Total	Student Engagement	Science Achievement	Reading At Grade Level	Science Growth	ACT Composite >=19	Final GPA >=2.8	Community Service Learning	Computer Science Credits	On- Time Credits	ACT Readiness Benchmark	AP/IB/Concurrent Credit	Tota
Grade 8																								
All Students African-	88.89	45.83	62.50	41.67	N<10	N<10	N<10	N<10	N<10	N<10	N<10	60.61	cv	cv	cv	cv	N/A N/A	N/A N/A	N/A N/A	N/A N/A	N/A N/A	N/A N/A	N/A N/A	cv
American Hispanic	N<10	N<10	N<10	N<10	N<10	N<10	N<10	N<10	N<10	N<10	N<10	N<10	cv	cv	cv	cv	N/A	N/A	N/A	N/A	N/A	N/A	N/A	cv
Caucasian	88.46	47.83	65.22	43.48	N<10	N<10	N<10	N<10	N<10	N<10	N<10	62.11	cv	cv	cv	cv	N/A	N/A	N/A	N/A	N/A	N/A	N/A	cv
Economically Disadvantaged	100.00	25.00	41.67	50.00	N<10	N<10	N<10	N<10	N<10	N<10	N<10	54.17	cv	cv	cv	cv	N/A	N/A	N/A	N/A	N/A	N/A	N/A	cv
Non- Economically Disadvantaged	80.00	66.67	83.33	33.33	N<10	N<10	N<10	N<10	N<10	N<10	N<10	66.67	cv	cv	cv	cv	N/A	N/A	N/A	N/A	N/A	N/A	N/A	cv
Students with Disabilities	N<10	N<10	N<10	N<10	N<10	N<10	N<10	N<10	N<10	N<10	N<10	N<10	cv	cv	cv	cv	N/A	N/A	N/A	N/A	N/A	N/A	N/A	cv
Students without Disabilities	90.91	55.00	75.00	45.00	N<10	N<10	N<10	N<10	N<10	N<10	N<10	67.07	cv	cv	cv	CV	N/A	N/A	N/A	N/A	N/A	N/A	N/A	cv
Current English Learners (EL)													cv	cv	cv	cv	N/A	N/A	N/A	N/A	N/A	N/A	N/A	cv
Non-English Learners fincludes Former EL Monitored 1-4 years)	88.89	45.83	62.50	41.67	N<10	N<10	N<10	N<10	N<10	N<10	N<10	60.61	cv	cv	cv	cv	N/A	N/A	N/A	N/A	N/A	N/A	N/A	CV
Former English Learner (Monitored 1-4 years)													cv	cv	cv	cv	N/A	N/A	N/A	N/A	N/A	N/A	N/A	cv
Homeless													cv	cv	cv	cv	N/A	N/A	N/A	N/A	N/A	N/A	N/A	cv
Children in Foster Care	N<10	N<10	N<10	N<10	N<10	N<10	N<10	N<10	N<10	N<10	N<10	N<10	cv	cv	cv	cv	N/A	N/A	N/A	N/A	N/A	N/A	N/A	cv
Children with Parent that is Military Connected													cv	cv	cv	cv	N/A	N/A	N/A	N/A	N/A	N/A	N/A	cv
Gifted and Talented	N<10	N<10	N<10	N<10	N<10	N<10	N<10	N<10	N<10	N<10	N<10	N<10	cv	cv	cv	cv	N/A	N/A	N/A	N/A	N/A	N/A	N/A	cv
Female Students	91.67	45.45	81.82	54.55	N<10	N<10	N<10	N<10	N<10	N<10	N<10	68.89	cv	cv	cv	cv	N/A	N/A	N/A	N/A	N/A	N/A	N/A	cv
Male Students	86.67	46.15	46.15	30.77	N<10	N<10		N<10	N<10	N<10	N<10	53.70		cv	cv	cv	N/A	N/A	N/A	N/A	N/A	N/A	N/A	cv
Migrant													cv	cv	cv	cv	N/A	N/A	N/A	N/A	N/A	N/A	N/A	cv
						20	018-2019											20	019-2020					
	Student Engagement	Science Achievement	Reading At Grade Level	Science Growth	ACT Composite >=19	Final GPA >=2.8	Community Service Learning	Computer Science Credits	On- Time Credits	ACT Readiness Benchmark	AP/IB/Concurrent Credit	Total	Student Engagement	Science Achievement	Reading At Grade Level	Science Growth	ACT Composite >=19	Final GPA >=2.8	Community Service Learning	Computer Science Credits	On- Time Credits	ACT Readiness Benchmark	AP/IB/Concurrent Credit	Tot
Grade 9																								
All Students African-	75.76	55.56	51.85	53.85	N<10	N<10	N<10	N<10	100.00	N<10	N<10	67.86	cv	cv	cv	cv	N/A N/A	N/A N/A	N/A N/A	N/A N/A	100.00	N/A N/A	N/A N/A	cv
American Hispanic	N<10	N<10	N<10	N<10	N<10	N<10	N<10	N<10	N<10	N<10	N<10	N<10	CV	cv	cv	cv	N/A	N/A	N/A	N/A		N/A	N/A	cv
Caucasian	76.56	53.85	50.00	54.00	N<10 N<10	N<10	N<10	N<10	100.00	N<10	N<10	67.41	cv	cv	CV	cv	N/A	N/A	N/A	N/A	100.00	N/A	N/A	CV




Economically Disadvantaged	67.65	46.67	40.00	50.00	N<10	N<10	N<10	N<10	100.00	N<10	N<10	61.18	cv	cv	cv	cv	N/A	N/A	N/A	N/A	100.00	N/A	N/A	cv
Non- Economically Disadvantaged	84.38	66.67	66.67	58.33	N<10	N<10	N<10	N<10	100.00	N<10	N<10	75.78	cv	cv	cv	cv	N/A	N/A	N/A	N/A	100.00	N/A	N/A	cv
Students with Disabilities	N<10	N<10	N<10	N<10	N<10	N<10	N<10	N<10	N<10	N<10	N<10	N<10	cv	cv	cv	cv	N/A	N/A	N/A	N/A	N<10	N/A	N/A	cv
Students without Disabilities	77.59	62.50	58.33	56.52	N<10	N<10	N<10	N<10	100.00	N<10	N<10	71.37	cv	cv	cv	cv	N/A	N/A	N/A	N/A	100.00	N/A	N/A	cv
Current English Learners (EL)													cv	cv	cv	cv	N/A	N/A	N/A	N/A		N/A	N/A	cv
Non-English Learners (includes Former EL Monitored 1-4 years)	75.76	55.56	51.85	53.85	N<10	N<10	N<10	N<10	100.00	N<10	N<10	67.86	cv	cv	cv	cv	N/A	N/A	N/A	N/A	100.00	N/A	N/A	cv
Former English Learner (Monitored 1-4 years)													cv	cv	cv	cv	N/A	N/A	N/A	N/A		N/A	N/A	cv
Homeless	N<10	N<10	N<10	N<10	N<10	N<10	N<10	N<10	N<10	N<10	N<10	N<10	CV	cv	cv	cv	N/A	N/A	N/A	N/A	N<10	N/A	N/A	cv
Children in Foster Care													cv	cv	cv	cv	N/A	N/A	N/A	N/A	N<10	N/A	N/A	cv
Children with Parent that is Military Connected													cv	CV	cv	cv	N/A	N/A	N/A	N/A		N/A	N/A	cv
Gifted and Talented	90.91	90.91	90.91	54.55	N<10	N<10	N<10	N<10	100.00	N<10	N<10	85.45	cv	cv	cv	cv	N/A	N/A	N/A	N/A	N<10	N/A	N/A	cv
Female Students	77.27	55.56	50.00	58.82	N<10	N<10	N<10	N<10	100.00	N<10	N<10	68.82	CV	cv	cv	cv	N/A	N/A	N/A	N/A	100.00	N/A	N/A	cv
Male Students	72.73	N<10	N<10	N<10	N<10	N<10	N<10	N<10	N<10	N<10	N<10	65.96	cv	cv	cv	cv	N/A	N/A	N/A	N/A	100.00	N/A	N/A	cv
Migrant													CV	cv	CV	cv	N/A	N/A	N/A	N/A		N/A	N/A	cv



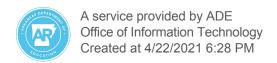
MODULE: SQSS

MODULE:	SQSS																							
																		20)19-2020					
	Student Engagement	Science Achievement	Reading At Grade Level	Science Growth	ACT Composite >=19	Final GPA >=2.8	Community Service Learning	Computer Science Credits	On- Time Credits	ACT Readiness Benchmark	AP/IB/Concurrent Credit	Total	Student Engagement	Science Achievement	Reading At Grade Level	Science Growth	ACT Composite >=19	Final GPA >=2.8	Community Service Learning	Computer Science Credits	On- Time Credits	ACT Readiness Benchmark	AP/IB/Concurrent Credit	Tota
Grade 10																								
All Students African-	72.00	45.45	36.36	47.73	N<10	N<10	N<10	N<10	100.00	N<10	N<10	60.62	cv	cv	cv	cv	N/A N/A	N/A N/A	N/A N/A	N/A N/A	100.00	N/A N/A	N/A N/A	cv
American Hispanic													cv	cv	cv	cv	N/A	N/A	N/A	N/A	N<10	N/A	N/A	cv
Caucasian	72.00	45.45	36.36	47.73	N<10	N<10	N<10	N<10	100.00	N<10	N<10	60.62	cv	cv	cv	cv	N/A	N/A	N/A	N/A	100.00	N/A	N/A	cv
Economically Disadvantaged	57.14	33.33	25.00	54.17	N<10	N<10	N<10	N<10	100.00	N<10	N<10	54.03	cv	cv	cv	cv	N/A	N/A	N/A	N/A	100.00	N/A	N/A	cv
Non- Economically Disadvantaged	90.91	60.00	50.00	40.00	N<10	N<10	N<10	N<10	100.00	N<10	N<10	68.63	cv	cv	cv	cv	N/A	N/A	N/A	N/A	100.00	N/A	N/A	cv
Students with Disabilities	N<10	N<10	N<10	N<10	N<10	N<10	N<10	N<10	N<10	N<10	N<10	N<10	cv	cv	cv	cv	N/A	N/A	N/A	N/A	N<10	N/A	N/A	cv
Students without Disabilities	72.73	52.63	42.11	47.37	N<10	N<10	N<10	N<10	100.00	N<10	N<10	63.27	cv	cv	cv	CV	N/A	N/A	N/A	N/A	100.00	N/A	N/A	cv
Current English Learners (EL)													cv	cv	cv	cv	N/A	N/A	N/A	N/A		N/A	N/A	cv
Non-English Learners jincludes Former EL Monitored 1-4 years)	72.00	45.45	36.36	47.73	N<10	N<10	N<10	N<10	100.00	N<10	N<10	60.62	cv	cv	cv	cv	N/A	N/A	N/A	N/A	100.00	N/A	N/A	cv
Former English Learner (Monitored 1-4 years)													cv	cv	cv	cv	N/A	N/A	N/A	N/A		N/A	N/A	cv
Homeless													cv	cv	cv	cv	N/A	N/A	N/A	N/A		N/A	N/A	cv
Children in Foster Care	N<10	N<10	N<10	N<10	N<10	N<10	N<10	N<10	N<10	N<10	N<10	N<10	cv	cv	cv	cv	N/A	N/A	N/A	N/A		N/A	N/A	cv
Children with Parent that is Military Connected	N<10	N<10	N<10	N<10	N<10	N<10	N<10	N<10	N<10	N<10	N<10	N<10	cv	cv	cv	cv	N/A	N/A	N/A	N/A		N/A	N/A	cv
Gifted and Talented	N<10	N<10	N<10	N<10	N<10	N<10	N<10	N<10	N<10	N<10	N<10	N<10	cv	cv	cv	cv	N/A	N/A	N/A	N/A	100.00	N/A	N/A	cv
Female Students	70.83	50.00	50.00	60.00	N<10	N<10	N<10	N<10	100.00	N<10	N<10	66.35	cv	cv	cv	cv	N/A	N/A	N/A	N/A	100.00	N/A	N/A	cv
Male Students	73.08	41.67	25.00	37.50	N<10	N<10		N<10	100.00	N<10	N<10	55.74		cv	cv	cv	N/A	N/A	N/A	N/A	100.00	N/A	N/A	cv
Migrant													cv	cv	cv	cv	N/A	N/A	N/A	N/A		N/A	N/A	cv
						2	018-2019											20)19-2020					
	Student Engagement	Science Achievement	Reading At Grade Level	Science Growth	ACT Composite >=19	Final GPA >=2.8	Community Service Learning	Computer Science Credits	On- Time Credits	ACT Readiness Benchmark	AP/IB/Concurrent Credit	Total	Student Engagement	Science Achievement	Reading At Grade Level	Science Growth	ACT Composite >=19	Final GPA >=2.8	Community Service Learning	Computer Science Credits	On- Time Credits	ACT Readiness Benchmark	AP/IB/Concurrent Credit	Tot
Grade 11																								
All Students African-	60.34	N<10	N<10	N<10	N<10	N<10	N<10	N<10	96.43	N<10	N<10	75.42	cv	N/A N/A	N/A N/A	N/A N/A	N/A N/A	N/A N/A	N/A N/A	N/A N/A	100.00	N/A N/A	N/A N/A	cv
American Hispanic													CV	N/A	N/A	N/A	N/A	N/A	N/A	N/A		N/A	N/A	cv
napatiic													- V	IWA	IN/A	NA	IN/A	IWA	IWA	IN/A		rv/A	IVA	CV





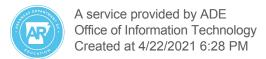
Economically Disadvantaged	63.04	N<10	100.00	N<10	N<10	81.52	cv	N/A	100.00	N/A	N/A	cv												
Non- Economically Disadvantaged	N<10	N<10	N<10	N<10	N<10	N<10	N<10	N<10	N<10	N<10	N<10	N<10	cv	N/A	N<10	N/A	N/A	cv						
Students with Disabilities	N<10	N<10	N<10	N<10	N<10	N<10	N<10	N<10	N<10	N<10	N<10	N<10	cv	N/A	N<10	N/A	N/A	cv						
Students without Disabilities	62.50	N<10	96.30	N<10	N<10	76.32	cv	N/A	100.00	N/A	N/A	cv												
Current English Learners (EL)													cv	N/A		N/A	N/A	cv						
Non-English Learners (includes Former EL Monitored 1-4 years)	60.34	N<10	96.43	N<10	N<10	75.42	cv	N/A	100.00	N/A	N/A	cv												
Former English Learner (Monitored 1-4 years)													cv	N/A		N/A	N/A	cv						
Homeless													cv	N/A	N<10	N/A	N/A	cv						
Children in Foster Care													cv	N/A	N<10	N/A	N/A	cv						
Children with Parent that is Military Connected													cv	N/A	N<10	N/A	N/A	cv						
Gifted and Talented	N<10	N<10	N<10	N<10	N<10	N<10	N<10	N<10	N<10	N<10	N<10	N<10	cv	N/A	N<10	N/A	N/A	cv						
Female Students	55.88	N<10	93.75	N<10	N<10	70.00	cv	N/A	100.00	N/A	N/A	cv												
Male Students	66.67	N<10	100.00	N<10	N<10	83.33	cv	N/A	100.00	N/A	N/A	cv												
Migrant													cv	N/A		N/A	N/A	cv						





MODULE: SQSS

MODULE:	SQSS																							
						2	018-2019											2	019-2020					
	Student Engagement	Science Achievement	Reading At Grade Level	Science Growth	ACT Composite >=19	Final GPA >=2.8	Community Service Learning	Computer Science Credits	On- Time Credits	ACT Readiness Benchmark	AP/IB/Concurrent Credit	Total	Student Engagement	Science Achievement	Reading At Grade Level	Science Growth	ACT Composite >=19	Final GPA >=2.8	Community Service Learning	Computer Science Credits	On- Time Credits	ACT Readiness Benchmark	AP/IB/Concurrent Credit	Tota
Grade 12																								
All Students African-	N<10	N<10	N<10	N<10	36.67	79.31	0.00	10.00	N<10	16.67	60.00	33.52	cv	N/A N/A	N/A N/A	N/A N/A	34.62	73.08	0.00	11.54	N/A N/A	26.92	76.92	cv
American Hispanic													cv	N/A	N/A	N/A					N/A			cv
Caucasian	N<10	N<10	N<10	N<10	36.67	79.31	0.00	10.00	N<10	16.67	60.00	33.52		N/A	N/A	N/A	34.62	73.08	0.00	11.54	N/A	26.92	76.92	cv
Economically Disadvantaged	N<10	N<10	N<10	N<10	33.33	75.00	0.00	25.00	N<10	20.83	58.33	35.42	cv	N/A	N/A	N/A	34.78	69.57	0.00	13.04	N/A	23.91	78.26	cv
Non- Economically Disadvantaged	N<10	N<10	N<10	N<10	38.89	82.35	0.00	0.00	N<10	13.89	61.11	32.24	cv	N/A	N/A	N/A	N<10	N<10	N<10	N<10	N/A	N<10	N<10	cv
Students with Disabilities	N<10	N<10	N<10	N<10	N<10	N<10	N<10	N<10	N<10	N<10	N<10	N<10	cv	N/A	N/A	N/A	N<10	N<10	N<10	N<10	N/A	N<10	N<10	cv
Students without Disabilities	N<10	N<10	N<10	N<10	45.83	82.61	0.00	12.50	N<10	20.83	70.83	38.46	cv	N/A	N/A	N/A	36.00	76.00	0.00	12.00	N/A	28.00	80.00	cv
Current English Learners (EL)													cv	N/A	N/A	N/A					N/A			cv
Non-English Learners includes Former EL Monitored 1-4 years)	N<10	N<10	N<10	N<10	36.67	79.31	0.00	10.00	N<10	16.67	60.00	33.52	cv	N/A	N/A	N/A	34.62	73.08	0.00	11.54	N/A	26.92	76.92	cv
Former English Learner (Monitored 1-4 years)													cv	N/A	N/A	N/A					N/A			cv
Homeless													cv	N/A	N/A	N/A	N<10	N<10	N<10	N<10	N/A	N<10	N<10	cv
Children in Foster Care													cv	N/A	N/A	N/A					N/A			cv
Children with Parent that is Military Connected													cv	N/A	N/A	N/A					N/A			cv
Gifted and Talented													cv	N/A	N/A	N/A					N/A			cv
Female Students	N<10	N<10	N<10	N<10	41.18	87.50	0.00	5.88	N<10	14.71	70.59	36.14	cv	N/A	N/A	N/A	46.67	80.00	0.00	0.00	N/A	26.67	80.00	cv
Male Students	N<10	N<10	N<10	N<10	30.77	69.23	0.00	15.38	N<10	19.23	46.15	30.13		N/A	N/A	N/A	18.18	63.64	0.00	27.27	N/A	27.27	72.73	cv
Migrant													cv	N/A	N/A	N/A					N/A			cv
						2	018-2019											2	019-2020					
	Student Engagement	Science Achievement	Reading At Grade Level	Science Growth	ACT Composite >=19	Final GPA >=2.8	Community Service Learning	Computer Science Credits	On- Time Credits	ACT Readiness Benchmark	AP/IB/Concurrent Credit	Total	Student Engagement	Science Achievement	Reading At Grade Level	Science Growth	ACT Composite >=19	Final GPA >=2.8	Community Service Learning	Computer Science Credits	On- Time Credits	ACT Readiness Benchmark	AP/IB/Concurrent Credit	Tot
All Grades																								
All Students African-	75.22 N<10	50.93 N<10	50.47 N<10	47.59 N<10	35.48 N<10	79.31 N<10	0.00 N<10	10.00 N<10	98.70 N<10	16.13 N<10	60.00 N<10	57.62 N<10	cv	cv	cv	cv	34.62 N<10	73.08 N<10	0.00 N<10	11.54 N<10	100.00 N<10	26.92 N<10	76.92 N<10	cv
American	Net0		N-40	Nedo	N-40		N=40	N=40	N-40	N=10	N-40	Nedo	CV	CV		CV		Neda	Nedo	Nado	Nedo	Ne40	Nedo	
Hispanic	N<10	N<10	N<10	N<10	N<10	N<10	N<10	N<10	N<10 98.68	N<10 16.13	N<10 60.00	N<10	cv	cv	cv	cv	N<10 34.62	N<10 73.08	N<10 0.00	N<10 11.54	N<10 100.00	N<10 26.92	N<10 76.92	cv





Economically Disadvantaged	72.88	41.96	41.73	47.50	33.33	75.00	0.00	25.00	100.00	20.83	58.33	55.59	cv	cv	cv	cv	34.78	69.57	0.00	13.04	100.00	23.91	78.26	cv
Non- Economically Disadvantaged	80.18	68.49	67.12	47.76	36.84	82.35	0.00	0.00	96.30	13.16	61.11	60.98	cv	cv	cv	cv	N<10	N<10	N<10	N<10	100.00	N<10	N<10	cv
Students with Disabilities	75.86	13.51	9.09	46.67	N<10	N<10	N<10	N<10	N<10	N<10	N<10	38.81	cv	cv	cv	cv	N<10	N<10	N<10	N<10	N<10	N<10	N<10	cv
Students without Disabilities	75.09	58.66	58.10	47.77	44.00	82.61	0.00	12.50	98.57	20.00	70.83	61.33	cv	cv	cv	cv	36.00	76.00	0.00	12.00	100.00	28.00	80.00	cv
Current English Learners (EL)													cv	cv	cv	cv								cv
Non-English Learners (includes Former EL Monitored 1-4 years)	75.22	50.93	50.47	47.59	35.48	79.31	0.00	10.00	98.70	16.13	60.00	57.62	cv	cv	cv	cv	34.62	73.08	0.00	11.54	100.00	26.92	76.92	cv
Former English Learner (Monitored 1-4 years)													cv	cv	cv	cv								cv
Homeless	N<10	N<10	N<10	N<10	N<10	N<10	N<10	N<10	N<10	N<10	N<10	N<10	cv	cv	cv	cv	N<10	N<10	N<10	N<10	N<10	N<10	N<10	cv
Children in Foster Care	N<10	N<10	N<10	N<10	N<10	N<10	N<10	N<10	N<10	N<10	N<10	N<10	cv	cv	cv	cv	N<10	N<10	N<10	N<10	N<10	N<10	N<10	cv
Children with Parent that is Military Connected	N<10	N<10	N<10	N<10	N<10	N<10	N<10	N<10	N<10	N<10	N<10	N<10	cv	cv	cv	cv	N<10	N<10	N<10	N<10	N<10	N<10	N<10	cv
Gifted and Talented	87.50	85.71	85.71	50.00	N<10	N<10	N<10	N<10	100.00	N<10	N<10	80.77	cv	CV	cv	cv	N<10	N<10	N<10	N<10	100.00	N<10	N<10	cv
Female Students	74.71	49.52	55.24	49.47	38.89	87.50	0.00	5.88	97.73	13.89	70.59	58.45	cv	cv	cv	cv	46.67	80.00	0.00	0.00	100.00	26.67	80.00	cv
Male Students	75.71	52.25	45.79	45.70	30.77	69.23	0.00	15.38	100.00	19.23	46.15	56.76	cv	cv	cv	cv	18.18	63.64	0.00	27.27	100.00	27.27	72.73	cv
Migrant													cv	cv	cv	cv								cv



MODULE: Achievement - NAEP Results

			State NAEP Result	s			Natio	onal Public NAEP R	esults	
			2018-2019					2018-2019		
	Below Basic	Basic	Proficient	Advanced	Proficient & Advanced	Below Basic	Basic	Proficient	Advanced	Proficient & Advanced
4th Grade Reading										
All Students	37.88%	30.93%	24.16%	7.03%	31.19%	34.78%	30.88%	25.74%	8.59%	34.33%
African American	58.98%	25.80%	13.24%	1.98%	15.22%	52.51%	29.93%	15.03%	2.54%	17.57%
Hispanic	43.90%	29.36%	20.51%	6.24%	26.75%	45.96%	31.45%	18.66%	3.93%	22.59%
Caucasian	29.12%	33.40%	28.61%	8.87%	37.48%	24.22%	31.39%	32.47%	11.92%	44.39%
Economically Disadvantaged	45.80%	30.54%	19.16%	4.52%	23.68%	47.54%	31.35%	17.73%	3.39%	21.12%
Students with Disabilities	81.32%	11.00%	5.89%	1.79%	7.68%	73.56%	16.47%	8.12%	1.85%	9.97%
English Learners	69.49%	23.23%	6.24%	1.05%	7.29%	65.41%	25.16%	8.30%	1.13%	9.43%
4th Grade Mathematics										
All Students	24.88%	41.87%	28.72%	4.53%	33.25%	19.95%	39.61%	31.89%	8.55%	40.44%
African American	44.70%	42.09%	12.67%	0.54%	13.21%	35.40%	44.51%	18.20%	1.89%	20.09%
Hispanic	28.56%	45.77%	23.78%	1.88%	25.66%	27.46%	44.97%	24.21%	3.36%	27.57%
Caucasian	17.35%	41.41%	35.00%	6.24%	41.24%	11.68%	36.45%	40.19%	11.68%	51.87%
Economically Disadvantaged	31.30%	44.71%	22.28%	1.71%	23.99%	29.22%	45.07%	22.87%	2.85%	25.72%
Students with Disabilities	70.25%	20.47%	7.52%	1.76%	9.28%	54.56%	31.41%	11.65%	2.38%	14.03%
English Learners	46.85%	43.72%	9.22%	0.21%	9.43%	41.33%	42.78%	14.57%	1.32%	15.89%
4th Grade NAEP Participation Rates		Englis Students wit	h Learners (Literacy) h Disabilities (Mather	bilities (Literacy) = 88.67 Students with Disabilities (Literacy) = 87.76 ers (Literacy) = 96.80 English Learners (Literacy) = 94.09 ities (Mathematics) = 92.77 (Mathematics) = 96.63 Students with Disabilities (Mathematics) = 88.77 English Learners (Mathematics) = 95.19						



MODULE: Achievement - NAEP Results

		State NAEP Results National Public NAEP Results							esults	
			2018-2019					2018-2019		
	Below Basic	Basic	Proficient	Advanced	Proficient & Advanced	Below Basic	Basic	Proficient	Advanced	Proficient & Advanced
8th Grade Reading										
All Students	31.86%	38.62%	26.04%	3.48%	29.52%	28.50%	39.07%	28.54%	3.89%	32.43%
African American	54.77%	34.22%	10.63%	0.39%	11.02%	46.62%	38.71%	13.84%	0.84%	14.68%
Hispanic	33.01%	38.05%	26.65%	2.29%	28.94%	38.09%	40.48%	19.97%	1.46%	21.43%
Caucasian	24.37%	40.77%	30.64%	4.22%	34.86%	19.37%	39.34%	36.19%	5.10%	41.29%
Economically Disadvantaged	39.93%	39.42%	19.17%	1.48%	20.65%	40.02%	40.44%	18.31%	1.23%	19.54%
Students with Disabilities	79.21%	16.82%	3.74%	0.23%	3.97%	68.80%	24.71%	6.07%	0.42%	6.49%
English Learners	62.08%	33.98%	3.94%	0.00%	3.94%	72.56%	23.95%	3.38%	0.11%	3.49%
8th Grade Mathematics										
All Students	36.96%	35.73%	21.37%	5.94%	27.31%	31.96%	35.14%	23.15%	9.75%	32.90%
African American	66.43%	26.12%	7.02%	0.43%	7.45%	53.94%	32.71%	11.20%	2.15%	13.35%
Hispanic	41.48%	35.83%	19.82%	2.87%	22.69%	43.38%	37.15%	15.97%	3.50%	19.47%
Caucasian	26.30%	38.96%	26.54%	8.20%	34.74%	20.97%	36.05%	30.12%	12.86%	42.98%
Economically Disadvantaged	47.31%	36.00%	14.48%	2.21%	16.69%	45.63%	36.13%	14.92%	3.33%	18.25%
Students with Disabilities	85.86%	11.34%	2.43%	0.38%	2.81%	73.54%	20.35%	4.66%	1.45%	6.11%
English Learners	70.00% 25.13% 4.87% 0.00% 4.87% 73.06% 22.04% 4.20% 0.70%								0.70%	4.90%
8th Grade NAEP Participation Rates Students with Disabilities (Literacy) = 86.13 Students with Disabilities (Literacy) = 88.85 English Learners (Literacy) = 95.06 English Learners (Literacy) = 91.81 Students with Disabilities (Mathematics) = 98.08 Students with Disabilities (Mathematics) = 90.60 English Learners (Mathematics) = 95.44 English Learners (Mathematics) = 93.40										



MODULE: Graduation Rates

					2019-	2020
	District	State	District	State	District	State
Four-Year Graduation Rate						
Four-Year Graduation Rate All Students	92.9 %	89.2 %	>95%	87.6 %	>95%	88.8 %
Four-Year Graduation Rate African-American	N<10	85.6 %	N<10	83.4 %	N<10	84.5 %
Four-Year Graduation Rate Asian	N<10	94.7 %	N<10	93.9 %	N<10	93.6 %
Four-Year Graduation Rate Caucasian	92.9 %	91.2 %	>95%	89.6 %	>95%	90.9 %
Four-Year Graduation Rate Hawaiian/Pacific Islander	N<10	72.6 %	N<10	76.1 %	N<10	70.5 %
Four-Year Graduation Rate Hispanic	N<10	85.8 %	N<10	84.7 %	N<10	86.8 %
Four-Year Graduation Rate Native American	N<10	84.0 %	N<10	78.6 %	N<10	88.7 %
Four-Year Graduation Rate Two or More Races	N<10	89.9 %	N<10	87.1 %	N<10	85.8 %
Four-Year Graduation Rate Economically Disadvantaged	90.0 %	86.8 %	94.4 %	84.8 %	>95%	86.3 %
Four-Year Graduation Rate Non-Economically Disadvantaged	N/A	N/A	N/A	N/A	N/A	N/A
Four-Year Graduation Rate Students with Disabilities	N<10	84.6 %	N<10	82.6 %	N<10	84.1 %
Four-Year Graduation Rate Students without Disabilities	N/A	N/A	N/A	N/A	N/A	N/A
Four-Year Graduation Rate Current English Learners (EL)	N<10	82.7 %	N<10	82.8 %	N<10	84.5 %
Four-Year Graduation Rate Non-English Learners (includes Former EL Monitored 1-4 years)	N/A	N/A	N/A	N/A	N/A	N/A
Four-Year Graduation Rate Homeless	N<10	81.3 %	N<10	75.6 %	N<10	77.6 %
Four-Year Graduation Rate Children in Foster Care	N<10	73.5 %	N<10	68.0 %	N<10	64.6 %
Four-Year Graduation Rate Children with Parent that is Military Connected	N<10	94.3 %	N<10	95.3 %	N<10	94.9 %
Four-Year Graduation Rate Gifted and Talented	N<10	97.8 %	N<10	97.3 %	N<10	97.9 %
Four-Year Graduation Rate Female Students	100.0 %	92.0 %	100.0 %	90.0 %	100.0 %	91.3 %
Four-Year Graduation Rate Male Students	88.9 %	86.6 %	91.7 %	85.2 %	100.0 %	86.4 %
Four-Year Graduation Rate Migrant	N<10	82.8 %	N<10	82.6 %	N<10	81.1 %

	2017-				2019-	2020
	District	State	District	State	District	State
Five-Year Graduation Rate						
Five-Year Graduation Rate All Students	>95%	90.7 %	>95%	90.2 %	>95%	89.0 %
Five-Year Graduation Rate African-American	N<10	87.7 %	N<10	86.8 %	N<10	85.1 %
Five-Year Graduation Rate Asian	N<10	94.8 %	N<10	96.3 %	N<10	95.5 %
Five-Year Graduation Rate Caucasian	>95%	92.1 %	>95%	91.8 %	>95%	90.8 %
Five-Year Graduation Rate Hawaiian/Pacific Islander	N<10	76.4 %	N<10	77.1 %	N<10	79.2 %
Five-Year Graduation Rate Hispanic	N<10	89.2 %	N<10	87.5 %	N<10	86.8 %
Five-Year Graduation Rate Native American	N<10	91.6 %	N<10	85.7 %	N<10	82.7 %
Five-Year Graduation Rate Two or More Races	N<10	88.1 %	N<10	90.5 %	N<10	88.2 %
Five-Year Graduation Rate Economically Disadvantaged	>95%	88.0 %	>95%	87.9 %	94.4 %	86.4 %
Five-Year Graduation Rate Non-Economically Disadvantaged	N/A	N/A	N/A	N/A	N/A	N/A
Five-Year Graduation Rate Students with Disabilities	N<10	87.7 %	N<10	86.7 %	N<10	85.2 %
Five-Year Graduation Rate Students without Disabilities	N/A	N/A	N/A	N/A	N/A	N/A
Five-Year Graduation Rate Current English Learners (EL)	N<10	86.3 %	N<10	85.3 %	N<10	85.2 %



Five-Year Graduation Rate Non-English Learners (includes Former EL Monitored 1-4 years)	N/A	N/A	N/A	N/A	N/A	N/A
Five-Year Graduation Rate Homeless	N<10	88.5 %	N<10	82.7 %	N<10	77.9 %
Five-Year Graduation Rate Children in Foster Care	N<10	87.5 %	N<10	77.3 %	N<10	68.5 %
Five-Year Graduation Rate Children with Parent that is Military Connected	N<10	100.0 %	N<10	94.7 %	N<10	96.2 %
Five-Year Graduation Rate Gifted and Talented	N<10	100.0 %	N<10	97.8 %	N<10	97.6 %
Five-Year Graduation Rate Female Students	100.0 %	92.7 %	100.0 %	92.7 %	100.0 %	91.2 %
Five-Year Graduation Rate Male Students	100.0 %	88.8 %	94.7 %	87.8 %	91.7 %	86.9 %
Five-Year Graduation Rate Migrant	N<10	85.9 %	N<10	86.2 %	N<10	83.7 %



MODULE: College Readiness

	2017				2019	2020
	District	State	District	State	District	State
American College Test (ACT)						
Participation in Grade 11 Statewide ACT Administration	28	31,425	27	31,568	23	28,61
District Provided Remediation for Students Taking ACT					Y	237
Number of Students Taking ACT in Grades 9-11	32	40,561	31	39,377	34	34,97
Number of Graduates that have taken ACT in High School	27	29,421	30	29,631	25	29,97
ACT Reading Average	18.30	20.32	18.83	20.18	18.28	20.0
ACT English Average	18.56	19.44	16.70	19.28	16.84	18.9
ACT Math Average	17.30	19.12	16.63	18.91	16.80	18.5
ACT Science Average	18.41	19.95	18.63	19.74	19.32	19.5
ACT Composite Average	18.30	19.86	17.93	19.68	18.00	19.4
The School Performance website at the following link has comparison of state and national ACT scores: htt (https://dese.ade.arkansas.gov/Offices/public-school-accountability/school-performance/report-card)	ps://dese.ade.arkans	as.gov/Offices/pul	blic-school-account	tability/school-perfe	ormance/report-car	d
SAT® by College Board						
Number of Students Taking SAT College Admission Test		1,388		1,351		916
SAT Critical Reading Mean		589		591		592
SAT Math Mean		569		569		573
SAT Writing Mean						
Advanced Placement Courses (AP)						
Number of Students Taking Advanced Placement (AP) Courses	14	29,031	13	28,163	4	28,69
Number of AP Exams Taken	11	45,874	8	46,500		37,1
Number of AP Exams Scored 3, 4, or 5	0	15,869	0	16,863		16,88
International Baccalaureate Courses						
Number of Students Taking International Baccalaureate Courses		460		367		404
College Going Rates						
All Students	61.5 %	49.1 %	43.8 %	48.8 %	46.2 %	44.3
African-American	RV	45.0 %	RV	43.8 %	RV	38.9
Hispanic	RV	38.9 %	RV	39.8 %	RV	35.7
Caucasian	61.5 %	52.4 %	43.8 %	52.3 %	46.2 %	48.0
Economically Disadvantaged	58.8 %	41.3 %	38.5 %	41.2 %	43.5 %	36.9
Students with Disabilities	0.0 %	15.1 %	14.3 %	18.3 %	100.0 %	20.2
Current English Learners (EL)	0.0 %	24.0 %	0.0 %	25.9 %	0.0 %	22.6
Homeless	0.0 %	33.7 %	0.0 %	32.7 %	0.0 %	26.5
Children in Foster Care	0.0 %	40.9 %	0.0 %	40.5 %	0.0 %	29.8
Children with Parent that is Military Connected	0.0 %	58.9 %	0.0 %	54.1 %	0.0 %	51.9
Gifted and Talented	100.0 %	69.8 %	75.0 %	71.8 %	0.0 %	67.1
College Credit Accumulation Rates						
All Students	33.3 %	54.1 %	41.2 %	56.1 %	42.9 %	53.9
African-American	RV	37.9 %	RV	39.4 %	RV	37.8
Hispanic	RV	49.7 %	RV	47.5 %	RV	48.1
Caucasian	33.3 %	58.9 %	41.2 %	61.4 %	42.9 %	58.7



Economically Disadvantaged	0.0 %	42.9 %	36.4 %	44.9 %	60.0 %	43.8 %
Students with Disabilities	0.0 %	30.2 %	0.0 %	23.5 %	0.0 %	31.9 %
Current English Learners (EL)	0.0 %	32.5 %	0.0 %	38.1 %	0.0 %	33.3 %
Homeless	0.0 %	35.0 %	0.0 %	35.5 %	0.0 %	33.7 %
Children in Foster Care	0.0 %	51.6 %	0.0 %	42.0 %	0.0 %	41.4 %
Children with Parent that is Military Connected	0.0 %	60.8 %	0.0 %	60.8 %	0.0 %	53.5 %
Gifted and Talented	0.0 %	76.5 %	100.0 %	71.2 %	0.0 %	73.2 %

^{*} The College Credit Accumulation Rate definition from the U.S. Department of Education gives high school graduates two years at an institution of higher education to complete at least one year's worth of college credit that is applicable to a degree. Students graduating in the last school year listed have not yet had two years to complete a year of college credit. Only a basic level of suppression had been applied to CGR and CCAR datasets.



MODULE: School Performance

			2018		2019	-2020
	District	State	District	State	District	State
School Performance Rating		N/A		N/A	cv	N/A
The following link has more information about school rati performance/report-card (https://dese.ade.arkansas.gov/					chool-	
Count of Schools with Rating = A	1	152	0	169	CV	cv
Count of Schools with Rating = B	1	313	2	311	cv	cv
Count of Schools with Rating = C	0	380	0	358	cv	cv
Count of Schools with Rating = D	0	145	0	150	cv	cv
Count of Schools with Rating = F	0	44	0	38	cv	cv
CV is shown instead of a value because Arkansas assessment in school year 2019-2020 due to the			native			
District Provides Textbooks or Digital Resou	rces for all Pu	pils				
District Provides Textbooks or Digital Resources for all Pupils	Υ	100 %	Υ	100 %	Υ	100 %
Annual Accreditation Status						
Accredited	2	1,046	2	1,053	2	1,045
Accredited Cited	0	5	0	0	0	1
Accredited Probationary	0	1	0	1	0	0
Attendance Rate						
Attendance Rate All Students	94.18 %	93.92 %	94.32 %	94.11 %	93.37 %	94.03
Attendance Rate African American	N<10	93.83 %	N<10	93.87 %	100 %	93.57
Attendance Rate Hispanic	N<10	93.95 %	N<10	94.25 %	76.58 %	94.33
Attendance Rate Caucasian	94.47 %	93.53 %	94.16 %	93.68 %	93.9 %	93.76
Attendance Rate Economically Disadvantaged	93.94 %	93.65 %	94.12 %	93.83 %	93.31 %	93.73
Attendance Rate Non-Economically Disadvantaged	94.53 %	93.63 %	95.21 %	93.67 %	93.59 %	93.72
Attendance Rate Students with Disabilities	93.55 %	93.8 %	95.16 %	93.91 %	92.71 %	93.8 %
Attendance Rate Students without Disabilities	94.4 %	93.93 %	94.06 %	94.16 %	93.61 %	94.06
Attendance Rate English Learners (EL)	N<10	94.79 %		94.72 %	%	94.42
Attendance Rate Non-EL (includes Former EL Monitored 1-4 years)	N<10	94.96 %		95.05 %	%	94.84
Attendance Rate Former EL (Monitored 1-4 //ears)	N<10	95.64 %		95.75 %	%	95.78
Attendance Rate Homeless	N<10	90.32 %	N<10	90.33 %	87.34 %	89.74
Attendance Rate Children in Foster Care	N<10	92.95 %	N<10	92.7 %	95 %	92.7 %
Attendance Rate Children with Parent on Active Military Duty	N<10	94.51 %	N<10	94.92 %	94.16 %	95.18
Attendance Rate Gifted and Talented	95.92 %	95.79 %	96.49 %	95.95 %	97.06 %	95.94
Attendance Rate Female Students	95.26 %	93.83 %	95.04 %	94.06 %	93.59 %	93.99
Attendance Rate Male Students	93.22 %	93.96 %	93.68 %	94.15 %	93.14 %	94.05
Attendance Rate Migrant		92.07 %		91.92 %	%	91.49
Dropout Rate						
Propout Rate	0.58 %	2.36 %	0.57 %	2.00 %	0.00 %	1.31 %



College Remediation Rate						
College Remediation Rate	70.4 %	62.8 %	83.3 %	64.9 %	80.0 %	67.1 %
Enrollment						
October 1 Enrollment	374	479,258	376	478,318	357	479,432



MODULE: School Environment

		2	017-2018	2	2018-2019	201	19-2020
		District	t State	Distric	t State	District	State
Discipline Policies Distribu	ited to Parents	100 %	100 %	100 %	100 %	100 %	100 %
Discipline Training Provide	ed to Staff	100 %	100 %	100 %	100 %	100 %	100 %
Parental Involvement Plan	Adopted	100 %	100 %	100 %	100 %	100 %	100 %
District Alternative Learnin Compliance	ng Environment	Υ	100 %	Υ	100 %	Y	100 %
Expulsions			979		926		617
Weapons Incidents			840		787		660
Staff Assaults			852		744		687
Student Assaults		2	3,339		2,761		3,112
Referrals to Law Enforcen	nent		66		95		55
School-related Arrests			10		30		9
Civil Rights Data Collec	tion (CRDC) 20	16-2017					
	Chronic Absences	•	Out-of- School Suspensions	Expulsions	Incidents of Violence	Referrals to Law Enforcement	School- Related Arrests
All Students	54	RV	RV	RV	RV	RV	RV
African-American	RV	RV	RV	RV		RV	RV
Hispanic	RV	RV	RV	RV		RV	RV
Caucasian	50	RV	RV	RV		RV	RV
Economically Disadvantaged							
Students with Disabilities	RV	RV	RV	RV		RV	RV
English Learner	RV	RV	RV	RV		RV	RV
Male	29	RV	RV	RV		RV	RV
Female	25	RV	RV	RV		RV	RV
Civil Rights Data Collec	tion (CRDC) 20	16-2017					
	Pre-K Enrollment	Percentage in Pre-K	AP Enrollment	IB Enrollment	Concurren Enrollmen		entage in Concurrent
All Students	RV	0.00 %	17	RV	21	10	0.24 %
African-American	RV	0.00 %	RV	RV	RV	0	0.00 %
Hispanic	RV	0.00 %	RV	RV	RV	0	0.00 %
Caucasian	RV	0.00 %	17	RV	21	10	0.24 %
Economically Disadvantaged							
Students with Disabilities	RV	0.00 %	RV	RV	RV	0	0.27 %
English Learner	RV	0.00 %	RV	RV	RV	0	0.00 %
Male	RV	0.00 %	12	RV	RV	3	3.77 %
Female	RV	0.00 %	RV	RV	12	6	5.47 %



2019-2020 LEA# 2503000

Link for Civil Rights Data Collection: https://ocrdata.ed.gov/ (https://ocrdata.ed.gov/)

The CRDC is required by the Office for Civil Rights. CRDC collects data on key education and civil rights issues in the nation's public schools. It collects a variety of information on enrollment, programs, and services, most of which is disaggregated into the subgroups of race/ethnicity, sex, limited English proficiency, and disability. The latest CRDS data is from year 2016-2017.



MODULE: Retention

	2017	2017-2018		2018-2019		2019-2020	
	District	State	District	State	District	State	
Number of Students Retained at Grade 1	1	1,085	1	948	0	597	
Percent of Students Retained at Grade 1	3.70 %	2.95 %	4.00 %	2.58 %	0.00 %	1.63 %	
Number of Students Retained at Grade 2	1	369	0	338	0	239	
Percent of Students Retained at Grade 2	3.57 %	1.00 %	0.00 %	0.94 %	0.00 %	0.66 %	
Number of Students Retained at Grade 3	0	158	0	133	0	88	
Percent of Students Retained at Grade 3	0.00 %	0.42 %	0.00 %	0.36 %	0.00 %	0.24 %	
lumber of Students Retained at Grade 4	0	86	0	59	0	35	
Percent of Students Retained at Grade 4	0.00 %	0.22 %	0.00 %	0.16 %	0.00 %	0.10 %	
lumber of Students Retained at Grade 5	0	74	0	53	0	34	
Percent of Students Retained at Grade 5	0.00 %	0.19 %	0.00 %	0.14 %	0.00 %	0.09 %	
lumber of Students Retained at Grade 6	0	139	0	129	1	59	
Percent of Students Retained at Grade 6	0.00 %	0.38 %	0.00 %	0.33 %	2.94 %	0.15 %	
Number of Students Retained at Grade 7	1	209	0	208	0	87	
ercent of Students Retained at Grade 7	3.70 %	0.57 %	0.00 %	0.57 %	0.00 %	0.22 %	
lumber of Students Retained at Grade 8	0	222	0	169	0	110	
ercent of Students Retained at Grade 8	0.00 %	0.61 %	0.00 %	0.46 %	0.00 %	0.30 %	



MODULE: Teacher Quality

	2017		2018-		2019-	2020	
	District	State	District	State	District	State	
Percentage of Teachers Certified (Licensed)	96.1 %	96.8 %	96.5 %	95.9 %	87.5 %	93.1 %	
Percentage of Teachers having Bachelor's Degree as Highest Degree Awarded	32.0 %	53.0 %	35.0 %	52.0 %	30.0 %	51.0 %	
Percentage of Teachers having Master's Degree as Highest Degree Awarded	58.0 %	42.0 %	65.0 %	43.0 %	70.0 %	44.0 %	
Percentage of Teachers with Advanced Degree	0.0 %	1.0 %	0.0 %	1.0 %	0.0 %	1.0 %	
	District	State	District	State	District	State	
All Economic Levels (All Quartiles All Schools)							
Number of Teachers (Certified Teachers)	51	41,834	61	42,200	48	43,029	
Number of Teachers Required to Receive a Summative Evaluation this year under Teacher Excellence and Support System	10	8,035	6	6,952	10	5,362	
Number of Teachers Effective or Above under Teacher Excellence and Support System	10	7,845	6	6,731	10	5,156	
Number Certified by National Board for Professional Teaching Standards	0	2,287		2,377	0	2,179	
Number of Teachers Teaching with Provisional License					1	532	
Percentage of Teachers Teaching with Provisional License					2.1 %	1.2 %	
Number of Teachers Teaching with Emergency Teaching Permit					3	740	
Percentage of Teachers Teaching with Emergency Teaching Permit					6.3 %	1.7 %	
Number of Teachers Teaching with Emergency or Provisional Credentials					4	1,272	
Percentage of Teachers Teaching with Emergency or Provisional Credentials					8.3 %	1.7 %	
Number of Teachers Teaching with Licensure Exceptions (AWL, CWL or SOI) *					0	1,482	
Percentage of Teachers Teaching with Licensure Exceptions (AWL, CWL or SOI)					0.0 %	3.4 %	
Number of Teachers Teaching Out-of-field on Additional Licensure Plan (ALP)					10	2,063	
Percentage of Teachers Teaching Out-of-field on Additional Licensure Plan (ALP)					20.8 %	4.8 %	
Number of Inexperienced Teachers	18	7,134	6	7,348	17	13,902	
Percentage of Teachers who are Inexperienced	35.3 %	17.1 %	9.8 %	17.4 %	35.4 %	32.3 %	
Number of Teachers, Principals, and Assistant Principals	53	43,663	63	1,862	49	45,458	
Number of Inexperienced Teachers, Principals, and Assistant Principals	18				17	14,024	
Percentage of Teachers, Principals, and Assistant Principals who are Inexperienced	34.0 %				34.7 %	30.9 %	
*AWL - Act 1240 Waive Licensure, CWL - Charter School Waive Licensure, SOI - Schools of Inc	novation						
	District	State	District	State	District	State	
High Poverty (Highest Quartile of Schools Free and Reduced Lunch Percentage)							
Number of Teachers (Certified Teachers)		9,078		6,990		9,862	
Number of Teachers Required to Receive a Summative Evaluation this year under Teacher Excellence and Support System		1,324		875		879	
Number of Teachers Effective or Above under Teacher Excellence and Support System		1,262		819		825	
Number Certified by National Board for Professional Teaching Standards		339		251		373	
Number of Teachers Teaching with Provisional License						181	
Percentage of Teachers Teaching with Provisional License						1.8 %	
Number of Teachers Teaching with Emergency Teaching Permit						259	
Percentage of Teachers Teaching with Emergency Teaching Permit						2.6 %	
Number of Teachers Teaching with Emergency or Provisional Credentials						440	



Percentage of Teachers Teaching with Emergency or Provisional Credentials						4.5 %			
Number of Teachers Teaching with Licensure Exceptions (AWL, CWL or SOI) *						675			
Percentage of Teachers Teaching with Licensure Exceptions (AWL, CWL or SOI)						6.8 %			
Number of Teachers Teaching Out-of-field on Additional Licensure Plan (ALP)						499			
Percentage of Teachers Teaching Out-of-field on Additional Licensure Plan (ALP)						5.1 %			
Number of Inexperienced Teachers		1,747		1,367		3,861			
Percentage of Teachers who are Inexperienced		19.2 %		19.6 %		39.2 %			
Number of Teachers, Principals, and Assistant Principals		9,504		302		10,436			
Number of Inexperienced Teachers, Principals, and Assistant Principals						3,892			
Percentage of Teachers, Principals, and Assistant Principals who are Inexperienced						37.3 %			
*AWL - Act 1240 Waive Licensure, CWL - Charter School Waive Licensure, SOI - Schools of Innovation									

	District	State	District	State	District	State
Low Poverty (Lowest Quartile of Schools Free and Reduced Lunch Percentage)						
Number of Teachers (Certified Teachers)		12,453		14,212		12,546
Number of Teachers Required to Receive a Summative Evaluation this year under Teacher Excellence and Support System		2,507		2,466		1,583
Number of Teachers Effective or Above under Teacher Excellence and Support System		2,464		2,407		1,514
Number Certified by National Board for Professional Teaching Standards		877		1,085		831
Number of Teachers Teaching with Provisional License						109
Percentage of Teachers Teaching with Provisional License						0.9 %
Number of Teachers Teaching with Emergency Teaching Permit						94
Percentage of Teachers Teaching with Emergency Teaching Permit						0.7 %
Number of Teachers Teaching with Emergency or Provisional Credentials						203
Percentage of Teachers Teaching with Emergency or Provisional Credentials						1.6 %
Number of Teachers Teaching with Licensure Exceptions (AWL, CWL or SOI) *						301
Percentage of Teachers Teaching with Licensure Exceptions (AWL, CWL or SOI)						2.4 %
Number of Teachers Teaching Out-of-field on Additional Licensure Plan (ALP)						493
Percentage of Teachers Teaching Out-of-field on Additional Licensure Plan (ALP)						3.9 %
Number of Inexperienced Teachers		1,926		2,422		3,570
Percentage of Teachers who are Inexperienced		15.5 %		17.0 %		28.5 %
Number of Teachers, Principals, and Assistant Principals		12,978		643		13,210
Number of Inexperienced Teachers, Principals, and Assistant Principals						3,597
Percentage of Teachers, Principals, and Assistant Principals who are Inexperienced						27.2 %
*AWL - Act 1240 Waive Licensure, CWL - Charter School Waive Licensure, SOI - Schools of In	novation					

	201			8-2019	2019-2020					
	Di	District		strict	District					
School Board Training										
	School Board Member	Hours of Training	School Board Member	Hours of Training	School Board Member	Hours of Training				
	Shawn Batterton	6.00	Shawn Batterton	6.00	Darick Brown	0.00				
	Darick Brown	6.00	Darick Brown	6.00	Ken Cotter	0.00				
	Ken Cotter	6.00	Ken Cotter	6.00	Andy Mccandlis	0.00				
	Andy Mccandlis	6.00	Andy Mccandlis	6.00	Max Shrable	0.00				
	Max Shrable	6.00	Max Shrable	6.00	Charlie Wrav	0.00				





MODULE: School Expenditures

				2012				
	20	17-2018	20	18-2019	20	19-2020		
	District	State	District	State	District	State		
State and Local Expenditures								
State and Local Personnel Expenditures	\$2,817,712	\$2,960,908,776	\$2,845,377	\$3,000,419,199	\$2,898,985	\$3,057,685,304		
State and Local Non-Personnel Expenditures	\$810,822	\$990,242,548	\$906,430	\$1,026,560,444	\$761,608	\$973,723,400		
State and Local Grand Total Expenditures	\$3,628,534	\$3,951,151,324	\$3,751,807	\$4,026,979,643	\$3,660,593	\$4,031,408,703		
State and Local Personnel Per-pupil Expenditures	\$7,473	\$6,231	\$7,599	\$6,316	\$8,105	\$6,419		
State and Local Non-Personnel Per-pupil Expenditures	\$2,151	\$2,084	\$2,421	\$2,161	\$2,129	\$2,044		
State and Local Per-pupil Expenditures	\$9,624	\$8,315	\$10,020	\$8,477	\$10,235	\$8,463		
	District	State	District	State	District	State		
Federal Expenditures								
Federal Personnel Expenditures	\$378,702	\$608,514,045	\$337,825	\$622,312,827	\$325,344	\$630,872,733		
Federal Non-Personnel Expenditures	\$68,612	\$151,320,564	\$87,348	\$157,024,285	\$85,365	\$152,961,414		
Federal Grand Total Expenditures	\$447,314	\$759,834,609	\$425,173	\$779,337,112	\$410,709	\$783,834,148		
Federal Personnel Per-pupil Expenditures	\$1,004	\$1,281	\$902	\$1,310	\$910	\$1,324		
Federal Non-Personnel Per-pupil Expenditures	\$182	\$318	\$233	\$331	\$239	\$321		
Federal Per-pupil Expenditures	\$1,186	\$1,599	\$1,136	\$1,641	\$1,148	\$1,646		
	District	State	District	State	District	State		
Total Expenditures								
Total Personnel Expenditures	\$3,196,414	\$3,569,422,821	\$3,183,203	\$3,622,732,026	\$3,224,329	\$3,688,558,037		
Total Non-Personnel Expenditures	\$879,434	\$1,141,563,112	\$993,778	\$1,183,584,728	\$846,973	\$1,126,684,814		
Total Grand Total Expenditures	\$4,075,848	\$4,710,985,933	\$4,176,980	\$4,806,316,754	\$4,071,302	\$4,815,242,851		
Total Personnel Per-pupil Expenditures	\$8,478	\$7,511	\$8,501	\$7,626	\$9,015	\$7,744		
Total Non-Personnel Per-pupil Expenditures	\$2,332	\$2,402	\$2,654	\$2,491	\$2,368	\$2,365		
Total Per-pupil Expenditures	\$10,810	\$9,914	\$11,156	\$10,117	\$11,383	\$10,109		

^{*} Personnel Expenditures Salaries and Employee Benefits (Object Series 100 and 200)

^{**} Non-Personnel Expenditures = Personnel Expenditures subtracted from Total Expenditures.

	2017-2018		201	18-2019	2019-2020	
	District	State	District	State	District	State
Mills Voted	40.6	38.4	40.6	38.5	40.6	38.8
Average Teacher Salary	\$44,420	\$49,840	\$44,113	\$50,295	\$46,374	\$51,336
Extracurricular Expenditures	\$124,809	\$187,202,332	\$140,346	\$188,643,761	\$114,014	\$201,696,124
Capital Expenditures	\$100,761	\$573,071,733	\$78,036	\$728,022,446	\$37,136	\$728,645,955



Debt Service Expenditures	\$173,301	\$294,033,249	\$195,117	\$317,051,272	\$251,068	\$312,921,645
Free and Reduced Meals						
Percent of Students Eligible for Free and Reduced Meals	66.8 %	60.2 %	67.8 %	59.6 %	73.4 %	60.2 %
State Free and Reduced-Price Meal Rate††		60.6 %		59.7 %		61.0 %
National Free and Reduced-Price Meal Rate†		57.9 %		56.9 %		57.5 %

[†] Source: FNS National databank.

^{††} State Free and Reduced Meal Rate includes preschool and adult education students.



MODULE: Alternatively Tested

				2018-2019			2018-2019 2019-2020		
	ELA	Math	Science	ELA	Math	Science	ELA	Math	Science
Grade 3	RV	RV	RV	RV	RV	RV	cv	CV	cv
Grade 4	RV	RV	RV	RV	RV	RV	CV	CV	CV
Grade 5	RV	RV	RV	RV	RV	RV	CV	CV	CV
Grade 6	RV	RV	RV	RV	RV	RV	CV	CV	CV
Grade 7	RV	RV	RV	RV	RV	RV	CV	CV	CV
Grade 8	RV	RV	RV	RV	RV	RV	CV	CV	CV
Grade 9	RV	RV	RV	RV	RV	RV	cv	cv	CV
Grade 10	RV	RV	RV	RV	RV	RV	CV	CV	CV

Dynamic Learning Maps assessments were not given in school year 2019-2020 due to the COVID-19 outbreak.



		2019-2020					
	% Tested	% In Need of Support	% Close	% Ready	% Exceeds		
Grade 3 English Language Arts (ELA)							
All	cv	CV	CV	cv	cv		
Students with Disabilities	cv	CV	CV	cv	CV		
Students without Disabilities	cv	CV	CV	cv	CV		
English Learner	cv	CV	CV	cv	cv		
Non-English Learner	cv	CV	CV	cv	CV		
English Learner Students without Disabilities	cv	CV	CV	cv	CV		
Non-English Learner Students with Disabilities	cv	CV	CV	cv	CV		
Non-English Learner Students without Disabilities	cv	CV	CV	cv	CV		
Female	cv	CV	CV	cv	CV		
Female Students with Disabilities	CV	CV	CV	cv	cv		
Female Students without Disabilities	CV	CV	CV	cv	cv		
Female Non-English Learner	CV	CV	CV	CV	CV		
Female Non-English Learner with Disabilities	cv	CV	CV	cv	CV		
Female Non-English Learner without Disabilities	cv	CV	CV	cv	cv		
Male	cv	CV	CV	cv	CV		
Male Students with Disabilities	cv	CV	CV	cv	cv		
Male Students without Disabilities	cv	CV	CV	cv	cv		
Male English Learner	cv	CV	CV	cv	cv		
Male Non-English Learner	cv	CV	CV	cv	CV		
Male English Learner without Disabilities	cv	CV	CV	cv	cv		
Male Non-English Learner with Disabilities	cv	CV	CV	cv	cv		
Male Non-English Learner without Disabilities	cv	CV	CV	cv	CV		
African-American	cv	CV	CV	cv	cv		
African-American Students without Disabilities	cv	CV	CV	cv	cv		
African-American Non-English Learner	cv	CV	CV	cv	CV		
African-American Non-English Learner without Disabilities	cv	CV	CV	cv	CV		
African-American Female	cv	CV	CV	cv	CV		
African-American Female without Disabilities	cv	CV	CV	cv	cv		
African-American Female Non-English Learner	cv	cv	CV	cv	cv		
African-American Female Non-English Learner without Disabilities	cv	cv	cv	cv	CV		
Hispanic	cv	CV	cv	cv	cv		
Hispanic Students with Disabilities	CV	CV	CV	CV	CV		
Hispanic Students with Disabilities	cv	CV	cv	cv	cv		
Hispanic English Learner	CV	CV	CV	CV	CV		
Hispanic Non-English Learner	CV	CV	CV	CV	CV		
Thopanio Non English Learner	- ·	~ •		~*	- v		
Hispanic English Learner without Disabilities	cv	cv	cv	cv	CV		

	2019-2020					
Hispanic Non-English Learner without Disabilities	cv	cv	CV	cv	CV	
Hispanic Female	CV	CV	CV	cv	CV	
Hispanic Female with Disabilities	CV	CV	CV	cv	CV	
Hispanic Female without Disabilities	CV	CV	cv	cv	CV	
Hispanic Female Non-English Learner	CV	cv	cv	cv	CV	
Hispanic Female Non-English Learner with Disabilities	CV	CV	cv	cv	CV	
Hispanic Female Non-English Learner without Disabilities	CV	cv	cv	cv	CV	
Hispanic Male	CV	CV	CV	CV	CV	
Hispanic Male with Disabilities	CV	CV	CV	CV	CV	
Hispanic Male without Disabilities	CV	cv	cv	cv	CV	
Hispanic Male English Learner	CV	CV	CV	CV	cv	
Hispanic Male Non-English Learner	CV	cv	cv	cv	CV	
Hispanic Male English Learner without Disabilities	CV	CV	CV	CV	cv	
Hispanic Male Non-English Learner with Disabilities	CV	cv	cv	cv	CV	
Hispanic Male Non-English Learner without Disabilities	CV	cv	cv	cv	CV	
Caucasian	CV	CV	CV	CV	CV	
Caucasian Students with Disabilities	CV	CV	CV	CV	cv	
Caucasian Students without Disabilities	CV	CV	CV	CV	CV	
Caucasian Non-English Learner	CV	CV	CV	CV	CV	
Caucasian Non-English Learner with Disabilities	CV	CV	CV	CV	cv	
Caucasian Non-English Learner without Disabilities	CV	CV	CV	CV	cv	
Caucasian Female	CV	CV	CV	CV	CV	
Caucasian Female with Disabilities	CV	CV	CV	CV	CV	
Caucasian Female without Disabilities	CV	CV	CV	CV	CV	
Caucasian Female Non-English Learner	CV	CV	CV	CV	CV	
Caucasian Female Non-English Learner with Disabilities	CV	CV	CV	CV	CV	
Caucasian Female Non-English Learner without Disabilities	CV	CV	CV	CV	CV	
Caucasian Male	CV	CV	CV	CV	CV	
Caucasian Male with Disabilities	CV	CV	CV	CV	CV	
Caucasian Male without Disabilities	CV	CV	CV	CV	CV	
Caucasian Male Non-English Learner	CV	CV	CV	cv	CV	
Caucasian Male Non-English Learner with Disabilities	CV	CV	CV	cv	CV	
Caucasian Male Non-English Learner without Disabilities	CV	CV	CV	cv	CV	



			2019-2020				
	% Tested	% In Need of Support	% Close	% Ready	% Exceeds		
Grade 3 Mathematics							
All	cv	CV	cv	CV	CV		
Students with Disabilities	cv	CV	cv	CV	CV		
Students without Disabilities	cv	CV	CV	CV	CV		
English Learner	cv	cv	cv	CV	CV		
Non-English Learner	cv	CV	cv	CV	CV		
English Learner Students without Disabilities	cv	CV	cv	CV	CV		
Non-English Learner Students with Disabilities	cv	CV	cv	CV	CV		
Non-English Learner Students without Disabilities	cv	CV	cv	CV	CV		
Female	cv	CV	cv	CV	cv		
Female Students with Disabilities	cv	CV	CV	CV	cv		
Female Students without Disabilities	cv	CV	cv	CV	cv		
Female Non-English Learner	cv	CV	CV	CV	CV		
Female Non-English Learner with Disabilities	cv	CV	CV	CV	CV		
Female Non-English Learner without Disabilities	cv	CV	CV	CV	CV		
Male	CV	CV	CV	CV	cv		
Male Students with Disabilities	cv	CV	cv	CV	CV		
Male Students without Disabilities	cv	CV	cv	CV	CV		
Male English Learner	cv	CV	cv	CV	CV		
Male Non-English Learner	cv	CV	CV	CV	CV		
Male English Learner without Disabilities	cv	CV	cv	CV	CV		
Male Non-English Learner with Disabilities	cv	CV	cv	CV	CV		
Male Non-English Learner without Disabilities	cv	CV	cv	CV	CV		
African-American	cv	CV	cv	CV	CV		
African-American Students without Disabilities	cv	CV	cv	CV	CV		
African-American Non-English Learner	cv	CV	cv	CV	CV		
African-American Non-English Learner without Disabilities	cv	CV	cv	CV	CV		
African-American Female	cv	CV	cv	CV	CV		
African-American Female without Disabilities	cv	CV	cv	CV	cv		
African-American Female Non-English Learner	cv	CV	cv	CV	cv		
African-American Female Non-English Learner without Disabilities	CV	CV	CV	cv	CV		
Hispanic	CV	cv	CV	CV	cv		
Hispanic Students with Disabilities	CV	cv	CV	CV	CV		
Hispanic Students without Disabilities	CV	CV	cv	CV	CV		
Hispanic English Learner	CV	CV	cv	CV	CV		
Hispanic Non-English Learner	CV	CV	cv	CV	CV		
Hispanic English Learner without Disabilities	CV	CV	cv	CV	CV		
Hispanic Non-English Learner with Disabilities	cv	cv	cv	cv	cv		



			2019-20)20	
Hispanic Non-English Learner without Disabilities	cv	cv	cv	cv	CV
Hispanic Female	cv	CV	CV	cv	cv
Hispanic Female with Disabilities	cv	cv	CV	cv	cv
Hispanic Female without Disabilities	cv	cv	CV	cv	cv
Hispanic Female Non-English Learner	cv	cv	cv	cv	cv
Hispanic Female Non-English Learner with Disabilities	cv	cv	CV	cv	cv
Hispanic Female Non-English Learner without Disabilities	cv	cv	cv	cv	cv
Hispanic Male	cv	cv	cv	cv	cv
Hispanic Male with Disabilities	CV	CV	CV	CV	CV
Hispanic Male without Disabilities	cv	cv	cv	cv	cv
Hispanic Male English Learner	CV	cv	cv	cv	cv
Hispanic Male Non-English Learner	CV	cv	cv	cv	cv
Hispanic Male English Learner without Disabilities	CV	cv	cv	cv	cv
Hispanic Male Non-English Learner with Disabilities	cv	cv	CV	cv	cv
Hispanic Male Non-English Learner without Disabilities	cv	cv	CV	cv	cv
Caucasian	cv	cv	cv	cv	cv
Caucasian Students with Disabilities	CV	cv	cv	cv	cv
Caucasian Students without Disabilities	cv	cv	cv	cv	cv
Caucasian Non-English Learner	cv	cv	cv	cv	cv
Caucasian Non-English Learner with Disabilities	CV	CV	CV	CV	CV
Caucasian Non-English Learner without Disabilities	cv	cv	cv	cv	cv
Caucasian Female	cv	cv	cv	cv	cv
Caucasian Female with Disabilities	cv	cv	cv	cv	cv
Caucasian Female without Disabilities	CV	cv	cv	cv	cv
Caucasian Female Non-English Learner	cv	cv	cv	cv	cv
Caucasian Female Non-English Learner with Disabilities	cv	cv	cv	cv	cv
Caucasian Female Non-English Learner without Disabilities	CV	cv	cv	cv	cv
Caucasian Male	CV	cv	cv	cv	cv
Caucasian Male with Disabilities	cv	cv	CV	cv	cv
Caucasian Male without Disabilities	cv	cv	CV	cv	cv
Caucasian Male Non-English Learner	cv	cv	CV	cv	cv
Caucasian Male Non-English Learner with Disabilities	cv	cv	CV	cv	cv
Caucasian Male Non-English Learner without Disabilities	cv	CV	CV	cv	cv



			2019-2020		
	% Tested	% In Need of Support	% Close	% Ready	% Exceeds
Grade 3 Science					
All	cv	CV	cv	CV	CV
Students with Disabilities	cv	CV	cv	CV	CV
Students without Disabilities	cv	CV	cv	CV	CV
English Learner	cv	CV	cv	cv	cv
Non-English Learner	cv	CV	cv	CV	CV
English Learner Students without Disabilities	cv	CV	cv	CV	CV
Non-English Learner Students with Disabilities	cv	CV	cv	CV	CV
Non-English Learner Students without Disabilities	cv	CV	cv	CV	CV
Female	cv	CV	cv	CV	CV
Female Students with Disabilities	cv	CV	CV	CV	cv
Female Students without Disabilities	cv	CV	cv	CV	cv
Female Non-English Learner	cv	CV	cv	CV	cv
Female Non-English Learner with Disabilities	cv	CV	cv	CV	cv
Female Non-English Learner without Disabilities	cv	CV	cv	CV	cv
Male	cv	CV	cv	CV	cv
Male Students with Disabilities	CV	CV	CV	CV	cv
Male Students without Disabilities	cv	CV	cv	CV	cv
Male English Learner	CV	CV	CV	CV	cv
Male Non-English Learner	cv	CV	cv	CV	cv
Male English Learner without Disabilities	cv	CV	CV	CV	CV
Male Non-English Learner with Disabilities	cv	CV	CV	CV	CV
Male Non-English Learner without Disabilities	cv	CV	cv	CV	cv
African-American	CV	CV	CV	CV	cv
African-American Students without Disabilities	CV	cv	cv	CV	CV
African-American Non-English Learner	cv	CV	CV	CV	CV
African-American Non-English Learner without Disabilities	CV	CV	CV	CV	cv
African-American Female	CV	CV	CV	CV	cv
African-American Female without Disabilities	CV	cv	cv	CV	CV
African-American Female Non-English Learner	cv	CV	cv	CV	CV
African-American Female Non-English Learner without Disabilities	cv	cv	CV	cv	CV
Hispanic	cv	CV	CV	CV	cv
Hispanic Students with Disabilities	cv	CV	cv	CV	cv
Hispanic Students without Disabilities	cv	CV	CV	CV	cv
Hispanic English Learner	cv	CV	CV	CV	cv
Hispanic Non-English Learner	cv	CV	cv	CV	cv
Hispanic English Learner without Disabilities	cv	CV	cv	CV	cv
Hispanic Non-English Learner with Disabilities	cv	cv	cv	cv	cv

			2019-20)20	
Hispanic Non-English Learner without Disabilities	cv	CV	CV	CV	cv
Hispanic Female	cv	cv	CV	cv	cv
Hispanic Female with Disabilities	cv	cv	CV	cv	cv
Hispanic Female without Disabilities	cv	cv	CV	cv	CV
Hispanic Female Non-English Learner	cv	cv	cv	cv	cv
Hispanic Female Non-English Learner with Disabilities	cv	cv	CV	cv	cv
Hispanic Female Non-English Learner without Disabilities	cv	cv	CV	cv	cv
Hispanic Male	cv	cv	cv	cv	cv
Hispanic Male with Disabilities	CV	cv	cv	cv	cv
Hispanic Male without Disabilities	cv	cv	cv	cv	cv
Hispanic Male English Learner	cv	cv	cv	cv	cv
Hispanic Male Non-English Learner	cv	cv	cv	cv	cv
Hispanic Male English Learner without Disabilities	cv	cv	cv	cv	cv
Hispanic Male Non-English Learner with Disabilities	cv	cv	cv	cv	cv
Hispanic Male Non-English Learner without Disabilities	CV	cv	cv	cv	cv
Caucasian	CV	cv	cv	cv	cv
Caucasian Students with Disabilities	CV	CV	CV	CV	CV
Caucasian Students without Disabilities	CV	CV	CV	CV	CV
Caucasian Non-English Learner	CV	CV	CV	CV	CV
Caucasian Non-English Learner with Disabilities	CV	CV	CV	CV	CV
Caucasian Non-English Learner without Disabilities	cv	cv	cv	cv	cv
Caucasian Female	cv	cv	cv	cv	cv
Caucasian Female with Disabilities	cv	cv	cv	cv	cv
Caucasian Female without Disabilities	CV	cv	cv	cv	cv
Caucasian Female Non-English Learner	cv	cv	cv	cv	cv
Caucasian Female Non-English Learner with Disabilities	cv	cv	CV	cv	cv
Caucasian Female Non-English Learner without Disabilities	cv	cv	cv	cv	cv
Caucasian Male	CV	cv	cv	cv	cv
Caucasian Male with Disabilities	cv	cv	CV	cv	cv
Caucasian Male without Disabilities	cv	cv	CV	cv	cv
Caucasian Male Non-English Learner	cv	cv	CV	cv	cv
Caucasian Male Non-English Learner with Disabilities	cv	cv	CV	cv	cv
Caucasian Male Non-English Learner without Disabilities	cv	CV	CV	CV	cv



			2019-2020		
	% Tested	% In Need of Support	% Close	% Ready	% Exceeds
Grade 4 English Language Arts (ELA)					
All	CV	cv	CV	CV	CV
Students with Disabilities	cv	CV	cv	CV	CV
Students without Disabilities	cv	CV	CV	CV	CV
English Learner	CV	cv	CV	CV	CV
Non-English Learner	cv	CV	CV	CV	CV
English Learner Students without Disabilities	cv	CV	CV	CV	CV
Non-English Learner Students with Disabilities	cv	CV	CV	CV	CV
Non-English Learner Students without Disabilities	cv	CV	cv	CV	CV
Female	cv	CV	cv	CV	CV
Female Students with Disabilities	cv	CV	cv	CV	CV
Female Students without Disabilities	cv	CV	cv	CV	CV
Female Non-English Learner	cv	CV	cv	CV	CV
Female Non-English Learner with Disabilities	cv	CV	cv	CV	CV
Female Non-English Learner without Disabilities	cv	CV	cv	CV	CV
Male	cv	CV	cv	CV	CV
Male Students with Disabilities	cv	CV	cv	CV	CV
Male Students without Disabilities	cv	CV	cv	CV	CV
Male English Learner	cv	CV	cv	CV	CV
Male Non-English Learner	cv	CV	cv	CV	CV
Male English Learner without Disabilities	cv	CV	cv	CV	CV
Male Non-English Learner with Disabilities	cv	CV	cv	CV	CV
Male Non-English Learner without Disabilities	cv	CV	cv	CV	CV
African-American	cv	CV	cv	CV	CV
African-American Students without Disabilities	cv	CV	cv	CV	CV
African-American Non-English Learner	cv	CV	cv	CV	CV
African-American Non-English Learner without Disabilities	cv	CV	cv	CV	CV
African-American Female	cv	CV	cv	CV	CV
African-American Female without Disabilities	cv	CV	cv	CV	CV
African-American Female Non-English Learner	cv	CV	cv	CV	CV
African-American Female Non-English Learner without Disabilities	cv	CV	cv	CV	CV
Hispanic	cv	CV	CV	CV	CV
Hispanic Students with Disabilities	CV	CV	cv	CV	CV
Hispanic Students without Disabilities	cv	CV	CV	CV	CV
Hispanic English Learner	cv	CV	CV	CV	CV
Hispanic Non-English Learner	cv	CV	CV	CV	CV
Hispanic English Learner without Disabilities	CV	CV	cv	CV	CV
Hispanic Non-English Learner with Disabilities	CV	cv	cv	cv	cv



		2019-2020				
Hispanic Non-English Learner without Disabilities	cv	cv	cv	cv	cv	
Hispanic Female	cv	cv	CV	CV	cv	
Hispanic Female with Disabilities	cv	cv	CV	CV	cv	
Hispanic Female without Disabilities	cv	cv	cv	cv	cv	
Hispanic Female Non-English Learner	CV	CV	CV	CV	cv	
Hispanic Female Non-English Learner with Disabilities	cv	cv	cv	cv	cv	
Hispanic Female Non-English Learner without Disabilities	CV	CV	CV	CV	cv	
Hispanic Male	CV	CV	CV	CV	cv	
Hispanic Male with Disabilities	CV	CV	CV	CV	cv	
Hispanic Male without Disabilities	CV	CV	CV	CV	cv	
Hispanic Male English Learner	CV	CV	CV	CV	cv	
Hispanic Male Non-English Learner	cv	cv	cv	cv	cv	
Hispanic Male English Learner without Disabilities	CV	CV	CV	CV	cv	
Hispanic Male Non-English Learner with Disabilities	cv	cv	cv	cv	cv	
Hispanic Male Non-English Learner without Disabilities	cv	cv	cv	cv	cv	
Caucasian	CV	CV	CV	CV	cv	
Caucasian Students with Disabilities	CV	CV	CV	CV	cv	
Caucasian Students without Disabilities	CV	CV	CV	CV	cv	
Caucasian Non-English Learner	CV	CV	CV	CV	cv	
Caucasian Non-English Learner with Disabilities	CV	CV	CV	CV	cv	
Caucasian Non-English Learner without Disabilities	CV	CV	CV	CV	cv	
Caucasian Female	CV	CV	CV	CV	cv	
Caucasian Female with Disabilities	CV	CV	CV	CV	cv	
Caucasian Female without Disabilities	CV	CV	CV	CV	cv	
Caucasian Female Non-English Learner	CV	CV	CV	CV	cv	
Caucasian Female Non-English Learner with Disabilities	CV	CV	CV	CV	cv	
Caucasian Female Non-English Learner without Disabilities	CV	CV	CV	CV	cv	
Caucasian Male	CV	CV	CV	CV	cv	
Caucasian Male with Disabilities	cv	cv	cv	cv	cv	
Caucasian Male without Disabilities	cv	cv	cv	cv	cv	
Caucasian Male Non-English Learner	cv	cv	cv	cv	cv	
Caucasian Male Non-English Learner with Disabilities	cv	cv	cv	cv	cv	
Caucasian Male Non-English Learner without Disabilities	cv	cv	CV	cv	cv	



			2019-2020		
	% Tested	% In Need of Support	% Close	% Ready	% Exceeds
Grade 4 Mathematics					
All	cv	CV	cv	CV	CV
Students with Disabilities	cv	CV	cv	CV	CV
Students without Disabilities	cv	CV	cv	CV	CV
English Learner	cv	CV	cv	CV	cv
Non-English Learner	cv	CV	cv	CV	CV
English Learner Students without Disabilities	cv	CV	cv	CV	CV
Non-English Learner Students with Disabilities	cv	CV	cv	CV	CV
Non-English Learner Students without Disabilities	cv	CV	cv	CV	CV
Female	cv	CV	cv	CV	CV
Female Students with Disabilities	CV	CV	CV	CV	cv
Female Students without Disabilities	cv	CV	cv	CV	cv
Female Non-English Learner	cv	CV	cv	CV	cv
Female Non-English Learner with Disabilities	cv	CV	cv	CV	cv
Female Non-English Learner without Disabilities	cv	CV	cv	CV	cv
Male	cv	CV	cv	CV	cv
Male Students with Disabilities	cv	CV	cv	CV	cv
Male Students without Disabilities	cv	CV	cv	CV	cv
Male English Learner	cv	CV	cv	CV	cv
Male Non-English Learner	cv	CV	cv	CV	cv
Male English Learner without Disabilities	cv	CV	cv	CV	cv
Male Non-English Learner with Disabilities	cv	CV	cv	CV	cv
Male Non-English Learner without Disabilities	cv	CV	cv	CV	cv
African-American	cv	CV	cv	CV	cv
African-American Students without Disabilities	cv	CV	CV	CV	CV
African-American Non-English Learner	cv	CV	cv	CV	cv
African-American Non-English Learner without Disabilities	cv	CV	CV	CV	cv
African-American Female	cv	CV	cv	CV	cv
African-American Female without Disabilities	cv	CV	CV	CV	CV
African-American Female Non-English Learner	cv	CV	cv	CV	cv
African-American Female Non-English Learner without Disabilities	CV	cv	CV	cv	CV
Hispanic	CV	CV	CV	CV	cv
Hispanic Students with Disabilities	CV	CV	cv	CV	cv
Hispanic Students without Disabilities	CV	CV	CV	CV	cv
Hispanic English Learner	CV	CV	CV	CV	cv
Hispanic Non-English Learner	CV	CV	cv	CV	cv
Hispanic English Learner without Disabilities	CV	CV	cv	CV	cv
Hispanic Non-English Learner with Disabilities	cv	cv	cv	CV	cv



	,				
			2019-20)20	
Hispanic Non-English Learner without Disabilities	cv	cv	cv	cv	CV
Hispanic Female	cv	CV	CV	CV	CV
Hispanic Female with Disabilities	cv	cv	CV	CV	cv
Hispanic Female without Disabilities	cv	cv	CV	CV	cv
Hispanic Female Non-English Learner	cv	cv	CV	CV	cv
Hispanic Female Non-English Learner with Disabilities	cv	CV	CV	CV	CV
Hispanic Female Non-English Learner without Disabilities	cv	cv	CV	CV	cv
Hispanic Male	cv	cv	CV	CV	cv
Hispanic Male with Disabilities	cv	cv	cv	CV	CV
Hispanic Male without Disabilities	cv	cv	CV	CV	cv
Hispanic Male English Learner	cv	cv	cv	cv	CV
Hispanic Male Non-English Learner	cv	cv	cv	cv	CV
Hispanic Male English Learner without Disabilities	cv	cv	cv	cv	CV
Hispanic Male Non-English Learner with Disabilities	cv	cv	cv	cv	CV
Hispanic Male Non-English Learner without Disabilities	cv	cv	cv	CV	cv
Caucasian	cv	cv	cv	cv	cv
Caucasian Students with Disabilities	cv	cv	cv	cv	cv
Caucasian Students without Disabilities	CV	cv	cv	cv	cv
Caucasian Non-English Learner	CV	CV	cv	CV	cv
Caucasian Non-English Learner with Disabilities	CV	CV	cv	CV	cv
Caucasian Non-English Learner without Disabilities	cv	cv	cv	cv	cv
Caucasian Female	CV	CV	cv	CV	cv
Caucasian Female with Disabilities	cv	CV	cv	CV	CV
Caucasian Female without Disabilities	cv	CV	cv	CV	CV
Caucasian Female Non-English Learner	cv	cv	cv	cv	cv
Caucasian Female Non-English Learner with Disabilities	cv	CV	cv	CV	CV
Caucasian Female Non-English Learner without Disabilities	cv	CV	cv	CV	CV
Caucasian Male	cv	CV	CV	CV	CV
Caucasian Male with Disabilities	cv	cv	cv	cv	cv
Caucasian Male without Disabilities	cv	CV	CV	CV	CV
Caucasian Male Non-English Learner	cv	CV	cv	CV	CV
Caucasian Male Non-English Learner with Disabilities	cv	CV	CV	CV	CV
Caucasian Male Non-English Learner without Disabilities	cv	cv	CV	cv	cv



		2019-2020				
	% Tested	% In Need of Support	% Close	% Ready	% Exceeds	
Grade 4 Science						
All	cv	CV	cv	CV	CV	
Students with Disabilities	cv	CV	cv	CV	cv	
Students without Disabilities	cv	CV	cv	CV	cv	
English Learner	cv	CV	CV	cv	cv	
Non-English Learner	cv	CV	cv	CV	cv	
English Learner Students without Disabilities	cv	CV	CV	CV	cv	
Non-English Learner Students with Disabilities	cv	CV	CV	CV	CV	
Non-English Learner Students without Disabilities	cv	CV	cv	CV	CV	
Female	cv	CV	CV	CV	CV	
Female Students with Disabilities	cv	CV	CV	CV	CV	
Female Students without Disabilities	cv	CV	cv	CV	CV	
Female Non-English Learner	cv	CV	cv	CV	cv	
Female Non-English Learner with Disabilities	cv	CV	cv	CV	cv	
Female Non-English Learner without Disabilities	cv	CV	cv	CV	cv	
Male	cv	CV	cv	CV	CV	
Male Students with Disabilities	cv	CV	cv	CV	cv	
Male Students without Disabilities	cv	CV	cv	CV	cv	
Male English Learner	cv	CV	cv	CV	cv	
Male Non-English Learner	cv	CV	cv	CV	cv	
Male English Learner without Disabilities	cv	CV	cv	CV	cv	
Male Non-English Learner with Disabilities	cv	CV	cv	CV	cv	
Male Non-English Learner without Disabilities	cv	CV	cv	CV	CV	
African-American	cv	CV	cv	CV	CV	
African-American Students without Disabilities	cv	CV	cv	CV	cv	
African-American Non-English Learner	cv	CV	cv	CV	cv	
African-American Non-English Learner without Disabilities	cv	CV	cv	CV	cv	
African-American Female	cv	CV	cv	CV	cv	
African-American Female without Disabilities	cv	CV	cv	CV	cv	
African-American Female Non-English Learner	cv	CV	cv	CV	cv	
African-American Female Non-English Learner without	CV	CV	CV	CV	cv	
Disabilities						
Hispanic	CV	CV	CV	CV	cv	
Hispanic Students with Disabilities	CV	CV	CV	CV	cv	
Hispanic Students without Disabilities	CV	CV	CV	CV	cv	
Hispanic English Learner	CV	CV	CV	CV	cv	
Hispanic Non-English Learner	CV	CV	CV	CV	cv	
Hispanic English Learner without Disabilities	CV	CV	CV	CV	cv	
Hispanic Non-English Learner with Disabilities	cv	cv	CV	cv	cv	



			2019-20)20	
Hispanic Non-English Learner without Disabilities	cv	CV	CV	CV	cv
Hispanic Female	cv	cv	CV	CV	cv
Hispanic Female with Disabilities	cv	cv	CV	CV	CV
Hispanic Female without Disabilities	cv	cv	CV	CV	CV
Hispanic Female Non-English Learner	cv	cv	cv	cv	cv
Hispanic Female Non-English Learner with Disabilities	cv	cv	CV	CV	cv
Hispanic Female Non-English Learner without Disabilities	cv	cv	CV	CV	cv
Hispanic Male	cv	cv	cv	cv	cv
Hispanic Male with Disabilities	CV	cv	cv	cv	cv
Hispanic Male without Disabilities	cv	cv	cv	cv	cv
Hispanic Male English Learner	cv	cv	cv	cv	cv
Hispanic Male Non-English Learner	cv	cv	cv	cv	cv
Hispanic Male English Learner without Disabilities	cv	cv	cv	cv	cv
Hispanic Male Non-English Learner with Disabilities	cv	cv	cv	cv	cv
Hispanic Male Non-English Learner without Disabilities	CV	cv	cv	cv	cv
Caucasian	CV	cv	cv	cv	cv
Caucasian Students with Disabilities	CV	CV	CV	CV	CV
Caucasian Students without Disabilities	CV	cv	cv	cv	cv
Caucasian Non-English Learner	CV	CV	CV	CV	CV
Caucasian Non-English Learner with Disabilities	CV	CV	CV	CV	CV
Caucasian Non-English Learner without Disabilities	cv	cv	cv	cv	cv
Caucasian Female	cv	cv	cv	cv	cv
Caucasian Female with Disabilities	cv	cv	cv	cv	cv
Caucasian Female without Disabilities	CV	cv	cv	cv	cv
Caucasian Female Non-English Learner	cv	cv	cv	cv	cv
Caucasian Female Non-English Learner with Disabilities	cv	cv	CV	CV	cv
Caucasian Female Non-English Learner without Disabilities	cv	cv	cv	cv	cv
Caucasian Male	CV	cv	cv	cv	cv
Caucasian Male with Disabilities	cv	cv	CV	cv	cv
Caucasian Male without Disabilities	cv	cv	CV	cv	cv
Caucasian Male Non-English Learner	cv	cv	CV	cv	cv
Caucasian Male Non-English Learner with Disabilities	cv	cv	CV	cv	cv
Caucasian Male Non-English Learner without Disabilities	cv	CV	CV	CV	cv



		2019-2020					
	% Tested	% In Need of Support	% Close	% Ready	% Exceeds		
Grade 5 English Language Arts (ELA)							
All	cv	CV	cv	CV	cv		
Students with Disabilities	cv	CV	cv	CV	cv		
Students without Disabilities	CV	CV	CV	CV	CV		
English Learner	cv	CV	cv	cv	CV		
Non-English Learner	cv	CV	cv	CV	CV		
English Learner Students without Disabilities	cv	CV	cv	CV	CV		
Non-English Learner Students with Disabilities	cv	CV	cv	CV	CV		
Non-English Learner Students without Disabilities	cv	CV	cv	CV	cv		
Female	CV	CV	cv	CV	CV		
Female Students with Disabilities	CV	CV	CV	CV	cv		
Female Students without Disabilities	CV	CV	cv	CV	CV		
Female Non-English Learner	CV	CV	CV	cv	CV		
Female Non-English Learner with Disabilities	cv	CV	cv	CV	CV		
Female Non-English Learner without Disabilities	cv	CV	cv	CV	cv		
Male	cv	CV	cv	CV	CV		
Male Students with Disabilities	cv	CV	cv	CV	cv		
Male Students without Disabilities	cv	CV	cv	CV	cv		
Male English Learner	cv	CV	cv	CV	CV		
Male Non-English Learner	cv	CV	cv	CV	CV		
Male English Learner without Disabilities	cv	CV	cv	CV	cv		
Male Non-English Learner with Disabilities	cv	CV	cv	CV	cv		
Male Non-English Learner without Disabilities	cv	CV	cv	CV	cv		
African-American	cv	CV	cv	CV	CV		
African-American Students without Disabilities	cv	CV	cv	CV	cv		
African-American Non-English Learner	cv	CV	cv	CV	cv		
African-American Non-English Learner without Disabilities	cv	CV	cv	CV	cv		
African-American Female	cv	CV	cv	CV	cv		
African-American Female without Disabilities	cv	CV	CV	CV	CV		
African-American Female Non-English Learner	cv	CV	cv	CV	cv		
African-American Female Non-English Learner without Disabilities	cv	CV	cv	CV	cv		
Hispanic	CV	CV	CV	CV	CV		
Hispanic Students with Disabilities	CV	CV	cv	CV	CV		
Hispanic Students without Disabilities	CV	CV	cv	CV	CV		
Hispanic English Learner	CV	CV	cv	CV	CV		
Hispanic Non-English Learner	CV	CV	CV	CV	CV		
Hispanic English Learner without Disabilities	CV	CV	CV	CV	CV		
Hispanic Non-English Learner with Disabilities	cv	cv	cv	CV	cv		



	2019-2020				
Hispanic Non-English Learner without Disabilities	cv	cv	cv	cv	cv
Hispanic Female	cv	cv	cv	cv	CV
Hispanic Female with Disabilities	cv	CV	cv	cv	cv
Hispanic Female without Disabilities	cv	CV	cv	cv	cv
Hispanic Female Non-English Learner	CV	CV	CV	CV	CV
Hispanic Female Non-English Learner with Disabilities	cv	cv	CV	cv	cv
Hispanic Female Non-English Learner without Disabilities	CV	CV	CV	CV	CV
Hispanic Male	CV	CV	CV	CV	CV
Hispanic Male with Disabilities	CV	CV	CV	CV	CV
Hispanic Male without Disabilities	CV	CV	CV	CV	CV
Hispanic Male English Learner	CV	CV	CV	CV	CV
Hispanic Male Non-English Learner	CV	CV	CV	CV	CV
Hispanic Male English Learner without Disabilities	CV	CV	CV	CV	CV
Hispanic Male Non-English Learner with Disabilities	cv	cv	CV	cv	CV
Hispanic Male Non-English Learner without Disabilities	CV	CV	CV	CV	CV
Caucasian	CV	CV	CV	CV	CV
Caucasian Students with Disabilities	CV	CV	cv	CV	CV
Caucasian Students without Disabilities	CV	CV	cv	CV	CV
Caucasian Non-English Learner	CV	CV	cv	CV	CV
Caucasian Non-English Learner with Disabilities	CV	CV	cv	CV	cv
Caucasian Non-English Learner without Disabilities	CV	CV	CV	CV	CV
Caucasian Female	CV	CV	cv	CV	CV
Caucasian Female with Disabilities	CV	CV	cv	CV	cv
Caucasian Female without Disabilities	CV	CV	cv	CV	CV
Caucasian Female Non-English Learner	CV	CV	CV	CV	CV
Caucasian Female Non-English Learner with Disabilities	CV	CV	CV	CV	CV
Caucasian Female Non-English Learner without Disabilities	CV	CV	CV	CV	CV
Caucasian Male	CV	CV	CV	CV	CV
Caucasian Male with Disabilities	CV	CV	CV	CV	CV
Caucasian Male without Disabilities	CV	CV	CV	CV	CV
Caucasian Male Non-English Learner	CV	CV	CV	CV	CV
Caucasian Male Non-English Learner with Disabilities	CV	CV	CV	CV	CV
Caucasian Male Non-English Learner without Disabilities	CV	CV	CV	CV	CV



	2019-2020				
	% Tested	% In Need of Support	% Close	% Ready	% Exceeds
Grade 5 Mathematics					
All	CV	cv	CV	cv	CV
Students with Disabilities	cv	cv	CV	cv	cv
Students without Disabilities	cv	cv	CV	cv	cv
English Learner	CV	cv	CV	cv	cv
Non-English Learner	cv	cv	CV	cv	cv
English Learner Students without Disabilities	cv	cv	CV	cv	cv
Non-English Learner Students with Disabilities	cv	cv	CV	cv	cv
Non-English Learner Students without Disabilities	CV	cv	CV	cv	cv
Female	cv	cv	CV	cv	cv
Female Students with Disabilities	cv	cv	CV	cv	cv
Female Students without Disabilities	cv	cv	CV	cv	cv
Female Non-English Learner	CV	CV	cv	CV	CV
Female Non-English Learner with Disabilities	CV	CV	cv	CV	CV
Female Non-English Learner without Disabilities	CV	cv	CV	cv	cv
Male	cv	cv	CV	cv	cv
Male Students with Disabilities	CV	CV	cv	CV	CV
Male Students without Disabilities	CV	cv	CV	cv	cv
Male English Learner	CV	cv	CV	cv	cv
Male Non-English Learner	cv	cv	CV	cv	cv
Male English Learner without Disabilities	CV	CV	cv	CV	CV
Male Non-English Learner with Disabilities	CV	cv	CV	cv	cv
Male Non-English Learner without Disabilities	CV	cv	CV	cv	cv
African-American	cv	cv	CV	cv	cv
African-American Students without Disabilities	CV	CV	cv	CV	CV
African-American Non-English Learner	CV	CV	cv	CV	CV
African-American Non-English Learner without Disabilities	CV	cv	CV	cv	cv
African-American Female	cv	cv	CV	cv	cv
African-American Female without Disabilities	CV	cv	CV	cv	cv
African-American Female Non-English Learner	cv	cv	CV	cv	cv
African-American Female Non-English Learner without Disabilities	cv	cv	cv	cv	cv
Hispanic	CV	CV	CV	cv	cv
Hispanic Students with Disabilities	cv	CV	cv	cv	cv
Hispanic Students without Disabilities	cv	cv	cv	cv	cv
Hispanic English Learner	cv	cv	cv	cv	cv
Hispanic Non-English Learner	cv	cv	cv	cv	cv
Hispanic English Learner without Disabilities	cv	CV	cv	cv	cv
Hispanic Non-English Learner with Disabilities	cv	cv	cv	cv	cv

		2019-2020					
Hispanic Non-English Learner without Disabilities	cv	cv	CV	CV	cv		
Hispanic Female	CV	cv	CV	cv	CV		
Hispanic Female with Disabilities	cv	cv	cv	cv	cv		
Hispanic Female without Disabilities	CV	cv	CV	cv	CV		
Hispanic Female Non-English Learner	cv	cv	cv	cv	cv		
Hispanic Female Non-English Learner with Disabilities	cv	cv	cv	cv	cv		
Hispanic Female Non-English Learner without Disabilities	cv	cv	cv	cv	cv		
Hispanic Male	cv	cv	cv	cv	cv		
Hispanic Male with Disabilities	cv	cv	cv	cv	cv		
Hispanic Male without Disabilities	cv	cv	cv	cv	cv		
Hispanic Male English Learner	cv	cv	cv	cv	cv		
Hispanic Male Non-English Learner	cv	cv	cv	cv	cv		
Hispanic Male English Learner without Disabilities	cv	cv	cv	cv	cv		
Hispanic Male Non-English Learner with Disabilities	cv	cv	cv	cv	cv		
Hispanic Male Non-English Learner without Disabilities	cv	cv	cv	cv	cv		
Caucasian	cv	cv	cv	cv	cv		
Caucasian Students with Disabilities	cv	cv	cv	cv	cv		
Caucasian Students without Disabilities	cv	cv	cv	cv	cv		
Caucasian Non-English Learner	cv	cv	cv	cv	cv		
Caucasian Non-English Learner with Disabilities	cv	cv	cv	cv	cv		
Caucasian Non-English Learner without Disabilities	cv	cv	cv	cv	cv		
Caucasian Female	cv	cv	cv	cv	cv		
Caucasian Female with Disabilities	cv	cv	cv	cv	cv		
Caucasian Female without Disabilities	cv	cv	cv	cv	cv		
Caucasian Female Non-English Learner	cv	cv	cv	cv	cv		
Caucasian Female Non-English Learner with Disabilities	cv	cv	cv	cv	cv		
Caucasian Female Non-English Learner without Disabilities	cv	cv	cv	cv	cv		
Caucasian Male	cv	cv	cv	cv	cv		
Caucasian Male with Disabilities	cv	cv	cv	cv	cv		
Caucasian Male without Disabilities	cv	cv	cv	cv	cv		
Caucasian Male Non-English Learner	cv	cv	cv	cv	cv		
Caucasian Male Non-English Learner with Disabilities	cv	cv	cv	cv	cv		
Caucasian Male Non-English Learner without Disabilities	cv	CV	CV	CV	cv		



	2019-2020						
	% Tested	% In Need of Support	% Close	% Ready	% Exceeds		
Grade 5 Science							
All	cv	CV	CV	CV	CV		
Students with Disabilities	cv	cv	CV	cv	CV		
Students without Disabilities	cv	cv	CV	cv	CV		
English Learner	cv	cv	CV	CV	CV		
Non-English Learner	cv	cv	CV	cv	CV		
English Learner Students without Disabilities	cv	cv	CV	cv	CV		
Non-English Learner Students with Disabilities	cv	cv	CV	cv	CV		
Non-English Learner Students without Disabilities	cv	cv	CV	cv	CV		
Female	CV	cv	CV	cv	cv		
Female Students with Disabilities	CV	cv	CV	cv	cv		
Female Students without Disabilities	CV	cv	CV	cv	cv		
Female Non-English Learner	cv	cv	CV	cv	cv		
Female Non-English Learner with Disabilities	cv	CV	cv	CV	CV		
Female Non-English Learner without Disabilities	cv	CV	cv	CV	CV		
Male	cv	CV	cv	CV	CV		
Male Students with Disabilities	cv	cv	CV	cv	cv		
Male Students without Disabilities	cv	CV	cv	CV	CV		
Male English Learner	cv	cv	CV	cv	CV		
Male Non-English Learner	cv	CV	cv	CV	CV		
Male English Learner without Disabilities	cv	cv	CV	cv	cv		
Male Non-English Learner with Disabilities	cv	cv	CV	cv	CV		
Male Non-English Learner without Disabilities	cv	cv	CV	cv	CV		
African-American	cv	cv	CV	cv	CV		
African-American Students without Disabilities	cv	cv	CV	CV	CV		
African-American Non-English Learner	cv	cv	CV	CV	CV		
African-American Non-English Learner without Disabilities	cv	cv	CV	cv	cv		
African-American Female	cv	cv	cv	cv	cv		
African-American Female without Disabilities	cv	cv	CV	cv	cv		
African-American Female Non-English Learner	cv	cv	cv	cv	cv		
African-American Female Non-English Learner without	cv	cv	cv	cv	cv		
Disabilities							
Hispanic	CV	cv	CV	cv	cv		
Hispanic Students with Disabilities	CV	cv	CV	cv	cv		
Hispanic Students without Disabilities	CV	cv	CV	cv	cv		
Hispanic English Learner	CV	cv	CV	cv	cv		
Hispanic Non-English Learner	CV	cv	CV	cv	CV		
Hispanic English Learner without Disabilities	CV	cv	cv	cv	cv		
Hispanic Non-English Learner with Disabilities	cv	cv	CV	cv	CV		

CV						
Ispanic Female CV				2019-20)20	
Fispanic Female with Disabilities	Hispanic Non-English Learner without Disabilities	cv	cv	CV	CV	cv
Fispanic Female without Disabilities	Hispanic Female	CV	cv	CV	CV	cv
Hispanic Female Non-English Learner with Disabilities CV	Hispanic Female with Disabilities	CV	cv	CV	CV	cv
Fispanic Female Non-English Learner with Disabilities	Hispanic Female without Disabilities	CV	cv	CV	CV	cv
Hispanic Female Non-English Learner without Disabilities CV CV CV CV CV CV CV CV CV C	Hispanic Female Non-English Learner	cv	cv	cv	cv	cv
Hispanic Male CV Hispanic Male with Disabilities CV	Hispanic Female Non-English Learner with Disabilities	CV	cv	CV	CV	cv
Hispanic Male with Disabilities CV CV CV CV CV CV CV Hispanic Male without Disabilities CV C	Hispanic Female Non-English Learner without Disabilities	cv	cv	cv	cv	cv
Hispanic Male without Disabilities CV C	Hispanic Male	cv	cv	cv	cv	cv
Fispanic Male English Learner	Hispanic Male with Disabilities	cv	cv	cv	cv	cv
CV	Hispanic Male without Disabilities	cv	cv	cv	cv	cv
Hispanic Male English Learner without Disabilities CV CV CV CV CV CV CV CV CV C	Hispanic Male English Learner	cv	cv	cv	cv	cv
Hispanic Male Non-English Learner with Disabilities CV CV CV CV CV CV CV CV CV C	Hispanic Male Non-English Learner	cv	cv	cv	cv	cv
Hispanic Male Non-English Learner without Disabilities CV CV CV CV CV CV CV CV CV C	Hispanic Male English Learner without Disabilities	cv	cv	cv	cv	cv
Caucasian Students with Disabilities CV	Hispanic Male Non-English Learner with Disabilities	CV	cv	CV	CV	cv
Caucasian Students with Disabilities CV CV CV CV CV CV CV CV CV C	Hispanic Male Non-English Learner without Disabilities	CV	cv	CV	CV	cv
Caucasian Students without Disabilities CV CV CV CV CV CV CV CV CV C	Caucasian	CV	cv	CV	CV	cv
Caucasian Non-English Learner With Disabilities CV	Caucasian Students with Disabilities	cv	cv	cv	cv	cv
Caucasian Non-English Learner with Disabilities CV CV CV CV CV CV CV CV CV C	Caucasian Students without Disabilities	cv	cv	cv	cv	cv
Caucasian Non-English Learner without Disabilities CV CV CV CV CV CV CV CV CV C	Caucasian Non-English Learner	cv	cv	cv	cv	cv
Caucasian Female CV CV CV CV CV Caucasian Female with Disabilities CV CV CV CV CV Caucasian Female without Disabilities CV CV CV CV CV Caucasian Female without Disabilities CV CV CV CV CV CV Caucasian Female Non-English Learner CV CV CV CV CV CV Caucasian Female Non-English Learner with Disabilities CV CV CV CV CV CV Caucasian Female Non-English Learner without Disabilities CV CV CV CV CV CV Caucasian Male Non-English Learner without Disabilities CV CV CV CV CV CV Caucasian Male with Disabilities CV CV CV CV CV CV Caucasian Male with Disabilities CV CV CV CV CV CV Caucasian Male without Disabilities CV CV CV CV CV CV CAucasian Male Non-English Learner CV CV CV CV CV CV Caucasian Male Non-English Learner CV CV CV CV CV CV CAucasian Male Non-English Learner CV CV CV CV CV CV CAucasian Male Non-English Learner	Caucasian Non-English Learner with Disabilities	cv	cv	cv	cv	cv
Caucasian Female with Disabilities CV CV CV CV CV CV CV CV CV C	Caucasian Non-English Learner without Disabilities	CV	cv	CV	CV	cv
Caucasian Female without Disabilities CV CV CV CV CV CV CV CV CV C	Caucasian Female	CV	cv	CV	CV	cv
Caucasian Female Non-English Learner CV CV CV CV CV CV CV CV CV C	Caucasian Female with Disabilities	CV	cv	CV	CV	cv
Caucasian Female Non-English Learner with Disabilities CV	Caucasian Female without Disabilities	CV	cv	CV	CV	cv
Caucasian Female Non-English Learner without Disabilities CV	Caucasian Female Non-English Learner	CV	cv	CV	CV	cv
Caucasian Male CV CV	Caucasian Female Non-English Learner with Disabilities	CV	cv	CV	CV	cv
Caucasian Male with Disabilities CV	Caucasian Female Non-English Learner without Disabilities	CV	cv	CV	CV	cv
Caucasian Male without Disabilities CV CU Cucasian Male Non-English Learner CV	Caucasian Male	CV	cv	CV	cv	cv
Caucasian Male Non-English Learner CV	Caucasian Male with Disabilities	CV	cv	CV	CV	cv
Caucasian Male Non-English Learner with Disabilities CV CV CV CV CV	Caucasian Male without Disabilities	CV	cv	CV	CV	cv
3	Caucasian Male Non-English Learner	CV	cv	CV	CV	cv
Caucasian Male Non-English Learner without Disabilities CV CV CV CV CV	Caucasian Male Non-English Learner with Disabilities	CV	cv	CV	CV	cv
	Caucasian Male Non-English Learner without Disabilities	CV	CV	cv	cv	cv



			2019-2020		
	% Tested	% In Need of Support	% Close	% Ready	% Exceeds
Grade 6 English Language Arts (ELA)					
All	cv	CV	cv	CV	CV
Students with Disabilities	cv	CV	cv	CV	CV
Students without Disabilities	cv	CV	cv	CV	cv
English Learner	cv	CV	cv	CV	CV
Non-English Learner	cv	CV	cv	CV	CV
English Learner Students without Disabilities	cv	CV	cv	CV	CV
Non-English Learner Students with Disabilities	cv	CV	cv	CV	CV
Non-English Learner Students without Disabilities	cv	CV	cv	CV	cv
Female	cv	CV	cv	CV	cv
Female Students with Disabilities	cv	CV	cv	CV	cv
Female Students without Disabilities	cv	CV	CV	CV	cv
Female Non-English Learner	cv	CV	CV	CV	CV
Female Non-English Learner with Disabilities	cv	CV	CV	CV	CV
Female Non-English Learner without Disabilities	cv	CV	CV	CV	CV
Male	cv	CV	CV	CV	cv
Male Students with Disabilities	cv	CV	cv	CV	cv
Male Students without Disabilities	cv	CV	CV	CV	CV
Male English Learner	cv	CV	cv	CV	cv
Male Non-English Learner	cv	CV	CV	CV	CV
Male English Learner without Disabilities	cv	CV	cv	CV	CV
Male Non-English Learner with Disabilities	cv	CV	CV	CV	CV
Male Non-English Learner without Disabilities	cv	CV	CV	CV	CV
African-American	cv	CV	CV	CV	CV
African-American Students without Disabilities	cv	CV	cv	CV	cv
African-American Non-English Learner	cv	CV	CV	CV	CV
African-American Non-English Learner without Disabilities	cv	CV	CV	CV	CV
African-American Female	cv	CV	CV	CV	CV
African-American Female without Disabilities	cv	CV	cv	CV	cv
African-American Female Non-English Learner	CV	CV	CV	CV	cv
African-American Female Non-English Learner without	CV	CV	CV	CV	cv
Disabilities					
Hispanic	cv	CV	CV	CV	CV
Hispanic Students with Disabilities	CV	CV	cv	CV	CV
Hispanic Students without Disabilities	CV	CV	CV	CV	cv
Hispanic English Learner	CV	CV	CV	CV	cv
Hispanic Non-English Learner	CV	CV	CV	CV	cv
Hispanic English Learner without Disabilities	CV	CV	CV	CV	cv
Hispanic Non-English Learner with Disabilities	cv	cv	CV	cv	cv

			2019-20)20	
Hispanic Non-English Learner without Disabilities	cv	cv	cv	cv	cv
Hispanic Female	cv	CV	CV	CV	cv
Hispanic Female with Disabilities	cv	CV	CV	CV	cv
Hispanic Female without Disabilities	cv	CV	CV	CV	cv
Hispanic Female Non-English Learner	cv	CV	CV	CV	cv
Hispanic Female Non-English Learner with Disabilities	cv	CV	CV	CV	cv
Hispanic Female Non-English Learner without Disabilities	cv	CV	CV	CV	cv
Hispanic Male	cv	cv	cv	cv	cv
Hispanic Male with Disabilities	CV	cv	cv	cv	cv
Hispanic Male without Disabilities	cv	cv	cv	cv	cv
Hispanic Male English Learner	cv	cv	cv	CV	cv
Hispanic Male Non-English Learner	cv	cv	cv	cv	cv
Hispanic Male English Learner without Disabilities	CV	cv	cv	cv	cv
Hispanic Male Non-English Learner with Disabilities	cv	cv	cv	cv	cv
Hispanic Male Non-English Learner without Disabilities	cv	cv	cv	cv	cv
Caucasian	CV	cv	cv	cv	cv
Caucasian Students with Disabilities	CV	CV	cv	CV	cv
Caucasian Students without Disabilities	CV	CV	cv	CV	cv
Caucasian Non-English Learner	CV	CV	cv	CV	cv
Caucasian Non-English Learner with Disabilities	CV	cv	cv	cv	cv
Caucasian Non-English Learner without Disabilities	cv	cv	cv	cv	cv
Caucasian Female	cv	cv	cv	cv	cv
Caucasian Female with Disabilities	CV	cv	cv	cv	cv
Caucasian Female without Disabilities	CV	CV	cv	CV	cv
Caucasian Female Non-English Learner	cv	cv	cv	cv	cv
Caucasian Female Non-English Learner with Disabilities	cv	cv	cv	cv	cv
Caucasian Female Non-English Learner without Disabilities	cv	cv	cv	CV	cv
Caucasian Male	cv	cv	cv	cv	cv
Caucasian Male with Disabilities	cv	cv	cv	cv	CV
Caucasian Male without Disabilities	cv	cv	cv	CV	cv
Caucasian Male Non-English Learner	cv	cv	cv	CV	cv
Caucasian Male Non-English Learner with Disabilities	cv	cv	cv	CV	cv
Caucasian Male Non-English Learner without Disabilities	cv	cv	cv	cv	cv



			2019-2020				
	% Tested	% In Need of Support	% Close	% Ready	% Exceeds		
Grade 6 Mathematics							
All	cv	CV	cv	CV	CV		
Students with Disabilities	cv	CV	cv	CV	CV		
Students without Disabilities	cv	CV	CV	CV	cv		
English Learner	cv	CV	cv	CV	CV		
Non-English Learner	cv	CV	cv	CV	CV		
English Learner Students without Disabilities	cv	CV	cv	CV	CV		
Non-English Learner Students with Disabilities	cv	CV	cv	CV	CV		
Non-English Learner Students without Disabilities	cv	cv	cv	CV	CV		
Female	cv	cv	cv	CV	CV		
Female Students with Disabilities	CV	cv	CV	CV	cv		
Female Students without Disabilities	cv	cv	cv	CV	CV		
Female Non-English Learner	cv	cv	cv	CV	CV		
Female Non-English Learner with Disabilities	cv	cv	cv	CV	CV		
Female Non-English Learner without Disabilities	cv	cv	cv	CV	CV		
Male	cv	cv	cv	CV	CV		
Male Students with Disabilities	cv	cv	cv	CV	CV		
Male Students without Disabilities	cv	cv	cv	CV	CV		
Male English Learner	cv	cv	cv	CV	CV		
Male Non-English Learner	cv	cv	cv	CV	CV		
Male English Learner without Disabilities	cv	cv	cv	CV	CV		
Male Non-English Learner with Disabilities	cv	cv	cv	CV	CV		
Male Non-English Learner without Disabilities	cv	cv	cv	CV	CV		
African-American	cv	cv	cv	CV	CV		
African-American Students without Disabilities	cv	CV	CV	CV	CV		
African-American Non-English Learner	cv	CV	CV	CV	CV		
African-American Non-English Learner without Disabilities	cv	cv	cv	CV	CV		
African-American Female	cv	cv	cv	CV	CV		
African-American Female without Disabilities	cv	CV	CV	CV	CV		
African-American Female Non-English Learner	CV	cv	CV	CV	CV		
African-American Female Non-English Learner without Disabilities	cv	CV	CV	cv	cv		
Hispanic	CV	cv	CV	CV	CV		
Hispanic Students with Disabilities	CV	cv	CV	CV	cv		
Hispanic Students without Disabilities	CV	cv	CV	CV	cv		
Hispanic English Learner	CV	cv	CV	CV	cv		
Hispanic Non-English Learner	CV	cv	CV	CV	cv		
Hispanic English Learner without Disabilities	CV	cv	CV	CV	cv		
Hispanic Non-English Learner with Disabilities	cv	cv	cv	cv	cv		



CV						
Ispanic Female CV				2019-20)20	
Fispanic Female with Disabilities	Hispanic Non-English Learner without Disabilities	cv	cv	CV	cv	cv
Fispanic Female without Disabilities	Hispanic Female	CV	cv	CV	CV	cv
Hispanic Female Non-English Learner with Disabilities CV	Hispanic Female with Disabilities	CV	cv	CV	CV	cv
Fispanic Female Non-English Learner with Disabilities	Hispanic Female without Disabilities	CV	cv	CV	CV	cv
Hispanic Female Non-English Learner without Disabilities CV CV CV CV CV CV CV CV CV C	Hispanic Female Non-English Learner	cv	cv	cv	cv	cv
Hispanic Male CV Hispanic Male with Disabilities CV	Hispanic Female Non-English Learner with Disabilities	CV	cv	CV	CV	cv
Hispanic Male with Disabilities CV CV CV CV CV CV CV Hispanic Male without Disabilities CV C	Hispanic Female Non-English Learner without Disabilities	cv	cv	cv	cv	cv
Hispanic Male without Disabilities CV C	Hispanic Male	cv	cv	cv	cv	cv
Fispanic Male English Learner	Hispanic Male with Disabilities	cv	cv	cv	cv	cv
CV	Hispanic Male without Disabilities	cv	cv	cv	cv	cv
Hispanic Male English Learner without Disabilities CV CV CV CV CV CV CV CV CV C	Hispanic Male English Learner	cv	cv	cv	cv	cv
Hispanic Male Non-English Learner with Disabilities CV CV CV CV CV CV CV CV CV C	Hispanic Male Non-English Learner	cv	cv	cv	cv	cv
Hispanic Male Non-English Learner without Disabilities CV C	Hispanic Male English Learner without Disabilities	cv	cv	cv	cv	cv
Caucasian Students with Disabilities CV C	Hispanic Male Non-English Learner with Disabilities	CV	cv	CV	CV	cv
Caucasian Students with Disabilities CV CV CV CV CV CV CV CV CV C	Hispanic Male Non-English Learner without Disabilities	CV	cv	CV	CV	cv
Caucasian Students without Disabilities CV CV CV CV CV CV CV CV CV C	Caucasian	CV	cv	CV	CV	cv
Caucasian Non-English Learner With Disabilities CV	Caucasian Students with Disabilities	CV	cv	CV	CV	cv
Caucasian Non-English Learner with Disabilities CV CV CV CV CV CV CV CV CV C	Caucasian Students without Disabilities	cv	cv	cv	cv	cv
Caucasian Non-English Learner without Disabilities CV CV CV CV CV CV CV CV CV C	Caucasian Non-English Learner	cv	cv	cv	cv	cv
Caucasian Female CV CV CV CV CV Caucasian Female with Disabilities CV CV CV CV CV Caucasian Female without Disabilities CV CV CV CV CV Caucasian Female without Disabilities CV CV CV CV CV CV Caucasian Female Non-English Learner CV CV CV CV CV CV Caucasian Female Non-English Learner with Disabilities CV CV CV CV CV CV Caucasian Female Non-English Learner without Disabilities CV CV CV CV CV CV Caucasian Male Non-English Learner without Disabilities CV CV CV CV CV CV Caucasian Male with Disabilities CV CV CV CV CV CV Caucasian Male with Disabilities CV CV CV CV CV CV Caucasian Male without Disabilities CV CV CV CV CV CV CAucasian Male Non-English Learner CV CV CV CV CV CV Caucasian Male Non-English Learner CV CV CV CV CV CV CAucasian Male Non-English Learner CV CV CV CV CV CV CAucasian Male Non-English Learner	Caucasian Non-English Learner with Disabilities	cv	cv	cv	cv	cv
Caucasian Female with Disabilities CV CV CV CV CV CV CV CV CV C	Caucasian Non-English Learner without Disabilities	CV	cv	CV	CV	cv
Caucasian Female without Disabilities CV CV CV CV CV CV CV CV CV C	Caucasian Female	CV	cv	CV	CV	cv
Caucasian Female Non-English Learner CV CV CV CV CV CV CV CV CV C	Caucasian Female with Disabilities	CV	cv	CV	CV	cv
Caucasian Female Non-English Learner with Disabilities CV	Caucasian Female without Disabilities	CV	cv	CV	CV	cv
Caucasian Female Non-English Learner without Disabilities CV	Caucasian Female Non-English Learner	CV	cv	CV	CV	cv
Caucasian Male CV CV	Caucasian Female Non-English Learner with Disabilities	CV	cv	CV	CV	cv
Caucasian Male with Disabilities CV	Caucasian Female Non-English Learner without Disabilities	CV	cv	CV	CV	cv
Caucasian Male without Disabilities CV CU Cucasian Male Non-English Learner CV	Caucasian Male	CV	cv	CV	cv	cv
Caucasian Male Non-English Learner CV	Caucasian Male with Disabilities	CV	cv	CV	CV	cv
Caucasian Male Non-English Learner with Disabilities CV CV CV CV CV	Caucasian Male without Disabilities	CV	cv	CV	CV	cv
3	Caucasian Male Non-English Learner	CV	cv	CV	CV	cv
Caucasian Male Non-English Learner without Disabilities CV CV CV CV CV	Caucasian Male Non-English Learner with Disabilities	CV	cv	CV	CV	cv
	Caucasian Male Non-English Learner without Disabilities	CV	CV	cv	cv	cv



			2019-2020		
	% Tested	% In Need of Support	% Close	% Ready	% Exceeds
Grade 6 Science					
All	cv	cv	CV	cv	cv
Students with Disabilities	cv	cv	CV	cv	cv
Students without Disabilities	CV	cv	CV	cv	cv
English Learner	cv	CV	cv	CV	CV
Non-English Learner	cv	CV	cv	CV	CV
English Learner Students without Disabilities	cv	CV	cv	CV	CV
Non-English Learner Students with Disabilities	cv	CV	cv	CV	CV
Non-English Learner Students without Disabilities	cv	cv	CV	cv	cv
Female	cv	cv	CV	cv	cv
Female Students with Disabilities	cv	cv	CV	cv	cv
Female Students without Disabilities	cv	cv	CV	cv	cv
Female Non-English Learner	CV	cv	CV	CV	cv
Female Non-English Learner with Disabilities	CV	cv	CV	CV	cv
Female Non-English Learner without Disabilities	CV	cv	CV	CV	cv
Male	cv	cv	CV	cv	cv
Male Students with Disabilities	CV	cv	CV	CV	cv
Male Students without Disabilities	CV	cv	CV	CV	cv
Male English Learner	CV	cv	CV	CV	cv
Male Non-English Learner	CV	cv	CV	CV	cv
Male English Learner without Disabilities	CV	cv	CV	CV	cv
Male Non-English Learner with Disabilities	CV	cv	CV	CV	cv
Male Non-English Learner without Disabilities	CV	cv	CV	CV	cv
African-American	CV	cv	CV	CV	cv
African-American Students without Disabilities	cv	CV	CV	CV	CV
African-American Non-English Learner	cv	CV	CV	CV	CV
African-American Non-English Learner without Disabilities	cv	CV	CV	CV	CV
African-American Female	cv	CV	CV	CV	CV
African-American Female without Disabilities	CV	cv	CV	CV	CV
African-American Female Non-English Learner	cv	CV	CV	CV	CV
African-American Female Non-English Learner without	cv	CV	CV	CV	CV
Disabilities					
Hispanic	cv	cv	CV	CV	cv
Hispanic Students with Disabilities	CV	cv	cv	cv	cv
Hispanic Students without Disabilities	CV	cv	CV	cv	cv
Hispanic English Learner	CV	cv	CV	cv	cv
Hispanic Non-English Learner	CV	cv	cv	cv	cv
Hispanic English Learner without Disabilities	CV	cv	CV	cv	cv
Hispanic Non-English Learner with Disabilities	cv	cv	CV	cv	cv



			2019-20)20	
Hispanic Non-English Learner without Disabilities	cv	cv	CV	CV	cv
Hispanic Female	CV	cv	CV	cv	cv
Hispanic Female with Disabilities	CV	cv	CV	cv	cv
Hispanic Female without Disabilities	CV	cv	CV	cv	cv
Hispanic Female Non-English Learner	cv	cv	cv	cv	cv
Hispanic Female Non-English Learner with Disabilities	CV	cv	CV	cv	cv
Hispanic Female Non-English Learner without Disabilities	cv	cv	cv	cv	cv
Hispanic Male	cv	cv	cv	cv	cv
Hispanic Male with Disabilities	cv	CV	CV	CV	cv
Hispanic Male without Disabilities	cv	cv	cv	cv	cv
Hispanic Male English Learner	cv	cv	cv	cv	cv
Hispanic Male Non-English Learner	cv	cv	cv	cv	cv
Hispanic Male English Learner without Disabilities	cv	cv	cv	cv	cv
Hispanic Male Non-English Learner with Disabilities	cv	cv	cv	cv	cv
Hispanic Male Non-English Learner without Disabilities	cv	cv	cv	cv	cv
Caucasian	cv	cv	cv	cv	cv
Caucasian Students with Disabilities	cv	cv	cv	cv	cv
Caucasian Students without Disabilities	cv	cv	cv	cv	cv
Caucasian Non-English Learner	cv	CV	CV	CV	cv
Caucasian Non-English Learner with Disabilities	cv	CV	CV	CV	cv
Caucasian Non-English Learner without Disabilities	cv	cv	cv	cv	cv
Caucasian Female	cv	cv	cv	cv	cv
Caucasian Female with Disabilities	cv	cv	cv	cv	cv
Caucasian Female without Disabilities	cv	cv	cv	cv	cv
Caucasian Female Non-English Learner	cv	cv	cv	cv	cv
Caucasian Female Non-English Learner with Disabilities	CV	cv	cv	cv	cv
Caucasian Female Non-English Learner without Disabilities	CV	cv	CV	cv	cv
Caucasian Male	cv	cv	cv	cv	cv
Caucasian Male with Disabilities	CV	cv	cv	cv	cv
Caucasian Male without Disabilities	CV	cv	cv	cv	cv
Caucasian Male Non-English Learner	CV	cv	cv	cv	cv
Caucasian Male Non-English Learner with Disabilities	CV	cv	cv	cv	cv
Caucasian Male Non-English Learner without Disabilities	cv	CV	CV	CV	cv



	2019-2020				
	% Tested	% In Need of Support	% Close	% Ready	% Exceeds
Grade 7 English Language Arts (ELA)					
All	CV	cv	CV	cv	cv
Students with Disabilities	CV	cv	CV	cv	cv
Students without Disabilities	CV	cv	CV	cv	cv
English Learner	cv	cv	CV	cv	cv
Non-English Learner	cv	cv	CV	cv	cv
English Learner Students without Disabilities	cv	cv	CV	cv	cv
Non-English Learner Students with Disabilities	cv	cv	CV	cv	cv
Non-English Learner Students without Disabilities	CV	CV	cv	CV	CV
Female	CV	CV	cv	CV	CV
Female Students with Disabilities	CV	cv	CV	cv	cv
Female Students without Disabilities	CV	CV	cv	CV	CV
Female Non-English Learner	CV	CV	cv	CV	CV
Female Non-English Learner with Disabilities	CV	CV	cv	CV	CV
Female Non-English Learner without Disabilities	CV	CV	cv	CV	CV
Male	CV	cv	CV	cv	cv
Male Students with Disabilities	CV	cv	CV	cv	cv
Male Students without Disabilities	CV	CV	cv	CV	CV
Male English Learner	CV	CV	cv	CV	CV
Male Non-English Learner	CV	CV	cv	CV	CV
Male English Learner without Disabilities	CV	cv	CV	cv	cv
Male Non-English Learner with Disabilities	CV	CV	cv	CV	CV
Male Non-English Learner without Disabilities	CV	CV	cv	CV	CV
African-American	CV	CV	cv	CV	CV
African-American Students without Disabilities	CV	cv	CV	cv	cv
African-American Non-English Learner	CV	cv	CV	cv	cv
African-American Non-English Learner without Disabilities	CV	cv	CV	cv	cv
African-American Female	CV	CV	cv	CV	CV
African-American Female without Disabilities	CV	cv	CV	cv	cv
African-American Female Non-English Learner	CV	cv	CV	cv	cv
African-American Female Non-English Learner without Disabilities	cv	CV	cv	CV	CV
Hispanic	cv	cv	cv	cv	cv
Hispanic Students with Disabilities	cv	cv	cv	cv	cv
Hispanic Students without Disabilities	cv	cv	cv	cv	cv
Hispanic English Learner	cv	cv	CV	cv	cv
Hispanic Non-English Learner	cv	cv	CV	cv	cv
Hispanic English Learner without Disabilities	cv	cv	CV	cv	cv
Hispanic Non-English Learner with Disabilities	cv	cv	cv	cv	cv

			2019-2020		
Hispanic Non-English Learner without Disabilities	CV	cv	cv	cv	cv
Hispanic Female	CV	cv	CV	CV	cv
Hispanic Female with Disabilities	CV	cv	CV	CV	CV
Hispanic Female without Disabilities	CV	cv	CV	CV	cv
Hispanic Female Non-English Learner	CV	CV	CV	CV	CV
Hispanic Female Non-English Learner with Disabilities	CV	cv	CV	CV	cv
Hispanic Female Non-English Learner without Disabilities	CV	CV	CV	CV	cv
Hispanic Male	cv	CV	CV	CV	CV
Hispanic Male with Disabilities	CV	CV	CV	CV	CV
Hispanic Male without Disabilities	CV	CV	CV	CV	cv
Hispanic Male English Learner	CV	CV	CV	CV	cv
Hispanic Male Non-English Learner	CV	CV	CV	CV	cv
Hispanic Male English Learner without Disabilities	cv	CV	CV	CV	CV
Hispanic Male Non-English Learner with Disabilities	CV	CV	CV	CV	cv
Hispanic Male Non-English Learner without Disabilities	cv	CV	CV	CV	cv
Caucasian	cv	CV	CV	CV	CV
Caucasian Students with Disabilities	cv	CV	CV	CV	CV
Caucasian Students without Disabilities	CV	CV	CV	CV	cv
Caucasian Non-English Learner	CV	CV	CV	CV	cv
Caucasian Non-English Learner with Disabilities	CV	CV	CV	CV	CV
Caucasian Non-English Learner without Disabilities	CV	CV	CV	CV	CV
Caucasian Female	CV	CV	CV	CV	cv
Caucasian Female with Disabilities	CV	CV	CV	CV	cv
Caucasian Female without Disabilities	cv	CV	CV	CV	cv
Caucasian Female Non-English Learner	CV	cv	cv	cv	cv
Caucasian Female Non-English Learner with Disabilities	CV	cv	CV	CV	CV
Caucasian Female Non-English Learner without Disabilities	CV	CV	CV	CV	cv
Caucasian Male	CV	CV	CV	CV	cv
Caucasian Male with Disabilities	CV	cv	CV	CV	cv
Caucasian Male without Disabilities	CV	cv	CV	CV	cv
Caucasian Male Non-English Learner	CV	cv	CV	CV	cv
				01/	cv
Caucasian Male Non-English Learner with Disabilities	CV	CV	CV	CV	CV



	2019-2020				
	% Tested	% In Need of Support	% Close	% Ready	% Exceeds
Grade 7 Mathematics					
All	cv	cv	cv	CV	cv
Students with Disabilities	cv	cv	CV	CV	cv
Students without Disabilities	cv	cv	CV	CV	cv
English Learner	cv	CV	CV	CV	cv
Non-English Learner	cv	CV	CV	CV	CV
English Learner Students without Disabilities	cv	CV	CV	CV	CV
Non-English Learner Students with Disabilities	cv	CV	CV	CV	CV
Non-English Learner Students without Disabilities	cv	cv	cv	cv	cv
Female	cv	cv	CV	CV	cv
Female Students with Disabilities	cv	cv	CV	CV	cv
Female Students without Disabilities	cv	cv	CV	CV	cv
Female Non-English Learner	CV	CV	CV	CV	cv
Female Non-English Learner with Disabilities	CV	CV	CV	CV	cv
Female Non-English Learner without Disabilities	CV	CV	CV	CV	cv
Male	cv	cv	CV	CV	cv
Male Students with Disabilities	CV	CV	CV	CV	cv
Male Students without Disabilities	CV	CV	CV	CV	cv
Male English Learner	CV	CV	CV	CV	cv
Male Non-English Learner	CV	CV	CV	CV	cv
Male English Learner without Disabilities	CV	CV	CV	CV	cv
Male Non-English Learner with Disabilities	CV	CV	CV	CV	cv
Male Non-English Learner without Disabilities	CV	CV	CV	CV	cv
African-American	CV	CV	CV	CV	cv
African-American Students without Disabilities	CV	CV	CV	CV	cv
African-American Non-English Learner	CV	CV	CV	CV	CV
African-American Non-English Learner without Disabilities	cv	CV	CV	CV	CV
African-American Female	cv	CV	CV	CV	CV
African-American Female without Disabilities	CV	CV	cv	CV	CV
African-American Female Non-English Learner	CV	CV	CV	CV	CV
African-American Female Non-English Learner without	CV	CV	CV	CV	CV
Disabilities					
Hispanic	cv	cv	CV	CV	cv
Hispanic Students with Disabilities	CV	cv	cv	cv	cv
Hispanic Students without Disabilities	CV	cv	CV	cv	cv
Hispanic English Learner	CV	cv	cv	cv	cv
Hispanic Non-English Learner	CV	cv	cv	cv	cv
Hispanic English Learner without Disabilities	CV	cv	CV	cv	cv
Hispanic Non-English Learner with Disabilities	cv	cv	cv	cv	cv



			2019-20)20	
Hispanic Non-English Learner without Disabilities	cv	cv	cv	CV	cv
Hispanic Female	cv	CV	CV	CV	CV
Hispanic Female with Disabilities	cv	CV	CV	CV	cv
Hispanic Female without Disabilities	cv	CV	CV	CV	cv
Hispanic Female Non-English Learner	cv	CV	CV	CV	cv
Hispanic Female Non-English Learner with Disabilities	cv	CV	CV	CV	CV
Hispanic Female Non-English Learner without Disabilities	cv	CV	CV	CV	cv
Hispanic Male	cv	CV	CV	CV	cv
Hispanic Male with Disabilities	cv	CV	cv	CV	CV
Hispanic Male without Disabilities	cv	CV	CV	CV	CV
Hispanic Male English Learner	cv	CV	cv	cv	CV
Hispanic Male Non-English Learner	cv	CV	cv	cv	CV
Hispanic Male English Learner without Disabilities	cv	CV	cv	cv	CV
Hispanic Male Non-English Learner with Disabilities	cv	CV	cv	cv	CV
Hispanic Male Non-English Learner without Disabilities	cv	CV	cv	CV	cv
Caucasian	cv	cv	cv	cv	cv
Caucasian Students with Disabilities	cv	cv	cv	cv	cv
Caucasian Students without Disabilities	CV	cv	cv	cv	cv
Caucasian Non-English Learner	CV	CV	cv	CV	cv
Caucasian Non-English Learner with Disabilities	CV	CV	cv	CV	cv
Caucasian Non-English Learner without Disabilities	cv	cv	cv	cv	cv
Caucasian Female	CV	CV	cv	CV	cv
Caucasian Female with Disabilities	cv	CV	CV	CV	CV
Caucasian Female without Disabilities	cv	CV	CV	CV	CV
Caucasian Female Non-English Learner	cv	cv	cv	cv	cv
Caucasian Female Non-English Learner with Disabilities	cv	CV	CV	CV	CV
Caucasian Female Non-English Learner without Disabilities	cv	CV	cv	CV	CV
Caucasian Male	cv	CV	CV	CV	CV
Caucasian Male with Disabilities	cv	cv	cv	cv	cv
Caucasian Male without Disabilities	cv	CV	CV	CV	CV
Caucasian Male Non-English Learner	cv	CV	cv	CV	CV
Caucasian Male Non-English Learner with Disabilities	cv	CV	CV	CV	CV
Caucasian Male Non-English Learner without Disabilities	cv	cv	CV	cv	cv



	,				
			2019-2020		
	% Tested	% In Need of Support	% Close	% Ready	% Exceeds
Grade 7 Science					
All	cv	CV	cv	CV	CV
Students with Disabilities	cv	CV	cv	CV	CV
Students without Disabilities	cv	CV	CV	CV	CV
English Learner	cv	CV	cv	cv	CV
Non-English Learner	cv	CV	cv	CV	CV
English Learner Students without Disabilities	cv	CV	cv	CV	CV
Non-English Learner Students with Disabilities	cv	CV	cv	CV	CV
Non-English Learner Students without Disabilities	cv	CV	cv	CV	CV
Female	cv	CV	cv	CV	CV
Female Students with Disabilities	CV	CV	cv	CV	CV
Female Students without Disabilities	cv	CV	cv	CV	CV
Female Non-English Learner	cv	CV	CV	CV	CV
Female Non-English Learner with Disabilities	cv	CV	CV	CV	CV
Female Non-English Learner without Disabilities	cv	CV	cv	CV	CV
Male	cv	CV	cv	CV	CV
Male Students with Disabilities	cv	CV	CV	CV	CV
Male Students without Disabilities	cv	CV	CV	CV	CV
Male English Learner	cv	CV	CV	CV	CV
Male Non-English Learner	cv	CV	cv	CV	CV
Male English Learner without Disabilities	cv	CV	CV	CV	CV
Male Non-English Learner with Disabilities	cv	CV	cv	CV	CV
Male Non-English Learner without Disabilities	cv	CV	cv	CV	CV
African-American	cv	CV	CV	CV	CV
African-American Students without Disabilities	cv	CV	cv	CV	CV
African-American Non-English Learner	cv	CV	CV	CV	CV
African-American Non-English Learner without Disabilities	cv	CV	cv	CV	CV
African-American Female	cv	CV	CV	CV	CV
African-American Female without Disabilities	cv	CV	cv	CV	CV
African-American Female Non-English Learner	cv	CV	cv	CV	CV
African-American Female Non-English Learner without Disabilities	cv	CV	CV	cv	CV
Hispanic	cv	CV	cv	CV	CV
Hispanic Students with Disabilities	CV	CV	cv	CV	CV
Hispanic Students without Disabilities	CV	CV	CV	CV	CV
Hispanic English Learner	CV	CV	CV	CV	CV
Hispanic Non-English Learner	CV	CV	cv	CV	CV
Hispanic English Learner without Disabilities	CV	CV	cv	CV	CV
Hispanic Non-English Learner with Disabilities	cv	cv	cv	CV	cv

		2019-2020					
Hispanic Non-English Learner without Disabilities	cv	CV	cv	CV	CV		
Hispanic Female	CV	CV	CV	CV	cv		
Hispanic Female with Disabilities	CV	cv	cv	CV	cv		
Hispanic Female without Disabilities	cv	cv	cv	cv	cv		
Hispanic Female Non-English Learner	cv	cv	cv	cv	cv		
Hispanic Female Non-English Learner with Disabilities	cv	cv	cv	cv	cv		
Hispanic Female Non-English Learner without Disabilities	cv	cv	cv	cv	cv		
Hispanic Male	CV	CV	cv	CV	CV		
Hispanic Male with Disabilities	CV	CV	cv	CV	CV		
Hispanic Male without Disabilities	cv	cv	cv	cv	cv		
Hispanic Male English Learner	cv	cv	cv	cv	cv		
Hispanic Male Non-English Learner	cv	cv	cv	cv	cv		
Hispanic Male English Learner without Disabilities	CV	CV	cv	CV	CV		
Hispanic Male Non-English Learner with Disabilities	cv	cv	cv	cv	cv		
Hispanic Male Non-English Learner without Disabilities	cv	cv	cv	cv	cv		
Caucasian	CV	CV	cv	CV	cv		
Caucasian Students with Disabilities	CV	CV	CV	CV	cv		
Caucasian Students without Disabilities	CV	CV	cv	CV	CV		
Caucasian Non-English Learner	CV	CV	cv	CV	CV		
Caucasian Non-English Learner with Disabilities	CV	CV	CV	CV	cv		
Caucasian Non-English Learner without Disabilities	CV	CV	CV	CV	CV		
Caucasian Female	CV	CV	cv	CV	CV		
Caucasian Female with Disabilities	CV	CV	cv	CV	CV		
Caucasian Female without Disabilities	CV	CV	CV	CV	cv		
Caucasian Female Non-English Learner	cv	cv	cv	cv	cv		
Caucasian Female Non-English Learner with Disabilities	cv	cv	cv	cv	cv		
Caucasian Female Non-English Learner without Disabilities	CV	CV	cv	CV	cv		
Caucasian Male	CV	CV	cv	CV	cv		
Caucasian Male with Disabilities	cv	cv	cv	cv	cv		
Caucasian Male without Disabilities	cv	cv	cv	CV	cv		
Caucasian Male Non-English Learner	cv	cv	cv	CV	cv		
Caucasian Male Non-English Learner with Disabilities	cv	cv	cv	CV	cv		
Caucasian Male Non-English Learner without Disabilities	CV	cv	cv	cv	cv		



	,				
			2019-2020		
	% Tested	% In Need of Support	% Close	% Ready	% Exceeds
Grade 8 English Language Arts (ELA)					
All	cv	CV	cv	CV	CV
Students with Disabilities	cv	CV	cv	CV	CV
Students without Disabilities	cv	CV	CV	CV	CV
English Learner	cv	CV	cv	cv	CV
Non-English Learner	cv	CV	cv	CV	CV
English Learner Students without Disabilities	cv	CV	cv	CV	CV
Non-English Learner Students with Disabilities	cv	CV	cv	CV	CV
Non-English Learner Students without Disabilities	cv	CV	cv	CV	CV
Female	cv	CV	cv	CV	CV
Female Students with Disabilities	CV	CV	CV	CV	CV
Female Students without Disabilities	cv	CV	cv	CV	CV
Female Non-English Learner	cv	CV	cv	CV	CV
Female Non-English Learner with Disabilities	cv	CV	cv	CV	CV
Female Non-English Learner without Disabilities	cv	CV	cv	CV	CV
Male	cv	CV	cv	CV	CV
Male Students with Disabilities	cv	CV	CV	CV	CV
Male Students without Disabilities	cv	CV	cv	CV	CV
Male English Learner	cv	CV	CV	CV	CV
Male Non-English Learner	cv	CV	cv	CV	CV
Male English Learner without Disabilities	cv	CV	CV	CV	CV
Male Non-English Learner with Disabilities	cv	CV	cv	CV	CV
Male Non-English Learner without Disabilities	cv	CV	cv	CV	CV
African-American	cv	CV	CV	CV	CV
African-American Students without Disabilities	cv	CV	CV	CV	CV
African-American Non-English Learner	cv	CV	CV	CV	CV
African-American Non-English Learner without Disabilities	cv	CV	CV	CV	CV
African-American Female	cv	CV	cv	CV	CV
African-American Female without Disabilities	cv	CV	CV	CV	CV
African-American Female Non-English Learner	cv	CV	CV	CV	CV
African-American Female Non-English Learner without Disabilities	cv	CV	CV	cv	CV
Hispanic	CV	CV	CV	CV	CV
Hispanic Students with Disabilities	CV	CV	cv	CV	CV
Hispanic Students without Disabilities	CV	CV	CV	CV	CV
Hispanic English Learner	CV	CV	CV	CV	CV
Hispanic Non-English Learner	CV	CV	cv	CV	CV
Hispanic English Learner without Disabilities	CV	CV	cv	CV	CV
Hispanic Non-English Learner with Disabilities	cv	cv	cv	CV	cv



		2019-2020					
Hispanic Non-English Learner without Disabilities	cv	cv	CV	CV	CV		
Hispanic Female	cv	cv	CV	CV	CV		
Hispanic Female with Disabilities	cv	cv	CV	CV	cv		
Hispanic Female without Disabilities	cv	cv	CV	CV	cv		
Hispanic Female Non-English Learner	cv	cv	cv	cv	cv		
Hispanic Female Non-English Learner with Disabilities	cv	cv	CV	CV	cv		
Hispanic Female Non-English Learner without Disabilities	cv	cv	cv	cv	cv		
Hispanic Male	cv	cv	cv	cv	cv		
Hispanic Male with Disabilities	CV	cv	cv	cv	cv		
Hispanic Male without Disabilities	cv	cv	cv	cv	cv		
Hispanic Male English Learner	CV	cv	cv	CV	cv		
Hispanic Male Non-English Learner	CV	cv	cv	CV	cv		
Hispanic Male English Learner without Disabilities	CV	cv	cv	cv	cv		
Hispanic Male Non-English Learner with Disabilities	CV	cv	cv	CV	cv		
Hispanic Male Non-English Learner without Disabilities	CV	cv	cv	cv	cv		
Caucasian	CV	cv	cv	cv	cv		
Caucasian Students with Disabilities	CV	CV	CV	CV	CV		
Caucasian Students without Disabilities	CV	cv	cv	cv	cv		
Caucasian Non-English Learner	CV	CV	CV	CV	CV		
Caucasian Non-English Learner with Disabilities	CV	CV	CV	CV	CV		
Caucasian Non-English Learner without Disabilities	cv	cv	cv	cv	cv		
Caucasian Female	cv	cv	cv	cv	cv		
Caucasian Female with Disabilities	cv	cv	cv	cv	cv		
Caucasian Female without Disabilities	CV	cv	cv	cv	cv		
Caucasian Female Non-English Learner	cv	cv	cv	cv	cv		
Caucasian Female Non-English Learner with Disabilities	cv	cv	CV	CV	cv		
Caucasian Female Non-English Learner without Disabilities	CV	cv	cv	CV	cv		
Caucasian Male	CV	cv	cv	CV	cv		
Caucasian Male with Disabilities	cv	cv	CV	CV	cv		
Caucasian Male without Disabilities	cv	cv	CV	cv	cv		
Caucasian Male Non-English Learner	cv	cv	CV	cv	cv		
Caucasian Male Non-English Learner with Disabilities	cv	cv	CV	cv	cv		
Caucasian Male Non-English Learner without Disabilities	cv	CV	CV	CV	cv		



			2019-2020		
	% Tested	% In Need of Support	% Close	% Ready	% Exceeds
Grade 8 Mathematics					
All	CV	cv	CV	CV	CV
Students with Disabilities	CV	cv	cv	CV	cv
Students without Disabilities	CV	cv	cv	CV	cv
English Learner	CV	cv	cv	CV	CV
Non-English Learner	CV	CV	CV	CV	CV
English Learner Students without Disabilities	CV	CV	CV	CV	CV
Non-English Learner Students with Disabilities	CV	cv	CV	CV	CV
Non-English Learner Students without Disabilities	CV	CV	CV	CV	CV
Female	CV	CV	CV	CV	CV
Female Students with Disabilities	CV	cv	cv	CV	CV
Female Students without Disabilities	CV	cv	CV	CV	CV
Female Non-English Learner	CV	cv	cv	CV	cv
Female Non-English Learner with Disabilities	CV	CV	CV	CV	CV
Female Non-English Learner without Disabilities	CV	CV	CV	CV	CV
Male	CV	CV	CV	CV	CV
Male Students with Disabilities	CV	CV	CV	CV	CV
Male Students without Disabilities	CV	CV	CV	CV	CV
Male English Learner	CV	CV	CV	CV	CV
Male Non-English Learner	CV	CV	CV	CV	CV
Male English Learner without Disabilities	CV	CV	CV	CV	CV
Male Non-English Learner with Disabilities	CV	CV	CV	CV	CV
Male Non-English Learner without Disabilities	CV	CV	CV	CV	CV
African-American	CV	CV	CV	CV	CV
African-American Students without Disabilities	CV	cv	cv	CV	CV
African-American Non-English Learner	CV	cv	cv	CV	cv
African-American Non-English Learner without Disabilities	CV	CV	CV	CV	CV
African-American Female	CV	cv	cv	CV	cv
African-American Female without Disabilities	CV	cv	cv	CV	CV
African-American Female Non-English Learner	CV	cv	cv	CV	CV
African-American Female Non-English Learner without Disabilities	cv	CV	CV	CV	CV
Hispanic	CV	cv	cv	CV	CV
Hispanic Students with Disabilities	CV	cv	cv	CV	CV
Hispanic Students without Disabilities	CV	cv	cv	CV	CV
Hispanic English Learner	CV	cv	cv	CV	cv
Hispanic Non-English Learner	CV	cv	cv	CV	cv
Hispanic English Learner without Disabilities	CV	cv	cv	CV	cv
Hispanic Non-English Learner with Disabilities	CV	cv	CV	cv	CV

		2019-2020					
Hispanic Non-English Learner without Disabilities	cv	cv	cv	cv	CV		
Hispanic Female	cv	CV	CV	cv	cv		
Hispanic Female with Disabilities	cv	cv	CV	cv	cv		
Hispanic Female without Disabilities	cv	cv	CV	cv	cv		
Hispanic Female Non-English Learner	cv	cv	cv	cv	cv		
Hispanic Female Non-English Learner with Disabilities	cv	cv	CV	cv	cv		
Hispanic Female Non-English Learner without Disabilities	cv	cv	cv	cv	cv		
Hispanic Male	cv	cv	cv	cv	cv		
Hispanic Male with Disabilities	CV	CV	CV	CV	CV		
Hispanic Male without Disabilities	cv	cv	cv	cv	cv		
Hispanic Male English Learner	CV	cv	cv	cv	cv		
Hispanic Male Non-English Learner	CV	cv	cv	cv	cv		
Hispanic Male English Learner without Disabilities	CV	cv	cv	cv	cv		
Hispanic Male Non-English Learner with Disabilities	cv	cv	CV	cv	cv		
Hispanic Male Non-English Learner without Disabilities	cv	cv	CV	cv	cv		
Caucasian	cv	cv	cv	cv	cv		
Caucasian Students with Disabilities	CV	cv	cv	cv	cv		
Caucasian Students without Disabilities	cv	cv	cv	cv	cv		
Caucasian Non-English Learner	cv	cv	cv	cv	cv		
Caucasian Non-English Learner with Disabilities	CV	CV	CV	CV	CV		
Caucasian Non-English Learner without Disabilities	cv	cv	cv	cv	cv		
Caucasian Female	cv	cv	cv	cv	cv		
Caucasian Female with Disabilities	cv	cv	cv	cv	cv		
Caucasian Female without Disabilities	CV	cv	cv	cv	cv		
Caucasian Female Non-English Learner	cv	cv	cv	cv	cv		
Caucasian Female Non-English Learner with Disabilities	cv	cv	cv	cv	cv		
Caucasian Female Non-English Learner without Disabilities	CV	cv	cv	cv	cv		
Caucasian Male	CV	cv	cv	cv	cv		
Caucasian Male with Disabilities	cv	cv	CV	cv	cv		
Caucasian Male without Disabilities	cv	cv	CV	cv	cv		
Caucasian Male Non-English Learner	cv	cv	CV	cv	cv		
Caucasian Male Non-English Learner with Disabilities	cv	cv	CV	cv	cv		
Caucasian Male Non-English Learner without Disabilities	cv	CV	CV	cv	cv		



	2019-2020					
	% Tested	% In Need of Support	% Close	% Ready	% Exceeds	
Grade 8 Science						
All	cv	CV	CV	CV	CV	
Students with Disabilities	cv	CV	CV	CV	CV	
Students without Disabilities	CV	CV	CV	CV	CV	
English Learner	cv	CV	CV	CV	CV	
Non-English Learner	cv	CV	CV	CV	CV	
English Learner Students without Disabilities	cv	CV	CV	CV	CV	
Non-English Learner Students with Disabilities	cv	CV	CV	CV	CV	
Non-English Learner Students without Disabilities	cv	CV	CV	CV	CV	
Female	cv	CV	CV	CV	CV	
Female Students with Disabilities	CV	CV	CV	CV	cv	
Female Students without Disabilities	CV	CV	CV	CV	cv	
Female Non-English Learner	cv	CV	cv	CV	cv	
Female Non-English Learner with Disabilities	cv	CV	CV	CV	cv	
Female Non-English Learner without Disabilities	cv	CV	CV	CV	CV	
Male	cv	CV	CV	CV	CV	
Male Students with Disabilities	cv	CV	cv	CV	cv	
Male Students without Disabilities	cv	CV	cv	CV	cv	
Male English Learner	cv	CV	cv	CV	cv	
Male Non-English Learner	cv	CV	CV	CV	cv	
Male English Learner without Disabilities	cv	CV	cv	CV	cv	
Male Non-English Learner with Disabilities	cv	CV	cv	CV	CV	
Male Non-English Learner without Disabilities	cv	CV	cv	CV	CV	
African-American	cv	CV	CV	CV	cv	
African-American Students without Disabilities	cv	CV	cv	CV	CV	
African-American Non-English Learner	cv	CV	cv	CV	CV	
African-American Non-English Learner without Disabilities	cv	CV	CV	CV	cv	
African-American Female	cv	CV	CV	CV	cv	
African-American Female without Disabilities	cv	CV	cv	CV	CV	
African-American Female Non-English Learner	cv	CV	CV	CV	cv	
African-American Female Non-English Learner without Disabilities	cv	CV	cv	CV	CV	
Hispanic	cv	CV	CV	CV	cv	
Hispanic Students with Disabilities	cv	CV	CV	CV	cv	
Hispanic Students without Disabilities	cv	cv	CV	CV	cv	
Hispanic English Learner	cv	cv	cv	CV	cv	
Hispanic Non-English Learner	cv	cv	cv	CV	cv	
Hispanic English Learner without Disabilities	cv	cv	cv	CV	cv	
Hispanic Non-English Learner with Disabilities	cv	cv	cv	CV	cv	

		2019-2020					
Hispanic Non-English Learner without Disabilities	cv	CV	cv	cv	CV		
Hispanic Female	CV	CV	CV	cv	cv		
Hispanic Female with Disabilities	CV	CV	CV	cv	cv		
Hispanic Female without Disabilities	CV	cv	CV	cv	cv		
Hispanic Female Non-English Learner	cv	cv	cv	cv	cv		
Hispanic Female Non-English Learner with Disabilities	CV	cv	CV	cv	cv		
Hispanic Female Non-English Learner without Disabilities	cv	cv	cv	cv	cv		
Hispanic Male	cv	cv	cv	cv	cv		
Hispanic Male with Disabilities	CV	CV	CV	CV	CV		
Hispanic Male without Disabilities	cv	cv	cv	cv	cv		
Hispanic Male English Learner	cv	cv	cv	cv	cv		
Hispanic Male Non-English Learner	cv	cv	cv	cv	cv		
Hispanic Male English Learner without Disabilities	cv	cv	cv	cv	cv		
Hispanic Male Non-English Learner with Disabilities	CV	cv	CV	cv	cv		
Hispanic Male Non-English Learner without Disabilities	cv	cv	cv	cv	cv		
Caucasian	cv	cv	cv	cv	cv		
Caucasian Students with Disabilities	cv	cv	cv	cv	cv		
Caucasian Students without Disabilities	cv	cv	cv	cv	cv		
Caucasian Non-English Learner	CV	CV	CV	CV	CV		
Caucasian Non-English Learner with Disabilities	CV	CV	CV	CV	CV		
Caucasian Non-English Learner without Disabilities	cv	cv	cv	cv	cv		
Caucasian Female	cv	cv	cv	cv	cv		
Caucasian Female with Disabilities	cv	cv	cv	cv	cv		
Caucasian Female without Disabilities	cv	cv	cv	cv	cv		
Caucasian Female Non-English Learner	cv	cv	cv	cv	cv		
Caucasian Female Non-English Learner with Disabilities	CV	cv	CV	cv	cv		
Caucasian Female Non-English Learner without Disabilities	cv	cv	cv	cv	cv		
Caucasian Male	cv	cv	cv	cv	cv		
Caucasian Male with Disabilities	cv	cv	CV	cv	cv		
Caucasian Male without Disabilities	cv	cv	CV	cv	cv		
Caucasian Male Non-English Learner	cv	cv	CV	cv	cv		
Caucasian Male Non-English Learner with Disabilities	cv	cv	CV	cv	cv		
Caucasian Male Non-English Learner without Disabilities	CV	CV	CV	cv	cv		



	2019-2020					
	% Tested	% In Need of Support	% Close	% Ready	% Exceeds	
Grade 9 English Language Arts (ELA)						
All	cv	CV	CV	CV	CV	
Students with Disabilities	cv	CV	CV	CV	CV	
Students without Disabilities	cv	CV	CV	CV	CV	
English Learner	cv	cv	CV	CV	CV	
Non-English Learner	cv	cv	cv	CV	cv	
English Learner Students without Disabilities	cv	cv	cv	CV	cv	
Non-English Learner Students with Disabilities	cv	cv	cv	CV	cv	
Non-English Learner Students without Disabilities	cv	cv	CV	CV	CV	
Female	cv	cv	CV	CV	CV	
Female Students with Disabilities	cv	cv	cv	CV	cv	
Female Students without Disabilities	cv	cv	CV	CV	CV	
Female Non-English Learner	cv	cv	CV	CV	CV	
Female Non-English Learner with Disabilities	cv	cv	CV	CV	CV	
Female Non-English Learner without Disabilities	cv	cv	CV	CV	CV	
Male	cv	cv	CV	CV	CV	
Male Students with Disabilities	cv	cv	CV	CV	CV	
Male Students without Disabilities	cv	cv	CV	CV	CV	
Male English Learner	cv	cv	CV	CV	CV	
Male Non-English Learner	cv	cv	CV	CV	CV	
Male English Learner without Disabilities	cv	cv	CV	CV	CV	
Male Non-English Learner with Disabilities	cv	cv	CV	CV	CV	
Male Non-English Learner without Disabilities	cv	cv	CV	CV	CV	
African-American	cv	cv	CV	CV	CV	
African-American Students without Disabilities	cv	CV	cv	CV	CV	
African-American Non-English Learner	cv	CV	cv	CV	CV	
African-American Non-English Learner without Disabilities	cv	cv	CV	CV	CV	
African-American Female	cv	CV	cv	CV	CV	
African-American Female without Disabilities	cv	cv	cv	CV	CV	
African-American Female Non-English Learner	cv	CV	cv	CV	CV	
African-American Female Non-English Learner without Disabilities	cv	CV	CV	CV	cv	
Hispanic	CV	CV	CV	CV	cv	
Hispanic Students with Disabilities	CV	CV	CV	CV	cv	
Hispanic Students without Disabilities	CV	cv	CV	CV	cv	
Hispanic English Learner	CV	cv	CV	CV	cv	
Hispanic Non-English Learner	CV	cv	CV	CV	cv	
Hispanic English Learner without Disabilities	CV	cv	cv	CV	cv	
Hispanic Non-English Learner with Disabilities	cv	cv	cv	cv	cv	

		2019-2020					
Hispanic Non-English Learner without Disabilities	cv	CV	cv	cv	CV		
Hispanic Female	CV	CV	CV	cv	cv		
Hispanic Female with Disabilities	CV	CV	CV	cv	cv		
Hispanic Female without Disabilities	CV	cv	CV	cv	cv		
Hispanic Female Non-English Learner	cv	cv	cv	cv	cv		
Hispanic Female Non-English Learner with Disabilities	CV	cv	CV	cv	cv		
Hispanic Female Non-English Learner without Disabilities	cv	cv	cv	cv	cv		
Hispanic Male	cv	cv	cv	cv	cv		
Hispanic Male with Disabilities	CV	CV	CV	CV	CV		
Hispanic Male without Disabilities	cv	cv	cv	cv	cv		
Hispanic Male English Learner	cv	cv	cv	cv	cv		
Hispanic Male Non-English Learner	cv	cv	cv	cv	cv		
Hispanic Male English Learner without Disabilities	cv	cv	cv	cv	cv		
Hispanic Male Non-English Learner with Disabilities	CV	cv	CV	cv	cv		
Hispanic Male Non-English Learner without Disabilities	cv	cv	cv	cv	cv		
Caucasian	cv	cv	cv	cv	cv		
Caucasian Students with Disabilities	cv	cv	cv	cv	cv		
Caucasian Students without Disabilities	cv	cv	cv	cv	cv		
Caucasian Non-English Learner	CV	CV	CV	CV	CV		
Caucasian Non-English Learner with Disabilities	CV	CV	CV	CV	CV		
Caucasian Non-English Learner without Disabilities	cv	cv	cv	cv	cv		
Caucasian Female	cv	cv	cv	cv	cv		
Caucasian Female with Disabilities	cv	cv	cv	cv	cv		
Caucasian Female without Disabilities	cv	cv	cv	cv	cv		
Caucasian Female Non-English Learner	cv	cv	cv	cv	cv		
Caucasian Female Non-English Learner with Disabilities	CV	cv	CV	cv	cv		
Caucasian Female Non-English Learner without Disabilities	cv	cv	cv	cv	cv		
Caucasian Male	cv	cv	cv	cv	cv		
Caucasian Male with Disabilities	cv	cv	CV	cv	cv		
Caucasian Male without Disabilities	cv	cv	CV	cv	cv		
Caucasian Male Non-English Learner	cv	cv	CV	cv	cv		
Caucasian Male Non-English Learner with Disabilities	cv	cv	CV	cv	cv		
Caucasian Male Non-English Learner without Disabilities	CV	CV	CV	cv	cv		



			2019-2020		
	% Tested	% In Need of Support	% Close	% Ready	% Exceeds
Grade 9 Mathematics					
All	cv	CV	cv	CV	CV
Students with Disabilities	cv	CV	cv	CV	CV
Students without Disabilities	cv	CV	CV	CV	CV
English Learner	cv	CV	cv	CV	CV
Non-English Learner	cv	CV	cv	CV	CV
English Learner Students without Disabilities	cv	CV	cv	CV	CV
Non-English Learner Students with Disabilities	cv	CV	cv	CV	CV
Non-English Learner Students without Disabilities	cv	CV	cv	CV	CV
Female	cv	CV	cv	CV	cv
Female Students with Disabilities	cv	CV	cv	CV	cv
Female Students without Disabilities	cv	CV	cv	CV	CV
Female Non-English Learner	cv	CV	CV	CV	CV
Female Non-English Learner with Disabilities	cv	CV	CV	CV	CV
Female Non-English Learner without Disabilities	cv	CV	CV	CV	CV
Male	cv	CV	CV	CV	CV
Male Students with Disabilities	cv	CV	cv	CV	CV
Male Students without Disabilities	cv	CV	cv	CV	CV
Male English Learner	cv	CV	cv	CV	CV
Male Non-English Learner	cv	CV	CV	CV	CV
Male English Learner without Disabilities	cv	CV	cv	CV	CV
Male Non-English Learner with Disabilities	cv	CV	cv	CV	CV
Male Non-English Learner without Disabilities	cv	CV	cv	CV	CV
African-American	cv	CV	cv	CV	CV
African-American Students without Disabilities	cv	CV	cv	CV	CV
African-American Non-English Learner	cv	CV	cv	CV	CV
African-American Non-English Learner without Disabilities	cv	CV	cv	CV	CV
African-American Female	cv	CV	cv	CV	CV
African-American Female without Disabilities	cv	CV	cv	CV	CV
African-American Female Non-English Learner	cv	CV	cv	CV	CV
African-American Female Non-English Learner without Disabilities	CV	cv	CV	cv	cv
Hispanic	CV	cv	CV	CV	CV
Hispanic Students with Disabilities	CV	cv	CV	CV	CV
Hispanic Students without Disabilities	CV	CV	cv	CV	CV
Hispanic English Learner	CV	CV	cv	CV	CV
Hispanic Non-English Learner	CV	CV	cv	CV	CV
Hispanic English Learner without Disabilities	CV	CV	cv	CV	CV
Hispanic Non-English Learner with Disabilities	cv	cv	cv	cv	cv



		2019-2020					
Hispanic Non-English Learner without Disabilities	cv	CV	CV	CV	cv		
Hispanic Female	cv	cv	CV	CV	cv		
Hispanic Female with Disabilities	cv	cv	CV	CV	CV		
Hispanic Female without Disabilities	cv	cv	CV	CV	CV		
Hispanic Female Non-English Learner	cv	cv	cv	cv	cv		
Hispanic Female Non-English Learner with Disabilities	cv	cv	CV	CV	cv		
Hispanic Female Non-English Learner without Disabilities	cv	cv	CV	CV	cv		
Hispanic Male	cv	cv	cv	cv	cv		
Hispanic Male with Disabilities	CV	cv	cv	cv	cv		
Hispanic Male without Disabilities	cv	cv	cv	cv	cv		
Hispanic Male English Learner	cv	cv	cv	cv	cv		
Hispanic Male Non-English Learner	cv	cv	cv	cv	cv		
Hispanic Male English Learner without Disabilities	cv	cv	cv	cv	cv		
Hispanic Male Non-English Learner with Disabilities	cv	cv	cv	cv	cv		
Hispanic Male Non-English Learner without Disabilities	CV	cv	cv	cv	cv		
Caucasian	CV	cv	cv	cv	cv		
Caucasian Students with Disabilities	CV	CV	CV	CV	CV		
Caucasian Students without Disabilities	CV	cv	cv	cv	cv		
Caucasian Non-English Learner	CV	CV	CV	CV	CV		
Caucasian Non-English Learner with Disabilities	CV	CV	CV	CV	CV		
Caucasian Non-English Learner without Disabilities	cv	cv	cv	cv	cv		
Caucasian Female	cv	cv	cv	cv	cv		
Caucasian Female with Disabilities	cv	cv	cv	cv	cv		
Caucasian Female without Disabilities	CV	cv	cv	cv	cv		
Caucasian Female Non-English Learner	cv	cv	cv	cv	cv		
Caucasian Female Non-English Learner with Disabilities	cv	cv	CV	CV	cv		
Caucasian Female Non-English Learner without Disabilities	cv	cv	cv	cv	cv		
Caucasian Male	CV	cv	cv	cv	cv		
Caucasian Male with Disabilities	cv	cv	CV	cv	cv		
Caucasian Male without Disabilities	cv	cv	CV	cv	cv		
Caucasian Male Non-English Learner	cv	cv	CV	cv	cv		
Caucasian Male Non-English Learner with Disabilities	cv	cv	CV	cv	cv		
Caucasian Male Non-English Learner without Disabilities	cv	CV	CV	CV	cv		



	2019-2020					
	% Tested	% In Need of Support	% Close	% Ready	% Exceeds	
Grade 9 Science						
All	cv	cv	CV	CV	CV	
Students with Disabilities	cv	cv	CV	CV	CV	
Students without Disabilities	CV	CV	CV	CV	CV	
English Learner	cv	CV	CV	CV	CV	
Non-English Learner	cv	CV	CV	CV	CV	
English Learner Students without Disabilities	cv	CV	CV	CV	CV	
Non-English Learner Students with Disabilities	cv	CV	CV	CV	CV	
Non-English Learner Students without Disabilities	cv	CV	cv	CV	cv	
Female	cv	CV	cv	CV	CV	
Female Students with Disabilities	cv	cv	CV	CV	cv	
Female Students without Disabilities	CV	cv	cv	CV	CV	
Female Non-English Learner	cv	cv	CV	cv	CV	
Female Non-English Learner with Disabilities	cv	CV	cv	CV	CV	
Female Non-English Learner without Disabilities	cv	CV	cv	CV	CV	
Male	cv	CV	CV	CV	CV	
Male Students with Disabilities	cv	cv	CV	CV	CV	
Male Students without Disabilities	cv	cv	CV	CV	CV	
Male English Learner	cv	cv	CV	CV	CV	
Male Non-English Learner	cv	cv	CV	CV	CV	
Male English Learner without Disabilities	cv	cv	CV	CV	CV	
Male Non-English Learner with Disabilities	cv	cv	CV	CV	CV	
Male Non-English Learner without Disabilities	cv	cv	CV	CV	CV	
African-American	cv	cv	CV	CV	CV	
African-American Students without Disabilities	cv	cv	CV	CV	CV	
African-American Non-English Learner	cv	cv	CV	CV	CV	
African-American Non-English Learner without Disabilities	cv	cv	CV	CV	CV	
African-American Female	cv	cv	CV	cv	CV	
African-American Female without Disabilities	cv	cv	CV	CV	CV	
African-American Female Non-English Learner	cv	cv	CV	CV	CV	
African-American Female Non-English Learner without Disabilities	cv	CV	CV	CV	cv	
Hispanic	CV	cv	CV	CV	cv	
Hispanic Students with Disabilities	CV	cv	CV	CV	cv	
Hispanic Students without Disabilities	cv	cv	CV	CV	cv	
Hispanic English Learner	cv	cv	CV	CV	cv	
Hispanic Non-English Learner	CV	cv	CV	CV	cv	
Hispanic English Learner without Disabilities	CV	cv	CV	CV	cv	
Hispanic Non-English Learner with Disabilities	cv	cv	cv	cv	cv	



			2019-2020		
Hispanic Non-English Learner without Disabilities	CV	CV	cv	CV	CV
Hispanic Female	cv	CV	CV	CV	CV
Hispanic Female with Disabilities	CV	CV	CV	CV	CV
Hispanic Female without Disabilities	cv	CV	CV	CV	CV
Hispanic Female Non-English Learner	CV	CV	CV	CV	CV
Hispanic Female Non-English Learner with Disabilities	cv	CV	CV	CV	CV
Hispanic Female Non-English Learner without Disabilities	CV	CV	CV	CV	CV
Hispanic Male	cv	CV	CV	CV	cv
Hispanic Male with Disabilities	CV	cv	cv	CV	cv
dispanic Male without Disabilities	CV	cv	cv	CV	cv
Hispanic Male English Learner	CV	cv	cv	CV	CV
Hispanic Male Non-English Learner	CV	cv	cv	cv	cv
dispanic Male English Learner without Disabilities	CV	cv	cv	CV	cv
dispanic Male Non-English Learner with Disabilities	CV	cv	cv	CV	cv
Hispanic Male Non-English Learner without Disabilities	CV	cv	cv	CV	cv
Caucasian	CV	cv	cv	cv	cv
Caucasian Students with Disabilities	CV	CV	CV	CV	CV
Caucasian Students without Disabilities	CV	cv	cv	cv	cv
Caucasian Non-English Learner	CV	CV	CV	CV	CV
Caucasian Non-English Learner with Disabilities	CV	CV	CV	CV	CV
Caucasian Non-English Learner without Disabilities	CV	cv	cv	CV	cv
Caucasian Female	CV	cv	cv	CV	cv
Caucasian Female with Disabilities	CV	cv	cv	CV	cv
Caucasian Female without Disabilities	CV	cv	cv	cv	cv
Caucasian Female Non-English Learner	cv	CV	CV	CV	cv
Caucasian Female Non-English Learner with Disabilities	cv	CV	CV	CV	CV
Caucasian Female Non-English Learner without Disabilities	CV	cv	cv	CV	cv
Caucasian Male	CV	cv	cv	CV	cv
Caucasian Male with Disabilities	cv	CV	CV	CV	cv
Caucasian Male without Disabilities	cv	CV	CV	CV	cv
Caucasian Male Non-English Learner	cv	CV	CV	CV	cv
	cv	cv	cv	cv	cv
Caucasian Male Non-English Learner with Disabilities	CV	CV	CV	CV	0.



	2019-2020				
	% Tested	% In Need of Support	% Close	% Ready	% Exceeds
Grade 10 English Language Arts (ELA)					
All	CV	CV	CV	cv	CV
Students with Disabilities	CV	CV	CV	cv	CV
Students without Disabilities	CV	CV	CV	cv	cv
English Learner	CV	CV	CV	cv	cv
Non-English Learner	CV	CV	CV	cv	cv
English Learner Students without Disabilities	CV	CV	CV	cv	cv
Non-English Learner Students with Disabilities	CV	CV	CV	cv	cv
Non-English Learner Students without Disabilities	CV	CV	CV	CV	CV
Female	CV	CV	CV	CV	CV
Female Students with Disabilities	CV	CV	cv	CV	CV
Female Students without Disabilities	CV	cv	cv	cv	cv
Female Non-English Learner	CV	CV	CV	cv	cv
Female Non-English Learner with Disabilities	CV	CV	CV	cv	cv
Female Non-English Learner without Disabilities	CV	CV	CV	cv	cv
Male	CV	CV	CV	cv	cv
Male Students with Disabilities	CV	CV	CV	cv	cv
Male Students without Disabilities	CV	CV	CV	cv	cv
Male English Learner	CV	CV	CV	cv	cv
Male Non-English Learner	CV	CV	CV	cv	cv
Male English Learner without Disabilities	CV	CV	CV	cv	cv
Male Non-English Learner with Disabilities	CV	CV	CV	CV	cv
Male Non-English Learner without Disabilities	CV	CV	CV	CV	cv
African-American	CV	CV	CV	CV	cv
African-American Students without Disabilities	CV	CV	CV	CV	CV
African-American Non-English Learner	CV	CV	CV	CV	CV
African-American Non-English Learner without Disabilities	CV	CV	CV	CV	cv
African-American Female	CV	CV	CV	CV	CV
African-American Female without Disabilities	CV	CV	CV	CV	CV
African-American Female Non-English Learner	CV	CV	CV	CV	CV
African-American Female Non-English Learner without Disabilities	cv	cv	cv	cv	cv
Hispanic	CV	cv	cv	cv	cv
Hispanic Students with Disabilities	CV	cv	cv	cv	CV
Hispanic Students without Disabilities	cv	cv	cv	cv	CV
Hispanic English Learner	CV	CV	CV	cv	cv
Hispanic Non-English Learner	CV	CV	CV	cv	cv
Hispanic English Learner without Disabilities	cv	cv	cv	cv	CV
Hispanic Non-English Learner with Disabilities	cv	cv	cv	cv	cv

			2019-20)20	
Hispanic Non-English Learner without Disabilities	cv	CV	cv	CV	CV
Hispanic Female	CV	cv	cv	CV	cv
Hispanic Female with Disabilities	CV	cv	cv	CV	cv
Hispanic Female without Disabilities	CV	cv	CV	CV	cv
Hispanic Female Non-English Learner	cv	cv	cv	cv	cv
Hispanic Female Non-English Learner with Disabilities	CV	cv	cv	CV	cv
Hispanic Female Non-English Learner without Disabilities	cv	cv	cv	cv	cv
Hispanic Male	cv	cv	cv	cv	cv
Hispanic Male with Disabilities	cv	cv	cv	cv	cv
Hispanic Male without Disabilities	cv	cv	cv	cv	cv
Hispanic Male English Learner	cv	cv	cv	cv	cv
Hispanic Male Non-English Learner	cv	cv	cv	cv	cv
Hispanic Male English Learner without Disabilities	cv	cv	cv	cv	cv
Hispanic Male Non-English Learner with Disabilities	CV	cv	cv	CV	cv
Hispanic Male Non-English Learner without Disabilities	cv	cv	cv	cv	cv
Caucasian	cv	cv	cv	cv	cv
Caucasian Students with Disabilities	cv	cv	cv	cv	cv
Caucasian Students without Disabilities	cv	cv	cv	cv	cv
Caucasian Non-English Learner	cv	cv	cv	cv	cv
Caucasian Non-English Learner with Disabilities	cv	cv	cv	cv	cv
Caucasian Non-English Learner without Disabilities	cv	cv	cv	cv	cv
Caucasian Female	cv	cv	cv	cv	cv
Caucasian Female with Disabilities	cv	cv	cv	cv	cv
Caucasian Female without Disabilities	cv	cv	cv	cv	cv
Caucasian Female Non-English Learner	cv	cv	cv	cv	cv
Caucasian Female Non-English Learner with Disabilities	CV	cv	cv	CV	cv
Caucasian Female Non-English Learner without Disabilities	cv	cv	cv	cv	cv
Caucasian Male	cv	cv	cv	cv	cv
Caucasian Male with Disabilities	CV	cv	cv	cv	cv
Caucasian Male without Disabilities	CV	cv	cv	cv	cv
Caucasian Male Non-English Learner	CV	cv	cv	cv	cv
Caucasian Male Non-English Learner with Disabilities	CV	cv	cv	cv	cv
Caucasian Male Non-English Learner without Disabilities	CV	CV	CV	CV	cv



			2019-2020		
	% Tested	% In Need of Support	% Close	% Ready	% Exceeds
Grade 10 Mathematics					
All	cv	CV	cv	CV	CV
Students with Disabilities	cv	CV	cv	CV	CV
Students without Disabilities	CV	cv	CV	CV	CV
English Learner	cv	CV	cv	CV	CV
Non-English Learner	cv	CV	cv	CV	CV
English Learner Students without Disabilities	cv	CV	cv	CV	CV
Non-English Learner Students with Disabilities	cv	CV	cv	CV	CV
Non-English Learner Students without Disabilities	cv	CV	cv	CV	CV
Female	cv	CV	cv	CV	cv
Female Students with Disabilities	cv	CV	cv	CV	cv
Female Students without Disabilities	cv	CV	cv	CV	cv
Female Non-English Learner	cv	CV	CV	CV	CV
Female Non-English Learner with Disabilities	cv	CV	CV	CV	CV
Female Non-English Learner without Disabilities	cv	CV	CV	CV	CV
Male	CV	CV	CV	CV	cv
Male Students with Disabilities	cv	CV	cv	CV	CV
Male Students without Disabilities	cv	CV	cv	CV	CV
Male English Learner	cv	CV	cv	CV	CV
Male Non-English Learner	cv	CV	CV	CV	CV
Male English Learner without Disabilities	cv	CV	cv	CV	CV
Male Non-English Learner with Disabilities	cv	CV	cv	CV	CV
Male Non-English Learner without Disabilities	cv	CV	cv	CV	CV
African-American	cv	CV	cv	CV	CV
African-American Students without Disabilities	cv	CV	cv	CV	CV
African-American Non-English Learner	cv	CV	cv	CV	CV
African-American Non-English Learner without Disabilities	cv	CV	cv	CV	CV
African-American Female	cv	CV	cv	CV	CV
African-American Female without Disabilities	cv	CV	cv	CV	CV
African-American Female Non-English Learner	cv	CV	cv	CV	CV
African-American Female Non-English Learner without Disabilities	cv	CV	CV	CV	CV
Hispanic	CV	cv	CV	CV	cv
Hispanic Students with Disabilities	CV	cv	CV	CV	CV
Hispanic Students without Disabilities	CV	CV	cv	CV	CV
Hispanic English Learner	CV	CV	cv	CV	CV
Hispanic Non-English Learner	CV	CV	cv	CV	CV
Hispanic English Learner without Disabilities	CV	CV	cv	CV	CV
Hispanic Non-English Learner with Disabilities	cv	cv	cv	cv	cv

			2019-20)20	
Hispanic Non-English Learner without Disabilities	cv	cv	CV	CV	cv
Hispanic Female	CV	cv	CV	cv	CV
Hispanic Female with Disabilities	cv	cv	cv	cv	cv
Hispanic Female without Disabilities	cv	cv	cv	cv	cv
Hispanic Female Non-English Learner	cv	cv	cv	cv	cv
Hispanic Female Non-English Learner with Disabilities	cv	cv	cv	cv	cv
Hispanic Female Non-English Learner without Disabilities	cv	cv	cv	cv	cv
Hispanic Male	cv	cv	cv	cv	cv
Hispanic Male with Disabilities	cv	cv	cv	cv	cv
Hispanic Male without Disabilities	cv	cv	cv	cv	cv
Hispanic Male English Learner	cv	cv	cv	cv	cv
Hispanic Male Non-English Learner	cv	cv	cv	cv	cv
Hispanic Male English Learner without Disabilities	cv	cv	cv	cv	cv
Hispanic Male Non-English Learner with Disabilities	cv	cv	CV	cv	cv
Hispanic Male Non-English Learner without Disabilities	cv	cv	CV	cv	cv
Caucasian	cv	cv	cv	cv	cv
Caucasian Students with Disabilities	cv	cv	cv	cv	cv
Caucasian Students without Disabilities	cv	cv	CV	cv	cv
Caucasian Non-English Learner	cv	cv	cv	cv	cv
Caucasian Non-English Learner with Disabilities	cv	cv	cv	cv	cv
Caucasian Non-English Learner without Disabilities	cv	cv	cv	cv	cv
Caucasian Female	cv	cv	cv	cv	cv
Caucasian Female with Disabilities	cv	cv	cv	cv	cv
Caucasian Female without Disabilities	cv	cv	cv	cv	cv
Caucasian Female Non-English Learner	cv	cv	cv	cv	cv
Caucasian Female Non-English Learner with Disabilities	cv	cv	CV	cv	cv
Caucasian Female Non-English Learner without Disabilities	cv	cv	cv	cv	cv
Caucasian Male	cv	cv	cv	cv	cv
Caucasian Male with Disabilities	cv	cv	cv	cv	cv
Caucasian Male without Disabilities	cv	cv	cv	cv	cv
Caucasian Male Non-English Learner	cv	cv	cv	cv	cv
Caucasian Male Non-English Learner with Disabilities	cv	cv	cv	cv	cv
Caucasian Male Non-English Learner without Disabilities	cv	CV	CV	CV	cv



			2019-2020			
	% Tested	% In Need of Support	% Close	% Ready	% Exceeds	
Grade 10 Science						
All	cv	CV	CV	CV	CV	
Students with Disabilities	cv	CV	CV	CV	CV	
Students without Disabilities	cv	CV	CV	CV	CV	
English Learner	cv	CV	cv	CV	CV	
Non-English Learner	cv	CV	cv	CV	CV	
English Learner Students without Disabilities	cv	CV	cv	CV	cv	
Non-English Learner Students with Disabilities	cv	CV	CV	CV	CV	
Non-English Learner Students without Disabilities	cv	CV	CV	CV	CV	
Female	cv	CV	CV	CV	CV	
Female Students with Disabilities	CV	CV	CV	CV	cv	
Female Students without Disabilities	CV	CV	CV	CV	cv	
Female Non-English Learner	cv	CV	cv	CV	CV	
Female Non-English Learner with Disabilities	cv	CV	cv	CV	CV	
Female Non-English Learner without Disabilities	cv	CV	CV	CV	CV	
Male	cv	CV	CV	CV	CV	
Male Students with Disabilities	cv	CV	cv	CV	CV	
Male Students without Disabilities	cv	CV	CV	CV	CV	
Male English Learner	cv	CV	cv	CV	CV	
Male Non-English Learner	cv	CV	CV	CV	CV	
Male English Learner without Disabilities	cv	CV	cv	CV	CV	
Male Non-English Learner with Disabilities	cv	CV	cv	CV	CV	
Male Non-English Learner without Disabilities	cv	CV	cv	CV	CV	
African-American	cv	CV	cv	CV	CV	
African-American Students without Disabilities	cv	CV	cv	CV	CV	
African-American Non-English Learner	cv	CV	cv	CV	CV	
African-American Non-English Learner without Disabilities	cv	CV	cv	CV	CV	
African-American Female	cv	CV	cv	CV	CV	
African-American Female without Disabilities	cv	CV	cv	CV	CV	
African-American Female Non-English Learner	cv	CV	cv	CV	CV	
African-American Female Non-English Learner without Disabilities	cv	CV	cv	cv	cv	
Hispanic	CV	CV	CV	CV	cv	
Hispanic Students with Disabilities	CV	CV	CV	CV	cv	
Hispanic Students without Disabilities	CV	CV	CV	CV	cv	
Hispanic English Learner	CV	CV	CV	CV	cv	
Hispanic Non-English Learner	CV	CV	CV	CV	cv	
Hispanic English Learner without Disabilities	CV	CV	CV	CV	cv	
Hispanic Non-English Learner with Disabilities	cv	cv	cv	cv	cv	

			2019-20)20	
Hispanic Non-English Learner without Disabilities	cv	CV	CV	CV	CV
Hispanic Female	cv	cv	CV	CV	cv
Hispanic Female with Disabilities	cv	cv	CV	CV	CV
Hispanic Female without Disabilities	cv	cv	CV	CV	cv
Hispanic Female Non-English Learner	cv	cv	cv	cv	cv
Hispanic Female Non-English Learner with Disabilities	cv	cv	CV	CV	cv
Hispanic Female Non-English Learner without Disabilities	cv	cv	CV	CV	cv
Hispanic Male	cv	cv	cv	cv	cv
Hispanic Male with Disabilities	CV	cv	cv	cv	cv
Hispanic Male without Disabilities	cv	cv	cv	cv	cv
Hispanic Male English Learner	cv	cv	cv	cv	cv
Hispanic Male Non-English Learner	cv	cv	cv	cv	cv
Hispanic Male English Learner without Disabilities	cv	cv	cv	cv	cv
Hispanic Male Non-English Learner with Disabilities	cv	cv	CV	CV	cv
Hispanic Male Non-English Learner without Disabilities	cv	cv	cv	cv	cv
Caucasian	CV	cv	cv	cv	cv
Caucasian Students with Disabilities	CV	cv	cv	cv	cv
Caucasian Students without Disabilities	cv	cv	cv	cv	cv
Caucasian Non-English Learner	cv	cv	cv	cv	cv
Caucasian Non-English Learner with Disabilities	CV	CV	CV	CV	CV
Caucasian Non-English Learner without Disabilities	cv	cv	cv	cv	cv
Caucasian Female	cv	cv	cv	cv	cv
Caucasian Female with Disabilities	cv	cv	cv	cv	cv
Caucasian Female without Disabilities	CV	cv	cv	cv	cv
Caucasian Female Non-English Learner	cv	cv	cv	cv	cv
Caucasian Female Non-English Learner with Disabilities	cv	cv	CV	CV	cv
Caucasian Female Non-English Learner without Disabilities	CV	cv	cv	cv	cv
Caucasian Male	CV	cv	cv	cv	cv
Caucasian Male with Disabilities	cv	cv	CV	cv	cv
Caucasian Male without Disabilities	cv	cv	CV	cv	cv
Caucasian Male Non-English Learner	cv	cv	CV	cv	cv
Caucasian Male Non-English Learner with Disabilities	cv	cv	CV	cv	cv
Caucasian Male Non-English Learner without Disabilities	cv	CV	CV	CV	cv



			2019-2020		
	% Tested	% In Need of Support	% Close	% Ready	% Exceeds
All Grades English Language Arts (ELA)					
All	CV	CV	CV	CV	CV
Students with Disabilities	cv	CV	cv	CV	CV
Students without Disabilities	CV	CV	CV	CV	CV
English Learner	CV	CV	CV	CV	CV
Non-English Learner	cv	CV	CV	CV	CV
English Learner Students without Disabilities	cv	CV	CV	CV	CV
Non-English Learner Students with Disabilities	cv	CV	CV	CV	CV
Non-English Learner Students without Disabilities	cv	CV	cv	CV	CV
Female	CV	CV	cv	CV	CV
Female Students with Disabilities	cv	CV	cv	CV	CV
Female Students without Disabilities	cv	CV	cv	CV	CV
Female Non-English Learner	cv	CV	cv	CV	CV
Female Non-English Learner with Disabilities	cv	CV	cv	CV	CV
Female Non-English Learner without Disabilities	cv	CV	cv	CV	CV
Male	cv	CV	cv	CV	CV
Male Students with Disabilities	cv	CV	cv	CV	CV
Male Students without Disabilities	cv	CV	cv	CV	CV
Male English Learner	CV	CV	cv	CV	cv
Male Non-English Learner	cv	CV	cv	CV	CV
Male English Learner without Disabilities	cv	CV	cv	CV	CV
Male Non-English Learner with Disabilities	cv	CV	cv	CV	CV
Male Non-English Learner without Disabilities	cv	CV	cv	CV	CV
African-American	cv	CV	cv	CV	CV
African-American Students without Disabilities	cv	CV	cv	CV	cv
African-American Non-English Learner	cv	CV	cv	CV	CV
African-American Non-English Learner without Disabilities	cv	CV	cv	CV	CV
African-American Female	cv	CV	cv	CV	CV
African-American Female without Disabilities	cv	CV	cv	CV	cv
African-American Female Non-English Learner	cv	CV	cv	CV	cv
African-American Female Non-English Learner without Disabilities	cv	CV	cv	CV	CV
Hispanic	CV	CV	cv	CV	cv
Hispanic Students with Disabilities	CV	CV	cv	CV	CV
Hispanic Students without Disabilities	CV	CV	CV	CV	cv
Hispanic English Learner	CV	CV	CV	CV	cv
Hispanic Non-English Learner	CV	CV	CV	CV	cv
Hispanic English Learner without Disabilities	CV	CV	cv	CV	CV
Hispanic Non-English Learner with Disabilities	CV	CV	cv	cv	CV



			2019-20)20	
Hispanic Non-English Learner without Disabilities	cv	CV	CV	CV	cv
Hispanic Female	CV	CV	CV	CV	cv
Hispanic Female with Disabilities	CV	cv	CV	CV	CV
Hispanic Female without Disabilities	CV	cv	CV	CV	CV
Hispanic Female Non-English Learner	cv	cv	cv	cv	cv
Hispanic Female Non-English Learner with Disabilities	CV	cv	CV	CV	cv
Hispanic Female Non-English Learner without Disabilities	cv	cv	cv	cv	cv
Hispanic Male	cv	cv	cv	cv	cv
Hispanic Male with Disabilities	cv	cv	cv	cv	cv
Hispanic Male without Disabilities	cv	cv	cv	cv	cv
Hispanic Male English Learner	cv	cv	cv	cv	cv
Hispanic Male Non-English Learner	cv	cv	cv	cv	cv
Hispanic Male English Learner without Disabilities	cv	cv	cv	cv	cv
Hispanic Male Non-English Learner with Disabilities	cv	cv	cv	cv	cv
Hispanic Male Non-English Learner without Disabilities	cv	cv	cv	cv	cv
Caucasian	cv	cv	cv	cv	cv
Caucasian Students with Disabilities	cv	cv	cv	cv	cv
Caucasian Students without Disabilities	cv	cv	cv	cv	cv
Caucasian Non-English Learner	CV	CV	CV	CV	CV
Caucasian Non-English Learner with Disabilities	CV	CV	CV	CV	CV
Caucasian Non-English Learner without Disabilities	cv	cv	cv	cv	cv
Caucasian Female	cv	cv	cv	cv	cv
Caucasian Female with Disabilities	cv	cv	cv	cv	cv
Caucasian Female without Disabilities	cv	cv	cv	cv	cv
Caucasian Female Non-English Learner	cv	cv	cv	cv	cv
Caucasian Female Non-English Learner with Disabilities	CV	cv	CV	CV	cv
Caucasian Female Non-English Learner without Disabilities	cv	cv	cv	cv	cv
Caucasian Male	cv	cv	cv	cv	cv
Caucasian Male with Disabilities	CV	cv	CV	cv	cv
Caucasian Male without Disabilities	CV	cv	CV	cv	cv
Caucasian Male Non-English Learner	CV	cv	CV	cv	cv
Caucasian Male Non-English Learner with Disabilities	CV	cv	CV	cv	cv
Caucasian Male Non-English Learner without Disabilities	CV	CV	CV	CV	cv



	2040 2020					
			2019-2020			
	% Tested	% In Need of Support	% Close	% Ready	% Exceeds	
All Grades Mathematics						
All	cv	CV	cv	CV	cv	
Students with Disabilities	cv	CV	cv	CV	cv	
Students without Disabilities	cv	CV	CV	CV	CV	
English Learner	cv	CV	cv	CV	cv	
Non-English Learner	cv	CV	cv	CV	cv	
English Learner Students without Disabilities	cv	CV	cv	CV	cv	
Non-English Learner Students with Disabilities	cv	CV	cv	CV	cv	
Non-English Learner Students without Disabilities	cv	CV	cv	CV	CV	
Female	cv	CV	cv	CV	CV	
Female Students with Disabilities	cv	cv	CV	CV	cv	
Female Students without Disabilities	cv	CV	cv	CV	CV	
Female Non-English Learner	cv	CV	cv	CV	CV	
Female Non-English Learner with Disabilities	cv	CV	cv	CV	CV	
Female Non-English Learner without Disabilities	cv	CV	cv	CV	CV	
Male	cv	CV	cv	CV	CV	
Male Students with Disabilities	cv	CV	cv	CV	CV	
Male Students without Disabilities	cv	CV	cv	CV	CV	
Male English Learner	cv	CV	cv	CV	CV	
Male Non-English Learner	cv	CV	cv	CV	CV	
Male English Learner without Disabilities	cv	CV	cv	CV	CV	
Male Non-English Learner with Disabilities	cv	CV	cv	CV	CV	
Male Non-English Learner without Disabilities	cv	CV	cv	CV	CV	
African-American	cv	CV	cv	CV	CV	
African-American Students without Disabilities	cv	CV	cv	CV	CV	
African-American Non-English Learner	cv	CV	cv	CV	CV	
African-American Non-English Learner without Disabilities	cv	CV	cv	CV	CV	
African-American Female	cv	CV	cv	CV	CV	
African-American Female without Disabilities	cv	CV	cv	CV	CV	
African-American Female Non-English Learner	cv	CV	cv	CV	CV	
African-American Female Non-English Learner without Disabilities	cv	CV	CV	cv	cv	
Hispanic	cv	cv	CV	CV	cv	
Hispanic Students with Disabilities	cv	cv	CV	CV	cv	
Hispanic Students without Disabilities	CV	CV	CV	CV	CV	
Hispanic English Learner	CV	CV	CV	CV	CV	
Hispanic Non-English Learner	CV	CV	CV	CV	CV	
Hispanic English Learner without Disabilities	CV	CV	cv	CV	cv	
Hispanic Non-English Learner with Disabilities	cv	CV	cv	CV	cv	



	2019-2020				
Hispanic Non-English Learner without Disabilities	cv	cv	CV	cv	cv
Hispanic Female	cv	CV	cv	cv	CV
Hispanic Female with Disabilities	cv	CV	cv	cv	cv
Hispanic Female without Disabilities	cv	CV	cv	cv	cv
Hispanic Female Non-English Learner	CV	CV	CV	CV	CV
Hispanic Female Non-English Learner with Disabilities	CV	cv	CV	cv	cv
Hispanic Female Non-English Learner without Disabilities	CV	CV	CV	CV	CV
Hispanic Male	CV	CV	CV	CV	CV
Hispanic Male with Disabilities	CV	CV	CV	CV	CV
Hispanic Male without Disabilities	CV	CV	CV	CV	CV
Hispanic Male English Learner	CV	CV	CV	CV	CV
Hispanic Male Non-English Learner	CV	CV	CV	CV	CV
Hispanic Male English Learner without Disabilities	CV	CV	CV	CV	CV
Hispanic Male Non-English Learner with Disabilities	CV	cv	CV	cv	cv
Hispanic Male Non-English Learner without Disabilities	CV	CV	CV	CV	CV
Caucasian	CV	CV	CV	CV	CV
Caucasian Students with Disabilities	CV	CV	CV	CV	CV
Caucasian Students without Disabilities	CV	CV	CV	CV	CV
Caucasian Non-English Learner	CV	CV	CV	CV	CV
Caucasian Non-English Learner with Disabilities	CV	CV	CV	CV	CV
Caucasian Non-English Learner without Disabilities	CV	CV	CV	CV	CV
Caucasian Female	CV	CV	CV	CV	CV
Caucasian Female with Disabilities	CV	CV	CV	CV	CV
Caucasian Female without Disabilities	cv	CV	CV	cv	CV
Caucasian Female Non-English Learner	CV	CV	CV	CV	CV
Caucasian Female Non-English Learner with Disabilities	CV	CV	CV	CV	CV
Caucasian Female Non-English Learner without Disabilities	CV	CV	CV	cv	CV
Caucasian Male	cv	CV	CV	cv	CV
Caucasian Male with Disabilities	CV	CV	CV	CV	CV
Caucasian Male without Disabilities	CV	CV	CV	CV	CV
Caucasian Male Non-English Learner	CV	CV	CV	CV	CV
Caucasian Male Non-English Learner with Disabilities	cv	CV	CV	cv	CV
Caucasian Male Non-English Learner without Disabilities	CV	cv	cv	cv	cv



		,					
			2019-2020				
	% Tested	% In Need of Support	% Close	% Ready	% Exceeds		
All Grades Science							
All	cv	CV	CV	CV	cv		
Students with Disabilities	cv	CV	CV	CV	CV		
Students without Disabilities	cv	CV	CV	CV	CV		
English Learner	CV	CV	CV	CV	CV		
Non-English Learner	CV	CV	CV	CV	CV		
English Learner Students without Disabilities	CV	CV	CV	CV	CV		
Non-English Learner Students with Disabilities	cv	CV	CV	CV	CV		
Non-English Learner Students without Disabilities	cv	CV	CV	CV	CV		
Female	cv	CV	CV	CV	CV		
Female Students with Disabilities	CV	CV	CV	CV	cv		
Female Students without Disabilities	cv	CV	CV	CV	CV		
Female Non-English Learner	cv	CV	CV	CV	CV		
Female Non-English Learner with Disabilities	cv	CV	CV	CV	CV		
Female Non-English Learner without Disabilities	cv	CV	CV	CV	CV		
Male	cv	CV	CV	CV	CV		
Male Students with Disabilities	cv	CV	CV	CV	CV		
Male Students without Disabilities	cv	CV	CV	CV	CV		
Male English Learner	cv	CV	CV	CV	CV		
Male Non-English Learner	cv	CV	CV	CV	CV		
Male English Learner without Disabilities	cv	CV	cv	CV	CV		
Male Non-English Learner with Disabilities	cv	CV	cv	CV	CV		
Male Non-English Learner without Disabilities	cv	CV	cv	CV	CV		
African-American	cv	CV	cv	CV	CV		
African-American Students without Disabilities	cv	CV	cv	CV	CV		
African-American Non-English Learner	cv	CV	cv	CV	CV		
African-American Non-English Learner without Disabilities	cv	CV	cv	CV	CV		
African-American Female	cv	CV	cv	CV	CV		
African-American Female without Disabilities	cv	CV	cv	CV	CV		
African-American Female Non-English Learner	cv	CV	cv	CV	CV		
African-American Female Non-English Learner without Disabilities	cv	CV	CV	CV	CV		
Hispanic	cv	CV	CV	CV	cv		
Hispanic Students with Disabilities	CV	CV	cv	CV	CV		
Hispanic Students without Disabilities	cv	CV	CV	CV	cv		
Hispanic English Learner	cv	CV	CV	CV	cv		
Hispanic Non-English Learner	cv	CV	CV	CV	cv		
Hispanic English Learner without Disabilities	CV	CV	cv	CV	CV		
Hispanic Non-English Learner with Disabilities	CV	cv	cv	CV	cv		



			2019-20)20	
Hispanic Non-English Learner without Disabilities	cv	cv	cv	cv	cv
Hispanic Female	CV	CV	CV	CV	cv
Hispanic Female with Disabilities	cv	CV	CV	CV	cv
Hispanic Female without Disabilities	cv	CV	CV	CV	cv
Hispanic Female Non-English Learner	cv	cv	cv	cv	cv
Hispanic Female Non-English Learner with Disabilities	cv	CV	CV	CV	cv
Hispanic Female Non-English Learner without Disabilities	cv	cv	cv	cv	cv
Hispanic Male	CV	cv	cv	cv	cv
Hispanic Male with Disabilities	CV	CV	CV	CV	cv
Hispanic Male without Disabilities	CV	cv	cv	cv	cv
Hispanic Male English Learner	cv	cv	cv	cv	cv
Hispanic Male Non-English Learner	cv	cv	cv	cv	cv
Hispanic Male English Learner without Disabilities	cv	cv	cv	cv	cv
Hispanic Male Non-English Learner with Disabilities	cv	cv	cv	cv	cv
Hispanic Male Non-English Learner without Disabilities	CV	cv	cv	cv	cv
Caucasian	CV	CV	CV	CV	cv
Caucasian Students with Disabilities	CV	CV	CV	CV	cv
Caucasian Students without Disabilities	CV	CV	CV	CV	cv
Caucasian Non-English Learner	CV	CV	CV	CV	CV
Caucasian Non-English Learner with Disabilities	CV	CV	CV	CV	cv
Caucasian Non-English Learner without Disabilities	CV	CV	CV	CV	cv
Caucasian Female	CV	CV	CV	CV	cv
Caucasian Female with Disabilities	CV	CV	CV	CV	cv
Caucasian Female without Disabilities	CV	CV	CV	CV	cv
Caucasian Female Non-English Learner	CV	CV	CV	CV	cv
Caucasian Female Non-English Learner with Disabilities	CV	CV	CV	CV	cv
Caucasian Female Non-English Learner without Disabilities	CV	CV	CV	CV	cv
Caucasian Male	cv	CV	CV	CV	cv
Caucasian Male with Disabilities	cv	cv	cv	cv	cv
Caucasian Male without Disabilities	CV	CV	CV	CV	cv
Caucasian Male Non-English Learner	CV	CV	CV	CV	cv
Caucasian Male Non-English Learner with Disabilities	cv	CV	CV	CV	cv
Caucasian Male Non-English Learner without Disabilities	cv	cv	cv	CV	cv



Viola School District - 2503000

MODULE: Crosstab - Graduation Rates

	2019-2020
Four Year Graduation Rates	
All	>95%
Students with Disabilities	N<10
Students without Disabilities	>95%
Non-English Learner	>95%
Non-English Learner Students with Disabilities	N<10
Non-English Learner Students without Disabilities	>95%
Female	>95%
Female Students with Disabilities	N<10
Female Students without Disabilities	>95%
Female Non-English Learner	>95%
Female Non-English Learner with Disabilities	N<10
Female Non-English Learner without Disabilities	>95%
Male	>95%
Male Students with Disabilities	
Male Students without Disabilities	>95%
Male Non-English Learner	>95%
Male Non-English Learner with Disabilities	
Male Non-English Learner without Disabilities	>95%
Caucasian	>95%
Caucasian Students with Disabilities	N<10
Caucasian Students without Disabilities	>95%
Caucasian Non-English Learner	>95%
Caucasian Non-English Learner with Disabilities	N<10
Caucasian Non-English Learner without Disabilities	>95%
Caucasian Female	>95%
Caucasian Female with Disabilities	N<10
Caucasian Female without Disabilities	>95%
Caucasian Female Non-English Learner	>95%
Caucasian Female Non-English Learner with Disabilities	N<10
Caucasian Female Non-English Learner without Disabilities	>95%
Caucasian Male	>95%
Caucasian Male with Disabilities	
Caucasian Male without Disabilities	>95%
Caucasian Male Non-English Learner	>95%
Caucasian Male Non-English Learner with Disabilities	
Caucasian Male Non-English Learner without Disabilities	>95%



Viola School District - 2503000

MODULE: Crosstab - Graduation Rates

	2019-2020
Five Year Graduation Rates	
All	>95%
Students with Disabilities	N<10
Students without Disabilities	>95%
Non-English Learner	>95%
Non-English Learner Students with Disabilities	N<10
Non-English Learner Students without Disabilities	>95%
Female	>95%
Female Students with Disabilities	N<10
Female Students without Disabilities	>95%
Female Non-English Learner	>95%
Female Non-English Learner with Disabilities	N<10
Female Non-English Learner without Disabilities	>95%
Male	91.67 %
Male Students with Disabilities	N<10
Male Students without Disabilities	N<10
Male Non-English Learner	91.67 %
Male Non-English Learner with Disabilities	N<10
Male Non-English Learner without Disabilities	N<10
Caucasian	>95%
Caucasian Students with Disabilities	N<10
Caucasian Students without Disabilities	>95%
Caucasian Non-English Learner	>95%
Caucasian Non-English Learner with Disabilities	N<10
Caucasian Non-English Learner without Disabilities	>95%
Caucasian Female	>95%
Caucasian Female with Disabilities	N<10
Caucasian Female without Disabilities	>95%
Caucasian Female Non-English Learner	>95%
Caucasian Female Non-English Learner with Disabilities	N<10
Caucasian Female Non-English Learner without Disabilities	>95%
Caucasian Male	91.67 %
Caucasian Male with Disabilities	N<10
Caucasian Male without Disabilities	N<10
Caucasian Male Non-English Learner	91.67 %
Caucasian Male Non-English Learner with Disabilities	N<10
Caucasian Male Non-English Learner without Disabilities	N<10



Viola School District - 2503000

MODULE: Crosstab - Growth

		2019-2020					
	Mean Math VAS	Mean ELA VAS	Mean Content VAS	Mean Science VAS	Mean ELP VAS	Mean Content w/ELP VAS	
Grade 3							
All	CV	cv	cv	cv	CV	cv	
Students with Disabilities	cv	cv	cv	cv	CV	CV	
Students without Disabilities	cv	cv	CV	cv	CV	CV	
Non-English Learner	cv	cv	cv	cv	CV	cv	
Non-English Learner Students with Disabilities	cv	cv	cv	cv	CV	CV	
Non-English Learner Students without Disabilities	cv	cv	cv	cv	CV	CV	
Female	cv	cv	CV	cv	CV	CV	
Female Students with Disabilities	cv	cv	CV	cv	CV	CV	
Female Students without Disabilities	CV	cv	cv	cv	CV	CV	
Female Non-English Learner	CV	cv	cv	cv	CV	CV	
Female Non-English Learner with Disabilities	CV	cv	cv	cv	CV	CV	
Female Non-English Learner without Disabilities	CV	cv	cv	cv	CV	CV	
Male	CV	CV	cv	CV	CV	CV	
Male Students with Disabilities	CV	cv	cv	cv	CV	CV	
Male Students without Disabilities	CV	CV	cv	CV	CV	CV	
Male Non-English Learner	CV	cv	cv	cv	CV	CV	
Male Non-English Learner with Disabilities	CV	CV	cv	CV	CV	CV	
Male Non-English Learner without Disabilities	CV	cv	cv	cv	CV	CV	
African-American	CV	CV	cv	CV	CV	CV	
African-American Students without Disabilities	CV	cv	cv	cv	CV	CV	
African-American Non-English Learner	CV	CV	cv	CV	CV	CV	
African-American Non-English Learner without Disabilities	CV	CV	cv	CV	CV	CV	
African-American Female	CV	CV	cv	CV	CV	CV	
African-American Female without Disabilities	CV	cv	cv	cv	CV	CV	
African-American Female Non-English Learner	CV	CV	cv	CV	CV	CV	
African-American Female Non-English Learner without Disabilities	CV	cv	cv	cv	CV	CV	
Hispanic	CV	cv	cv	cv	CV	CV	
Hispanic Students with Disabilities	cv	cv	cv	cv	CV	CV	
Hispanic Students without Disabilities	CV	cv	cv	cv	CV	CV	
Hispanic Non-English Learner	cv	cv	cv	cv	CV	CV	
Hispanic Non-English Learner with Disabilities	cv	CV	cv	cv	CV	cv	
Hispanic Non-English Learner without Disabilities	cv	cv	cv	cv	CV	CV	
Hispanic Female	cv	CV	CV	CV	CV	cv	
Hispanic Female without Disabilities	cv	cv	cv	cv	CV	CV	
Hispanic Female Non-English Learner	cv	CV	cv	cv	CV	cv	
Hispanic Female Non-English Learner without Disabilities	cv	cv	cv	cv	CV	cv	
Hispanic Male	cv	cv	cv	cv	CV	cv	

			201	9-2020			
Hispanic Male with Disabilities	cv	cv	cv	cv	cv	CV	
Hispanic Male without Disabilities	cv	CV	CV	cv	CV	cv	
Hispanic Male Non-English Learner	cv	CV	cv	CV	cv	cv	
Hispanic Male Non-English Learner with Disabilities	cv	CV	cv	CV	cv	cv	
Hispanic Male Non-English Learner without Disabilities	cv	CV	cv	CV	cv	cv	
Caucasian	cv	CV	CV	cv	CV	cv	
Caucasian Students with Disabilities	cv	cv	cv	CV	cv	cv	
Caucasian Students without Disabilities	cv	cv	cv	CV	cv	cv	
Caucasian Non-English Learner	cv	cv	cv	CV	cv	cv	
Caucasian Non-English Learner with Disabilities	cv	CV	CV	cv	CV	cv	
Caucasian Non-English Learner without Disabilities	cv	CV	cv	CV	cv	cv	
Caucasian Female	cv	cv	cv	CV	cv	cv	
Caucasian Female with Disabilities	cv	cv	cv	CV	cv	cv	
Caucasian Female without Disabilities	cv	cv	cv	CV	cv	cv	
Caucasian Female Non-English Learner	cv	cv	cv	CV	cv	cv	
Caucasian Female Non-English Learner with Disabilities	cv	cv	cv	CV	cv	cv	
Caucasian Female Non-English Learner without Disabilities	cv	cv	cv	CV	cv	cv	
Caucasian Male	cv	CV	cv	CV	cv	cv	
Caucasian Male with Disabilities	cv	CV	cv	CV	cv	cv	
Caucasian Male without Disabilities	cv	CV	cv	CV	cv	cv	
Caucasian Male Non-English Learner	cv	cv	cv	cv	CV	cv	
Caucasian Male Non-English Learner with Disabilities	cv	cv	CV	CV	CV	cv	
Caucasian Male Non-English Learner without Disabilities	cv	cv	cv	CV	cv	cv	
	Mean Math VAS	Mean ELA VAS	Mean Content VAS	Mean Science VAS	Mean ELP VAS	Mean Content w/ELP VAS	
Grade 4							
All	cv	CV	CV	cv	CV	cv	
Students with Disabilities	cv	cv	CV	cv	CV	cv	
Students without Disabilities	cv	cv	CV	CV	cv	cv	
Non-English Learner	cv	cv	cv	cv	CV	cv	
Non-English Learner Students with Disabilities	cv	cv	cv	cv	CV	cv	
Non-English Learner Students without Disabilities	cv	cv	cv	cv	CV	cv	
Female	cv	cv	cv	CV	cv	cv	
Female Students with Disabilities	CV	••					
	CV	cv	CV	CV	cv	CV	
Female Students without Disabilities			cv cv	cv cv	CV	cv	
	cv	cv					
Female Students without Disabilities	cv	cv	CV	CV	cv	CV	
Female Students without Disabilities Female Non-English Learner	cv cv	cv cv	cv cv	cv cv	cv	cv cv	
Female Students without Disabilities Female Non-English Learner Female Non-English Learner with Disabilities	cv cv cv	cv cv cv	cv cv	cv cv	cv cv	cv cv	
Female Students without Disabilities Female Non-English Learner Female Non-English Learner with Disabilities Female Non-English Learner without Disabilities	CV CV CV CV	cv cv cv cv	cv cv cv	cv cv cv	cv cv cv	cv cv cv	
Female Students without Disabilities Female Non-English Learner Female Non-English Learner with Disabilities Female Non-English Learner without Disabilities Male	cv cv cv cv	cv cv cv cv	cv cv cv cv	cv cv cv cv	cv cv cv cv	cv cv cv cv	
Female Students without Disabilities Female Non-English Learner Female Non-English Learner with Disabilities Female Non-English Learner without Disabilities Male Male Students with Disabilities	cv cv cv cv cv	cv cv cv cv cv	cv cv cv cv	cv cv cv cv	cv cv cv cv	cv cv cv cv cv	
Female Students without Disabilities Female Non-English Learner Female Non-English Learner with Disabilities Female Non-English Learner without Disabilities Male Male Students with Disabilities Male Students without Disabilities	CV CV CV CV CV CV	CV CV CV CV CV CV	CV CV CV CV CV CV	cv cv cv cv cv	cv cv cv cv cv	cv cv cv cv cv	

				2040 2020		
				2019-2020		
Male Non-English Learner without Disabilities	CV	CV	CV	CV	CV	cv
African-American	CV	CV	CV	CV	CV	cv
African-American Students without Disabilities	CV	CV	CV	CV	CV	cv
African-American Non-English Learner	CV	CV	CV	CV	CV	cv
African-American Non-English Learner without Disabilities	CV	CV	CV	CV	CV	cv
African-American Female	CV	CV	CV	CV	CV	cv
African-American Female without Disabilities	CV	CV	CV	CV	CV	cv
African-American Female Non-English Learner	CV	CV	CV	CV	CV	cv
African-American Female Non-English Learner without Disabilities	CV	CV	CV	CV	CV	cv
Hispanic	CV	CV	CV	CV	CV	cv
Hispanic Students with Disabilities	CV	CV	CV	CV	CV	cv
Hispanic Students without Disabilities	CV	CV	CV	CV	CV	cv
Hispanic Non-English Learner	CV	CV	CV	CV	CV	cv
Hispanic Non-English Learner with Disabilities	cv	cv	cv	cv	cv	cv
Hispanic Non-English Learner without Disabilities	cv	cv	cv	cv	cv	cv
Hispanic Female	cv	cv	cv	cv	cv	cv
Hispanic Female without Disabilities	cv	cv	cv	cv	cv	cv
Hispanic Female Non-English Learner	cv	cv	cv	CV	cv	cv
Hispanic Female Non-English Learner without Disabilities	cv	cv	cv	cv	cv	cv
Hispanic Male	cv	cv	cv	cv	cv	cv
Hispanic Male with Disabilities	cv	cv	cv	CV	cv	cv
Hispanic Male without Disabilities	cv	cv	cv	cv	cv	cv
Hispanic Male Non-English Learner	cv	cv	cv	cv	cv	cv
Hispanic Male Non-English Learner with Disabilities	cv	cv	cv	cv	cv	cv
Hispanic Male Non-English Learner without Disabilities	cv	cv	cv	cv	cv	cv
Caucasian	cv	cv	cv	cv	cv	cv
Caucasian Students with Disabilities	cv	cv	cv	cv	cv	cv
Caucasian Students without Disabilities	cv	cv	cv	cv	cv	cv
Caucasian Non-English Learner	cv	cv	cv	CV	cv	cv
Caucasian Non-English Learner with Disabilities	cv	cv	cv	cv	cv	cv
Caucasian Non-English Learner without Disabilities	cv	cv	cv	cv	cv	cv
Caucasian Female	cv	cv	cv	cv	cv	cv
Caucasian Female with Disabilities	cv	cv	cv	CV	cv	cv
Caucasian Female without Disabilities	cv	cv	cv	CV	cv	cv
Caucasian Female Non-English Learner	cv	cv	cv	CV	cv	cv
Caucasian Female Non-English Learner with Disabilities	cv	cv	cv	cv	cv	cv
Caucasian Female Non-English Learner without Disabilities	CV	cv	cv	CV	CV	cv
Caucasian Male	CV	cv	cv	CV	CV	cv
Caucasian Male with Disabilities	CV	cv	cv	CV	CV	CV
Caucasian Male without Disabilities	cv	cv	cv	cv	cv	cv
Caucasian Male Non-English Learner	cv	CV	CV	CV	CV	CV
Caucasian Male Non-English Learner with Disabilities	cv	CV	CV	CV	CV	CV
Caucasian Male Non-English Learner without Disabilities	CV	CV	CV	cv	cv	cv

	2019-2020					
	Mean Math VAS	Mean ELA VAS	Mean Content VAS	Mean Science VAS	Mean ELP VAS	Mean Content w/ELP VAS
Grade 5						
All	CV	cv	cv	CV	CV	CV
Students with Disabilities	cv	CV	cv	cv	CV	cv
Students without Disabilities	CV	cv	cv	CV	CV	CV
Non-English Learner	cv	CV	CV	cv	CV	CV
Non-English Learner Students with Disabilities	cv	CV	CV	cv	CV	CV
Non-English Learner Students without Disabilities	cv	CV	CV	CV	CV	cv
Female	cv	CV	CV	cv	CV	CV
Female Students with Disabilities	cv	CV	CV	CV	CV	cv
Female Students without Disabilities	CV	CV	CV	CV	CV	CV
Female Non-English Learner	cv	CV	CV	cv	CV	CV
Female Non-English Learner with Disabilities	cv	CV	CV	CV	CV	cv
Female Non-English Learner without Disabilities	cv	CV	CV	CV	CV	cv
Male	cv	CV	CV	CV	CV	cv
Male Students with Disabilities	CV	cv	cv	CV	CV	CV
Male Students without Disabilities	cv	CV	CV	CV	CV	cv
Male Non-English Learner	CV	cv	cv	CV	CV	CV
Male Non-English Learner with Disabilities	cv	CV	CV	CV	CV	cv
Male Non-English Learner without Disabilities	cv	CV	cv	cv	CV	cv
African-American	cv	CV	cv	cv	CV	cv
African-American Students without Disabilities	CV	cv	cv	CV	CV	CV
African-American Non-English Learner	cv	CV	CV	CV	CV	cv
African-American Non-English Learner without Disabilities	CV	cv	cv	CV	CV	CV
African-American Female	cv	CV	cv	cv	CV	cv
African-American Female without Disabilities	cv	CV	cv	cv	CV	cv
African-American Female Non-English Learner	cv	CV	CV	CV	CV	CV
African-American Female Non-English Learner without Disabilities	cv	CV	cv	cv	CV	CV
Hispanic	cv	CV	cv	cv	CV	cv
Hispanic Students with Disabilities	cv	CV	CV	CV	CV	CV
Hispanic Students without Disabilities	CV	cv	cv	CV	CV	CV
Hispanic Non-English Learner	cv	CV	cv	cv	CV	cv
Hispanic Non-English Learner with Disabilities	cv	CV	cv	cv	CV	cv
Hispanic Non-English Learner without Disabilities	CV	CV	CV	cv	CV	CV
Hispanic Female	cv	CV	cv	cv	cv	CV
Hispanic Female without Disabilities	cv	CV	CV	cv	cv	CV
Hispanic Female Non-English Learner	CV	CV	CV	cv	CV	CV
Hispanic Female Non-English Learner without Disabilities	CV	CV	CV	cv	CV	CV
Hispanic Male	CV	CV	CV	cv	CV	CV
Hispanic Male with Disabilities	CV	CV	CV	cv	CV	CV
Hispanic Male without Disabilities	CV	CV	CV	cv	CV	CV
Hispanic Male Non-English Learner	cv	cv	cv	cv	cv	cv

			201	9-2020		
Hispanic Male Non-English Learner with Disabilities	cv	CV	cv	cv	cv	CV
Hispanic Male Non-English Learner without Disabilities	cv	cv	CV	CV	CV	CV
Caucasian	cv	cv	CV	CV	CV	cv
Caucasian Students with Disabilities	cv	cv	cv	CV	CV	CV
Caucasian Students without Disabilities	CV	cv	CV	cv	CV	CV
Caucasian Non-English Learner	CV	cv	CV	cv	CV	CV
Caucasian Non-English Learner with Disabilities	CV	cv	CV	cv	CV	CV
Caucasian Non-English Learner without Disabilities	CV	CV	CV	CV	CV	cv
Caucasian Female	CV	cv	CV	CV	CV	CV
Caucasian Female with Disabilities	CV	cv	CV	CV	CV	CV
Caucasian Female without Disabilities	CV	cv	CV	CV	CV	CV
Caucasian Female Non-English Learner	cv	cv	CV	CV	CV	cv
Caucasian Female Non-English Learner with Disabilities	cv	cv	CV	CV	CV	CV
Caucasian Female Non-English Learner without Disabilities	cv	cv	cv	CV	CV	CV
Caucasian Male	CV	cv	CV	CV	CV	CV
Caucasian Male with Disabilities	cv	cv	cv	CV	CV	CV
Caucasian Male without Disabilities	cv	cv	CV	CV	CV	CV
Caucasian Male Non-English Learner	CV	cv	CV	CV	CV	CV
Caucasian Male Non-English Learner with Disabilities	CV	cv	CV	CV	CV	CV
Caucasian Male Non-English Learner without Disabilities	cv	cv	CV	CV	CV	CV
	Mean Math	Mean ELA	Mean	Mean	Mean ELP	Mean
	VAS	VAS	Content	Science	VAS	Content w/FI D VAS
	VAS	VAS	Content VAS	Science VAS	VAS	Content w/ELP VAS
Grade 6			VAS	VAS		w/ELP VAS
All	cv	cv	VAS	VAS	cv	w/ELP VAS
All Students with Disabilities	cv	cv	CV CV	CV CV	cv	w/ELP VAS CV CV
All Students with Disabilities Students without Disabilities	cv cv cv	cv cv cv	CV CV CV	CV CV CV	CV CV	cv cv
All Students with Disabilities Students without Disabilities Non-English Learner	cv cv cv	cv cv cv	CV CV CV CV	CV CV CV CV	CV CV CV	CV CV CV
All Students with Disabilities Students without Disabilities Non-English Learner Non-English Learner Students with Disabilities	CV CV CV CV	cv cv cv cv	CV CV CV CV CV	CV CV CV CV CV	CV CV CV CV	CV CV CV CV
All Students with Disabilities Students without Disabilities Non-English Learner Non-English Learner Students with Disabilities Non-English Learner Students without Disabilities	CV CV CV CV	CV CV CV CV	CV CV CV CV CV CV	CV CV CV CV CV CV	CV CV CV CV CV	cv cv cv cv cv
All Students with Disabilities Students without Disabilities Non-English Learner Non-English Learner Students with Disabilities Non-English Learner Students without Disabilities Female	CV CV CV CV CV	CV CV CV CV CV	CV CV CV CV CV	CV CV CV CV CV CV	CV CV CV CV CV	CV CV CV CV CV CV
All Students with Disabilities Students without Disabilities Non-English Learner Non-English Learner Students with Disabilities Non-English Learner Students without Disabilities Female Female Students with Disabilities	CV CV CV CV CV CV	CV CV CV CV CV	CV CV CV CV CV CV	CV CV CV CV CV CV CV	CV CV CV CV CV CV	CV CV CV CV CV CV CV
All Students with Disabilities Students without Disabilities Non-English Learner Non-English Learner Students with Disabilities Non-English Learner Students without Disabilities Female Female Students with Disabilities Female Students without Disabilities	CV CV CV CV CV CV CV CV	CV CV CV CV CV CV CV CV	CV CV CV CV CV CV CV CV CV	CV CV CV CV CV CV CV CV CV	cv cv cv cv cv cv	CV CV CV CV CV CV CV CV CV
All Students with Disabilities Students without Disabilities Non-English Learner Non-English Learner Students with Disabilities Non-English Learner Students without Disabilities Female Female Students with Disabilities Female Students without Disabilities Female Non-English Learner	CV CV CV CV CV CV CV CV CV	CV CV CV CV CV CV CV CV	CV	CV	CV CV CV CV CV CV CV CV	CV
All Students with Disabilities Students without Disabilities Non-English Learner Non-English Learner Students with Disabilities Non-English Learner Students without Disabilities Female Female Students with Disabilities Female Students without Disabilities Female Non-English Learner Female Non-English Learner with Disabilities	CV	CV	CV	CV	CV CV CV CV CV CV CV CV CV	CV
All Students with Disabilities Students without Disabilities Non-English Learner Non-English Learner Students with Disabilities Non-English Learner Students without Disabilities Female Female Students with Disabilities Female Students without Disabilities Female Non-English Learner Female Non-English Learner with Disabilities Female Non-English Learner without Disabilities	CV	CV	CV	CV	CV	cv cv cv cv cv cv cv cv
All Students with Disabilities Students without Disabilities Non-English Learner Non-English Learner Students with Disabilities Non-English Learner Students without Disabilities Female Female Students with Disabilities Female Students without Disabilities Female Non-English Learner Female Non-English Learner with Disabilities Female Non-English Learner without Disabilities Male	CV	CV	CV	CV C	CV	cv
All Students with Disabilities Students without Disabilities Non-English Learner Non-English Learner Students with Disabilities Non-English Learner Students without Disabilities Female Female Students with Disabilities Female Students without Disabilities Female Non-English Learner Female Non-English Learner with Disabilities Female Non-English Learner without Disabilities Male Male Students with Disabilities	CV	CV	CV C	CV C	CV	cv
All Students with Disabilities Students without Disabilities Non-English Learner Non-English Learner Students with Disabilities Non-English Learner Students without Disabilities Female Female Students with Disabilities Female Students without Disabilities Female Non-English Learner Female Non-English Learner with Disabilities Female Non-English Learner without Disabilities Male Male Students with Disabilities Male Students with Disabilities	CV	CV	CV C	CV C	CV	cv
All Students with Disabilities Students without Disabilities Non-English Learner Non-English Learner Students with Disabilities Non-English Learner Students without Disabilities Female Female Students with Disabilities Female Students without Disabilities Female Non-English Learner Female Non-English Learner with Disabilities Female Non-English Learner without Disabilities Female Non-English Learner without Disabilities Male Male Students with Disabilities Male Students without Disabilities Male Non-English Learner	CV	CV	CV	CV C	CV C	CV C
All Students with Disabilities Students without Disabilities Non-English Learner Non-English Learner Students with Disabilities Non-English Learner Students without Disabilities Female Female Students with Disabilities Female Students without Disabilities Female Non-English Learner Female Non-English Learner with Disabilities Female Non-English Learner with Disabilities Female Non-English Learner without Disabilities Male Students with Disabilities Male Students without Disabilities Male Non-English Learner Male Non-English Learner Male Non-English Learner	CV	CV	CV	CV	CV	CV C
All Students with Disabilities Students without Disabilities Non-English Learner Students with Disabilities Non-English Learner Students without Disabilities Non-English Learner Students without Disabilities Female Female Students with Disabilities Female Students without Disabilities Female Non-English Learner Female Non-English Learner with Disabilities Female Non-English Learner without Disabilities Male Male Students with Disabilities Male Students without Disabilities Male Non-English Learner Male Non-English Learner with Disabilities Male Non-English Learner with Disabilities Male Non-English Learner with Disabilities	CV	CV	CV	CV	CV	CV C
All Students with Disabilities Students without Disabilities Non-English Learner Non-English Learner Students with Disabilities Non-English Learner Students without Disabilities Female Female Students with Disabilities Female Students without Disabilities Female Non-English Learner Female Non-English Learner with Disabilities Female Non-English Learner with Disabilities Female Non-English Learner without Disabilities Male Students with Disabilities Male Students without Disabilities Male Non-English Learner Male Non-English Learner Male Non-English Learner	CV	CV	CV	CV	CV	CV C

			2019)-2020		
African-American Non-English Learner	CV	CV	CV	CV	CV	cv
African-American Non-English Learner without Disabilities	CV	CV	CV	CV	CV	CV
African-American Female	CV	CV	CV	CV	CV	CV
African-American Female without Disabilities	CV	CV	CV	CV	CV	CV
African-American Female Non-English Learner	CV	CV	CV	CV	CV	CV
African-American Female Non-English Learner without Disabilities	CV	CV	CV	CV	CV	CV
Hispanic	CV	CV	CV	CV	CV	CV
Hispanic Students with Disabilities	CV	CV	CV	CV	CV	CV
Hispanic Students without Disabilities	CV	CV	CV	CV	CV	CV
Hispanic Non-English Learner	CV	CV	CV	CV	CV	CV
Hispanic Non-English Learner with Disabilities	CV	CV	CV	CV	CV	CV
Hispanic Non-English Learner without Disabilities	CV	CV	CV	CV	CV	CV
Hispanic Female	CV	CV	CV	CV	CV	CV
Hispanic Female without Disabilities	CV	CV	CV	CV	CV	CV
Hispanic Female Non-English Learner	CV	CV	CV	CV	CV	CV
Hispanic Female Non-English Learner without Disabilities	CV	CV	CV	CV	CV	CV
Hispanic Male	CV	CV	CV	CV	CV	CV
Hispanic Male with Disabilities	cv	CV	cv	cv	CV	CV
Hispanic Male without Disabilities	cv	CV	cv	cv	CV	CV
Hispanic Male Non-English Learner	cv	CV	cv	cv	CV	CV
Hispanic Male Non-English Learner with Disabilities	cv	cv	cv	cv	cv	CV
Hispanic Male Non-English Learner without Disabilities	cv	CV	cv	cv	CV	CV
Caucasian	CV	CV	CV	CV	CV	CV
Caucasian Students with Disabilities	CV	CV	CV	CV	CV	CV
Caucasian Students without Disabilities	CV	CV	CV	CV	CV	CV
Caucasian Non-English Learner	CV	CV	CV	CV	CV	CV
Caucasian Non-English Learner with Disabilities	CV	CV	CV	CV	CV	CV
Caucasian Non-English Learner without Disabilities	CV	CV	CV	CV	CV	CV
Caucasian Female	CV	CV	CV	CV	CV	CV
Caucasian Female with Disabilities	CV	CV	CV	CV	CV	CV
Caucasian Female without Disabilities	CV	CV	CV	CV	CV	CV
Caucasian Female Non-English Learner	CV	CV	CV	CV	CV	CV
Caucasian Female Non-English Learner with Disabilities	CV	CV	CV	CV	CV	CV
Caucasian Female Non-English Learner without Disabilities	CV	cv	cv	CV	CV	cv
Caucasian Male	CV	CV	CV	CV	CV	CV
Caucasian Male with Disabilities	CV	CV	cv	cv	CV	cv
Caucasian Male without Disabilities	CV	cv	cv	CV	CV	cv
Caucasian Male Non-English Learner	CV	cv	cv	CV	CV	cv
Caucasian Male Non-English Learner with Disabilities	CV	cv	cv	CV	CV	cv
Caucasian Male Non-English Learner without Disabilities	CV	cv	cv	CV	CV	cv
	Mean Math VAS	Mean ELA VAS	Mean Content VAS	Mean Science VAS	Mean ELP VAS	Mean Content w/ELP VAS

			2010	-2020		
All	CV	CV	CV	CV	CV	CV
Students with Disabilities	CV	CV	CV	CV	CV	CV
Students without Disabilities	CV	CV	CV	CV	CV	CV
Non-English Learner	CV	CV	CV	CV	CV	CV
Non-English Learner Students with Disabilities	CV	CV	CV	CV	CV	CV
Non-English Learner Students without Disabilities	CV	CV	CV	CV	CV	CV
Female	CV	CV	CV	CV	CV	CV
Female Students with Disabilities	CV	CV	CV	CV	CV	CV
Female Students without Disabilities	CV	CV	CV	CV	CV	CV
Female Non-English Learner	CV	CV	CV	CV	CV	CV
Female Non-English Learner with Disabilities	CV	CV	CV	CV	CV	CV
Female Non-English Learner without Disabilities	CV	CV	CV	CV	CV	CV
Male	CV	CV	CV	CV	CV	CV
Male Students with Disabilities	CV	CV	CV	CV	CV	cv
Male Students without Disabilities	CV	CV	CV	CV	CV	cv
Male Non-English Learner	CV	CV	CV	CV	CV	cv
Male Non-English Learner with Disabilities	CV	CV	CV	CV	CV	cv
Male Non-English Learner without Disabilities	cv	CV	CV	CV	CV	CV
African-American	cv	CV	CV	CV	CV	CV
African-American Students without Disabilities	cv	CV	CV	CV	CV	CV
African-American Non-English Learner	CV	CV	CV	CV	CV	CV
African-American Non-English Learner without Disabilities	CV	CV	CV	CV	CV	CV
African-American Female	cv	CV	CV	CV	CV	CV
African-American Female without Disabilities	cv	CV	CV	CV	CV	CV
African-American Female Non-English Learner	CV	CV	CV	CV	CV	CV
African-American Female Non-English Learner without Disabilities	CV	CV	CV	CV	CV	CV
Hispanic	CV	CV	CV	CV	CV	CV
Hispanic Students with Disabilities	CV	CV	CV	CV	CV	CV
Hispanic Students without Disabilities	CV	CV	CV	CV	CV	CV
Hispanic Non-English Learner	CV	CV	CV	CV	CV	CV
Hispanic Non-English Learner with Disabilities	cv	CV	CV	cv	cv	cv
Hispanic Non-English Learner without Disabilities	cv	CV	CV	cv	cv	cv
Hispanic Female	cv	CV	cv	cv	cv	cv
Hispanic Female without Disabilities	cv	CV	cv	cv	cv	cv
Hispanic Female Non-English Learner	cv	CV	cv	cv	cv	cv
Hispanic Female Non-English Learner without Disabilities	cv	CV	cv	cv	cv	cv
Hispanic Male	CV	CV	cv	CV	cv	cv
Hispanic Male with Disabilities	CV	CV	cv	CV	cv	cv
Hispanic Male without Disabilities	CV	cv	cv	CV	CV	CV
Hispanic Male Non-English Learner	CV	CV	CV	CV	CV	CV
Hispanic Male Non-English Learner with Disabilities	cv	CV	CV	cv	cv	CV
Hispanic Male Non-English Learner without Disabilities	cv	CV	CV	cv	cv	CV
Caucasian	cv	CV	CV	cv	cv	CV
Caucasian Students with Disabilities	CV	CV	CV	CV	CV	CV

Caucasian Non-English Learner with Disabilities							
Caucasian Non-English Learner with Disabilities				201	9-2020		
Caucasian Non-English Leamer with Disabilities CV CV <th< td=""><td>Caucasian Students without Disabilities</td><td>cv</td><td>CV</td><td>CV</td><td>CV</td><td>CV</td><td>CV</td></th<>	Caucasian Students without Disabilities	cv	CV	CV	CV	CV	CV
Caucasian Non-English Learner without Disabilities CY	Caucasian Non-English Learner	cv	CV	CV	CV	CV	CV
Caucasian Female CV	Caucasian Non-English Learner with Disabilities	cv	CV	CV	CV	CV	CV
Caucasian Female with Disabilities CV	Caucasian Non-English Learner without Disabilities	cv	CV	CV	CV	CV	CV
Caucasian Famela without Disabilities CV	Caucasian Female	cv	CV	CV	CV	CV	CV
Caucasian Female Non-English Learner with Disabilities CV	Caucasian Female with Disabilities	CV	CV	CV	CV	CV	CV
Caucasian Female Non-English Learner without Disabilities CV	Caucasian Female without Disabilities	CV	CV	CV	CV	CV	CV
Caucasian Female Non-English Learner without Disabilities CV	Caucasian Female Non-English Learner	cv	CV	CV	CV	CV	CV
Caucasian Male CV	Caucasian Female Non-English Learner with Disabilities	cv	CV	CV	CV	CV	CV
Caucasian Male with Disabilities CV	Caucasian Female Non-English Learner without Disabilities	CV	CV	CV	CV	CV	CV
Gaucasian Male Without Disabilities CV	Caucasian Male	cv	CV	CV	CV	CV	CV
Caucasian Male Non-English Learner with Disabilities CV	Caucasian Male with Disabilities	cv	CV	CV	CV	CV	CV
Caucasian Male Non-English Learner without Disabilities CV	Caucasian Male without Disabilities	CV	cv	cv	CV	CV	CV
Caucasian Male Non-English Learner without Disabilities CV	Caucasian Male Non-English Learner	cv	CV	cv	cv	cv	cv
Man Math Wash Mean Math Wash Mean Lab Wash Mean La	Caucasian Male Non-English Learner with Disabilities	CV	CV	CV	CV	CV	CV
VAS Content VAS CONTEN	Caucasian Male Non-English Learner without Disabilities	cv	cv	CV	CV	CV	CV
All CV				Content	Science		
Students with Disabilities CV CV <th< td=""><td>Grade 8</td><td></td><td></td><td></td><td></td><td></td><td></td></th<>	Grade 8						
Students without Disabilities CV	All	cv	CV	CV	CV	CV	CV
Non-English Learner CV CV <td>Students with Disabilities</td> <td>cv</td> <td>cv</td> <td>CV</td> <td>cv</td> <td>cv</td> <td>CV</td>	Students with Disabilities	cv	cv	CV	cv	cv	CV
Non-English Learner Students with Disabilities CV CV <th< td=""><td>Students without Disabilities</td><td>cv</td><td>CV</td><td>cv</td><td>CV</td><td>CV</td><td>cv</td></th<>	Students without Disabilities	cv	CV	cv	CV	CV	cv
Non-English Learner Students without Disabilities CV	Non-English Learner	cv	CV	CV	CV	CV	CV
Female CV CV <th< td=""><td>Non-English Learner Students with Disabilities</td><td>cv</td><td>CV</td><td>CV</td><td>CV</td><td>CV</td><td>CV</td></th<>	Non-English Learner Students with Disabilities	cv	CV	CV	CV	CV	CV
Female Students with Disabilities CV	Non-English Learner Students without Disabilities	cv	CV	cv	CV	CV	cv
Female Students without Disabilities CV	Female	cv	CV	cv	CV	CV	cv
Female Non-English Learner CV CV <th< td=""><td>Female Students with Disabilities</td><td>cv</td><td>CV</td><td>cv</td><td>CV</td><td>CV</td><td>cv</td></th<>	Female Students with Disabilities	cv	CV	cv	CV	CV	cv
Female Non-English Learner with Disabilities CV C	Female Students without Disabilities	cv	CV	CV	CV	CV	CV
Female Non-English Learner without Disabilities CV CV <t< td=""><td>Female Non-English Learner</td><td>cv</td><td>CV</td><td>cv</td><td>CV</td><td>CV</td><td>cv</td></t<>	Female Non-English Learner	cv	CV	cv	CV	CV	cv
Male CV C	Female Non-English Learner with Disabilities	cv	CV	cv	CV	CV	cv
Male Students with Disabilities CV	Female Non-English Learner without Disabilities	cv	cv	CV	CV	CV	CV
Male Students without Disabilities CV	Male	cv	CV	CV	CV	CV	CV
Male Non-English Learner CV C	Male Students with Disabilities	cv	cv	CV	CV	CV	CV
Male Non-English Learner with Disabilities CV CV<	Male Students without Disabilities	cv	cv	cv	CV	CV	CV
Male Non-English Learner without Disabilities CV	Male Non-English Learner	cv	cv	CV	CV	CV	cv
African-American CV CV CV CV CV CV CV African-American Students without Disabilities CV CV CV CV CV CV CV African-American Non-English Learner CV CV CV CV CV CV CV CV African-American Non-English Learner without Disabilities CV	Male Non-English Learner with Disabilities	CV	CV	cv	CV	CV	CV
African-American Students without Disabilities CV African-American Non-English Learner CV	Male Non-English Learner without Disabilities	cv	cv	CV	CV	CV	CV
African-American Non-English Learner CV	African-American	cv	cv	CV	CV	CV	CV
African-American Non-English Learner without Disabilities CV	African-American Students without Disabilities	cv	cv	CV	CV	CV	CV
African-American Female CV CV CV CV CV CV	African-American Non-English Learner	cv	CV	CV	cv	cv	cv
African-American Female CV CV CV CV CV CV	-	CV	cv	cv	cv	cv	cv
African-American Female without Disabilities CV CV CV CV CV CV CV		cv	cv	cv	cv	cv	cv
	African-American Female without Disabilities	cv	CV	CV	cv	cv	CV

			201	9-2020		
African American Ferrale Non Frankland Learner	CV.	CV			CV	01
African-American Female Non-English Learner	CV	CV	CV	cv	cv	CV
African-American Female Non-English Learner without Disabilities	CV	CV	CV	CV	CV	CV
Hispanic	CV	CV	CV	CV	CV	CV
Hispanic Students with Disabilities	CV	CV	CV	cv	CV	CV
Hispanic Students without Disabilities	CV	CV	CV	CV	CV	CV
Hispanic Non-English Learner	CV	CV	CV	CV	CV	CV
Hispanic Non-English Learner with Disabilities	CV	CV	CV	CV	CV	CV
Hispanic Non-English Learner without Disabilities	CV	CV	CV	CV	CV	CV
Hispanic Female	CV	CV	CV	CV	CV	CV
Hispanic Female without Disabilities	CV	CV	CV	CV	CV	CV
Hispanic Female Non-English Learner	CV	CV	CV	CV	CV	CV
Hispanic Female Non-English Learner without Disabilities	CV	CV	CV	CV	CV	CV
Hispanic Male	CV	CV	CV	CV	CV	CV
Hispanic Male with Disabilities	CV	CV	CV	CV	CV	CV
Hispanic Male without Disabilities	CV	CV	CV	CV	CV	CV
Hispanic Male Non-English Learner	CV	CV	CV	CV	CV	CV
Hispanic Male Non-English Learner with Disabilities	CV	CV	cv	CV	CV	CV
Hispanic Male Non-English Learner without Disabilities	CV	CV	CV	CV	CV	CV
Caucasian	CV	CV	cv	CV	CV	cv
Caucasian Students with Disabilities	CV	CV	CV	CV	CV	CV
Caucasian Students without Disabilities	CV	CV	CV	CV	CV	CV
Caucasian Non-English Learner	CV	CV	CV	CV	CV	CV
Caucasian Non-English Learner with Disabilities	CV	CV	CV	CV	CV	CV
Caucasian Non-English Learner without Disabilities	CV	CV	CV	CV	CV	CV
Caucasian Female	CV	CV	CV	CV	CV	CV
Caucasian Female with Disabilities	CV	CV	CV	CV	CV	CV
Caucasian Female without Disabilities	CV	CV	CV	CV	CV	CV
Caucasian Female Non-English Learner	CV	CV	CV	CV	CV	CV
Caucasian Female Non-English Learner with Disabilities	CV	CV	CV	CV	CV	CV
Caucasian Female Non-English Learner without Disabilities	CV	CV	CV	CV	CV	CV
Caucasian Male	CV	CV	CV	CV	CV	CV
Caucasian Male with Disabilities	CV	CV	CV	CV	CV	CV
Caucasian Male without Disabilities	CV	CV	CV	CV	CV	CV
Caucasian Male Non-English Learner	CV	CV	CV	CV	CV	CV
Caucasian Male Non-English Learner with Disabilities	CV	CV	CV	CV	CV	cv
Caucasian Male Non-English Learner without Disabilities	CV	CV	CV	CV	CV	CV
	Mean Math VAS	Mean ELA VAS	Mean Content VAS	Mean Science VAS	Mean ELP VAS	Mean Content w/ELP VAS
Grade 9						
All	CV	cv	CV	CV	CV	cv
Students with Disabilities	CV	cv	cv	CV	CV	cv
Students without Disabilities	cv	CV	cv	cv	CV	cv
Non-English Learner	cv	cv	cv	cv	cv	CV

				2019-2020		
Non-English Learner Students with Disabilities	cv	cv	cv	cv	cv	cv
Non-English Learner Students without Disabilities	cv	cv	cv	cv	cv	cv
Female	cv	cv	cv	cv	cv	cv
Female Students with Disabilities	cv	cv	cv	cv	cv	cv
Female Students without Disabilities	cv	cv	cv	cv	cv	cv
Female Non-English Learner	cv	cv	cv	cv	cv	cv
Female Non-English Learner with Disabilities	cv	cv	cv	cv	cv	cv
Female Non-English Learner without Disabilities	cv	cv	cv	cv	cv	cv
Male	cv	CV	CV	CV	CV	cv
Male Students with Disabilities	cv	cv	cv	cv	cv	cv
Male Students without Disabilities	cv	cv	cv	cv	cv	cv
Male Non-English Learner	cv	cv	cv	cv	cv	cv
Male Non-English Learner with Disabilities	cv	cv	cv	cv	cv	cv
Male Non-English Learner without Disabilities	cv	cv	cv	cv	cv	cv
African-American	cv	cv	cv	cv	cv	cv
African-American Students without Disabilities	cv	cv	cv	cv	cv	cv
African-American Non-English Learner	cv	cv	cv	cv	cv	cv
African-American Non-English Learner without Disabilities	cv	cv	cv	cv	cv	cv
African-American Female	cv	cv	cv	cv	cv	cv
African-American Female without Disabilities	cv	cv	cv	cv	cv	cv
African-American Female Non-English Learner	cv	cv	cv	cv	cv	cv
African-American Female Non-English Learner without Disabilities	cv	cv	cv	cv	cv	cv
Hispanic	cv	cv	cv	cv	cv	CV
Hispanic Students with Disabilities	cv	cv	cv	cv	cv	CV
Hispanic Students without Disabilities	cv	cv	cv	cv	cv	cv
Hispanic Non-English Learner	cv	cv	cv	cv	cv	cv
Hispanic Non-English Learner with Disabilities	cv	cv	cv	cv	cv	CV
Hispanic Non-English Learner without Disabilities	cv	cv	cv	cv	cv	CV
Hispanic Female	cv	cv	cv	cv	cv	CV
Hispanic Female without Disabilities	cv	cv	cv	cv	cv	CV
Hispanic Female Non-English Learner	cv	CV	CV	CV	CV	cv
Hispanic Female Non-English Learner without Disabilities	cv	CV	CV	CV	CV	cv
Hispanic Male	cv	cv	cv	cv	cv	cv
Hispanic Male with Disabilities	cv	cv	cv	cv	cv	cv
Hispanic Male without Disabilities	cv	cv	cv	cv	cv	cv
Hispanic Male Non-English Learner	cv	cv	cv	cv	cv	cv
Hispanic Male Non-English Learner with Disabilities	cv	cv	cv	cv	cv	cv
Hispanic Male Non-English Learner without Disabilities	cv	cv	cv	cv	cv	cv
Caucasian	cv	cv	cv	cv	cv	cv
Caucasian Students with Disabilities	cv	cv	cv	cv	cv	cv
Caucasian Students without Disabilities	cv	cv	cv	cv	cv	cv
Caucasian Non-English Learner	cv	cv	cv	cv	cv	cv
Caucasian Non-English Learner with Disabilities	cv	cv	cv	cv	cv	cv
Caucasian Non-English Learner without Disabilities	cv	cv	cv	cv	cv	cv



	2019-2020					
Caucasian Female	cv	cv	cv	cv	cv	cv
Caucasian Female with Disabilities	CV	cv	cv	CV	CV	cv
Caucasian Female without Disabilities	CV	CV	CV	CV	CV	cv
Caucasian Female Non-English Learner	CV	CV	CV	CV	CV	cv
Caucasian Female Non-English Learner with Disabilities	CV	CV	cv	CV	CV	cv
Caucasian Female Non-English Learner without Disabilities	CV	CV	cv	CV	CV	cv
Caucasian Male	CV	cv	cv	CV	CV	cv
Caucasian Male with Disabilities	CV	cv	cv	CV	CV	cv
Caucasian Male without Disabilities	CV	cv	cv	CV	CV	CV
Caucasian Male Non-English Learner	CV	cv	cv	CV	CV	cv
Caucasian Male Non-English Learner with Disabilities	CV	cv	cv	CV	CV	cv
Caucasian Male Non-English Learner without Disabilities	CV	cv	cv	CV	CV	cv
	Mean Math VAS	Mean ELA VAS	Mean Content VAS	Mean Science VAS	Mean ELP VAS	Mean Content w/ELP VAS
Grade 10						
All	CV	CV	CV	CV	CV	cv
Students with Disabilities	CV	cv	cv	CV	CV	CV
Students without Disabilities	CV	CV	CV	CV	CV	cv
Non-English Learner	CV	CV	CV	CV	CV	cv
Non-English Learner Students with Disabilities	CV	CV	CV	CV	CV	cv
Non-English Learner Students without Disabilities	CV	cv	cv	CV	CV	CV
Female	CV	cv	cv	CV	CV	CV
Female Students with Disabilities	CV	CV	CV	CV	CV	CV
Female Students without Disabilities	CV	CV	CV	CV	CV	CV
Female Non-English Learner	CV	CV	CV	CV	CV	CV
Female Non-English Learner with Disabilities	CV	CV	CV	CV	CV	CV
Female Non-English Learner without Disabilities	CV	CV	CV	CV	CV	CV
Male	CV	CV	CV	CV	CV	cv
Male Students with Disabilities	CV	CV	cv	CV	CV	cv
Male Students without Disabilities	CV	CV	cv	CV	CV	cv
Male Non-English Learner	CV	cv	cv	CV	CV	CV
Male Non-English Learner with Disabilities	CV	cv	CV	CV	CV	CV
Male Non-English Learner without Disabilities	CV	cv	cv	CV	CV	CV
African-American	CV	cv	cv	cv	CV	cv
African-American Students without Disabilities	CV	cv	cv	cv	CV	cv
African-American Non-English Learner	CV	CV	cv	cv	CV	CV
African-American Non-English Learner without Disabilities	CV	CV	cv	cv	CV	CV
African-American Female	CV	CV	cv	cv	CV	CV
African-American Female without Disabilities	CV	cv	cv	CV	CV	CV
African-American Female Non-English Learner	cv	cv	cv	cv	cv	cv
African-American Female Non-English Learner without Disabilities	CV	CV	cv	cv	CV	CV
Hispanic	CV	CV	cv	cv	CV	CV
Hispanic Students with Disabilities	cv	CV	cv	cv	cv	cv

			201	9-2020		
Hispanic Students without Disabilities	cv	cv	cv	CV	CV	cv
Hispanic Non-English Learner	cv	CV	CV	CV	CV	CV
Hispanic Non-English Learner with Disabilities	cv	cv	cv	CV	CV	cv
Hispanic Non-English Learner without Disabilities	cv	CV	cv	cv	cv	CV
Hispanic Female	cv	CV	cv	cv	cv	CV
Hispanic Female without Disabilities	cv	CV	CV	CV	CV	CV
Hispanic Female Non-English Learner	cv	cv	cv	CV	CV	cv
Hispanic Female Non-English Learner without Disabilities	cv	CV	CV	cv	CV	CV
Hispanic Male	cv	CV	CV	cv	CV	CV
Hispanic Male with Disabilities	cv	cv	cv	CV	CV	cv
Hispanic Male without Disabilities	cv	CV	CV	CV	CV	CV
Hispanic Male Non-English Learner	cv	CV	CV	CV	CV	CV
Hispanic Male Non-English Learner with Disabilities	cv	CV	CV	CV	CV	CV
Hispanic Male Non-English Learner without Disabilities	cv	CV	cv	CV	cv	CV
Caucasian	cv	CV	cv	CV	cv	CV
Caucasian Students with Disabilities	cv	CV	cv	CV	cv	CV
Caucasian Students without Disabilities	cv	CV	cv	cv	cv	CV
Caucasian Non-English Learner	cv	CV	cv	CV	CV	cv
Caucasian Non-English Learner with Disabilities	cv	CV	cv	CV	CV	cv
Caucasian Non-English Learner without Disabilities	cv	CV	cv	CV	CV	cv
Caucasian Female	cv	CV	cv	cv	cv	CV
Caucasian Female with Disabilities	cv	CV	CV	CV	cv	CV
Caucasian Female without Disabilities	cv	CV	cv	CV	cv	CV
Caucasian Female Non-English Learner	cv	CV	cv	CV	cv	CV
Caucasian Female Non-English Learner with Disabilities	cv	CV	cv	cv	cv	CV
Caucasian Female Non-English Learner without Disabilities	cv	CV	cv	CV	cv	CV
Caucasian Male	cv	cv	CV	CV	CV	CV
Caucasian Male with Disabilities	cv	cv	CV	CV	CV	CV
Caucasian Male without Disabilities	cv	CV	cv	CV	CV	cv
Caucasian Male Non-English Learner	cv	CV	cv	CV	CV	cv
Caucasian Male Non-English Learner with Disabilities	cv	CV	cv	CV	cv	CV
Caucasian Male Non-English Learner without Disabilities	cv	cv	CV	CV	CV	CV
	Mean Math VAS	Mean ELA VAS	Mean Content VAS	Mean Science VAS	Mean ELP VAS	Mean Content w/ELP VAS
All Grades						
All	cv	cv	cv	cv	CV	cv
Students with Disabilities	cv	cv	cv	CV	CV	CV
Students without Disabilities	cv	cv	cv	cv	CV	CV
Non-English Learner	cv	cv	cv	CV	CV	CV
Non-English Learner Students with Disabilities	cv	CV	cv	CV	CV	CV
Non-English Learner Students without Disabilities	cv	CV	cv	CV	CV	CV
Female	cv	cv	cv	cv	CV	CV
Female Students with Disabilities	cv	cv	cv	CV	CV	CV

				2019-2020		
Female Students without Disabilities	cv	cv	cv	cv	cv	CV
Female Non-English Learner	cv	CV	CV	CV	CV	CV
Female Non-English Learner with Disabilities	CV	CV	CV	CV	CV	cv
Female Non-English Learner without Disabilities	cv	cv	cv	cv	cv	CV
Male	cv	CV	CV	CV	CV	CV
Male Students with Disabilities	cv	CV	CV	CV	CV	CV
Male Students without Disabilities	CV	CV	CV	CV	CV	cv
Male Non-English Learner	cv	CV	CV	CV	CV	cv
Male Non-English Learner with Disabilities	CV	CV	CV	CV	CV	cv
Male Non-English Learner without Disabilities	CV	CV	CV	CV	CV	cv
African-American	cv	CV	CV	CV	CV	CV
African-American Students without Disabilities	cv	CV	CV	CV	CV	CV
African-American Non-English Learner	cv	CV	CV	CV	CV	cv
African-American Non-English Learner without Disabilities	cv	cv	cv	cv	cv	cv
African-American Female	cv	cv	cv	cv	cv	cv
African-American Female without Disabilities	cv	cv	cv	cv	cv	cv
African-American Female Non-English Learner	cv	cv	cv	cv	cv	cv
African-American Female Non-English Learner without Disabilities	cv	cv	cv	cv	cv	cv
Hispanic	cv	cv	cv	cv	cv	cv
Hispanic Students with Disabilities	cv	cv	cv	cv	cv	cv
dispanic Students without Disabilities	cv	cv	cv	cv	cv	cv
dispanic Non-English Learner	cv	cv	cv	cv	cv	cv
Hispanic Non-English Learner with Disabilities	cv	cv	cv	cv	cv	cv
Hispanic Non-English Learner without Disabilities	cv	cv	cv	cv	cv	cv
Hispanic Female	cv	cv	cv	cv	cv	cv
Hispanic Female without Disabilities	cv	cv	cv	cv	cv	CV
Hispanic Female Non-English Learner	cv	cv	cv	cv	cv	cv
Hispanic Female Non-English Learner without Disabilities	cv	cv	cv	cv	cv	CV
Hispanic Nale	cv	cv	cv	cv	cv	CV
Hispanic Male with Disabilities	cv	CV	CV	CV	CV	CV
Hispanic Male without Disabilities	cv	cv	cv	cv	cv	cv
Hispanic Male Non-English Learner	cv	cv	cv	cv	cv	CV
Hispanic Male Non-English Learner with Disabilities	cv	cv	cv	cv	cv	CV
Hispanic Male Non-English Learner without Disabilities	cv	CV	CV	CV	CV	CV
Caucasian	cv	CV	cv	CV	cv	CV
Caucasian Students with Disabilities	cv	CV	CV	CV	CV	CV
	cv	cv	cv	cv	cv	CV
Caucasian Students without Disabilities Caucasian Non-English Learner	CV	CV	CV	CV	CV	CV
	CV	CV	CV	CV	CV	CV
Caucasian Non-English Learner with Disabilities	CV	CV	CV	CV	CV	CV
Caucasian Non-English Learner without Disabilities						
Caucasian Female	CV	cv	cv	cv	cv	cv
Caucasian Female with Disabilities						
Caucasian Female without Disabilities	cv	CV	CV	CV	cv	CV
Caucasian Female Non-English Learner	CV	CV	CV	CV	CV	CV



	2019-2020					
Caucasian Female Non-English Learner with Disabilities	CV	cv	cv	cv	cv	cv
Caucasian Female Non-English Learner without Disabilities	cv	cv	cv	cv	cv	cv
Caucasian Male	cv	cv	cv	CV	CV	CV
Caucasian Male with Disabilities	cv	cv	cv	CV	CV	CV
Caucasian Male without Disabilities	cv	cv	cv	CV	CV	CV
Caucasian Male Non-English Learner	cv	cv	cv	cv	cv	cv
Caucasian Male Non-English Learner with Disabilities	cv	cv	cv	CV	CV	CV
Caucasian Male Non-English Learner without Disabilities	cv	cv	cv	cv	CV	CV