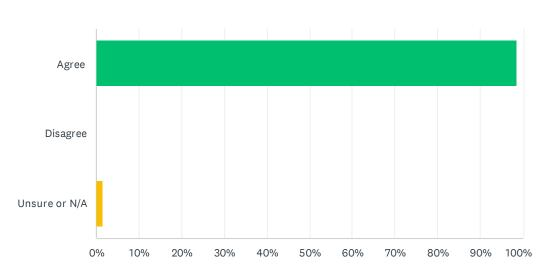
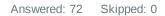
# Q1 The Clarksville School System provides a safe learning environment for my child.

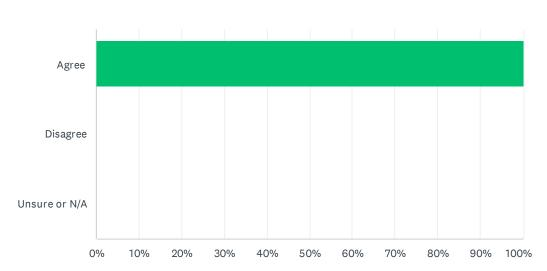




ANSWER CHOICES	RESPONSES	
Agree	98.61%	71
Disagree	0.00%	0
Unsure or N/A	1.39%	1
TOTAL		72

#### Q2 The faculty and staff are friendly and welcoming.

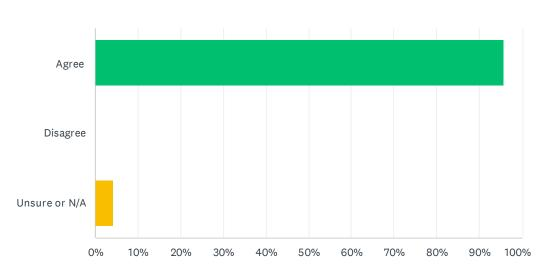




ANSWER CHOICES	RESPONSES	
Agree	100.00%	72
Disagree	0.00%	0
Unsure or N/A	0.00%	0
TOTAL		72

#### Q3 The buildings and grounds are clean and well-maintained.

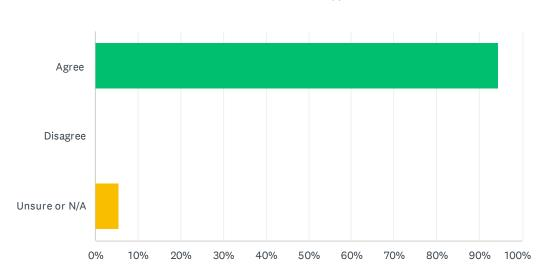




ANSWER CHOICES	RESPONSES	
Agree	95.83%	69
Disagree	0.00%	0
Unsure or N/A	4.17%	3
TOTAL		72

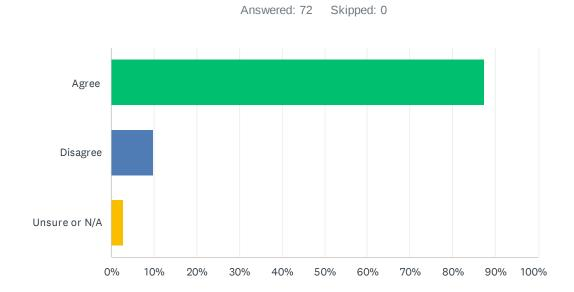
#### Q4 Teachers have a positive attitude toward my child.





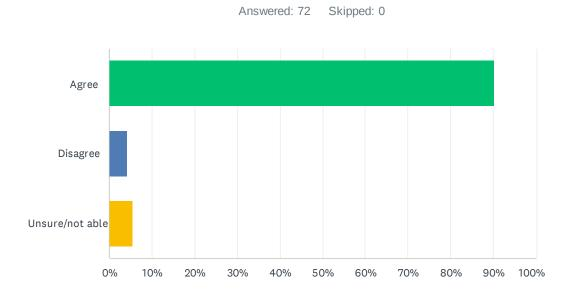
ANSWER CHOICES	RESPONSES	
Agree	94.44%	68
Disagree	0.00%	0
Unsure or N/A	5.56%	4
TOTAL		72

# Q5 I check my child's grades, assignments, absences, and discipline referrals on the school's learning management system (Schoology).



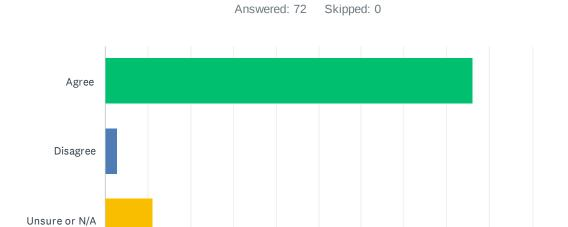
ANSWER CHOICES	RESPONSES	
Agree	87.50%	63
Disagree	9.72%	7
Unsure or N/A	2.78%	2
TOTAL		72

### Q6 I access the internet at home via Schoology to view my student's lessons, projects, schedule, and assignments.



ANSWER CHOICES	RESPONSES	
Agree	90.28%	65
Disagree	4.17%	3
Unsure/not able	5.56%	4
TOTAL		72

#### Q7 Teachers respond to my phone calls, notes or emails within 24 hours.



40%

0%

10%

20%

30%

ANSWER CHOICES	RESPONSES	
Agree	86.11%	62
Disagree	2.78%	2
Unsure or N/A	11.11%	8
TOTAL		72

50%

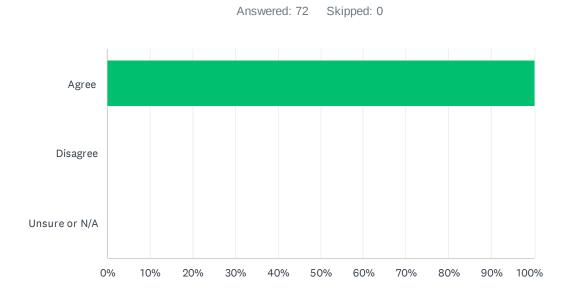
60%

70%

80%

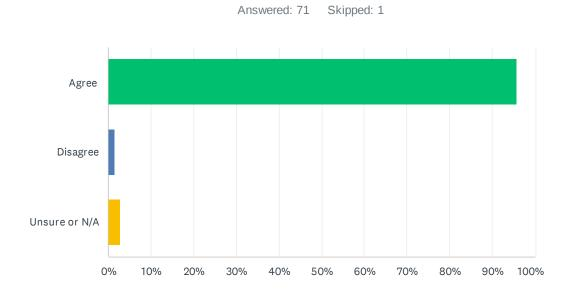
90% 100%

# Q8 Clarksville educational programs provides the necessary tools for my child to receive a great education.



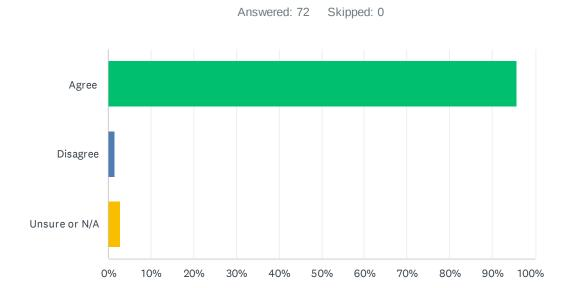
ANSWER CHOICES	RESPONSES	
Agree	100.00%	72
Disagree	0.00%	0
Unsure or N/A	0.00%	0
TOTAL		72

#### Q9 Homework assignments seem to be relevant and of reasonable length.



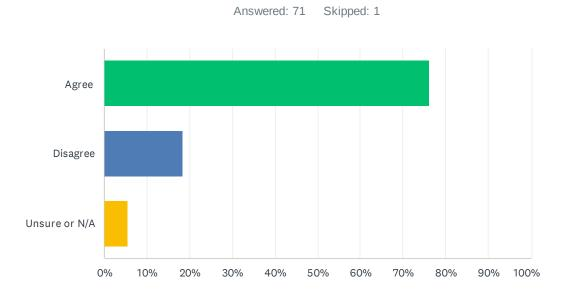
ANSWER CHOICES	RESPONSES	
Agree	95.77%	68
Disagree	1.41%	1
Unsure or N/A	2.82%	2
TOTAL		71

#### Q10 My child's education is important to the teachers and administrators.



ANSWER CHOICES	RESPONSES	
Agree	95.83%	69
Disagree	1.39%	1
Unsure or N/A	2.78%	2
TOTAL		72

### Q11 I read through the student handbook with my child to gain a better understanding of the rules and policies of the school.



ANSWER CHOICES	RESPONSES	
Agree	76.06%	54
Disagree	18.31%	13
Unsure or N/A	5.63%	4
TOTAL		71

#### Q12 I have read and signed the School/Parent Compact.

Agree

Disagree

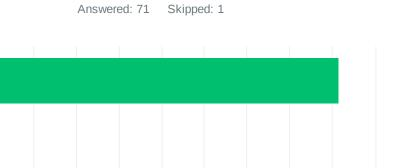
Unsure or N/A

0%

10%

20%

30%



60%

70%

80%

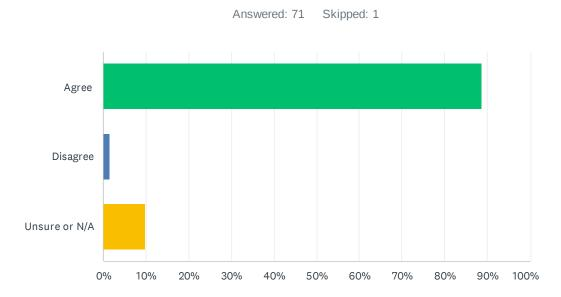
90% 100%

ANSWER CHOICES	RESPONSES	
Agree	91.55%	65
Disagree	1.41%	1
Unsure or N/A	7.04%	5
TOTAL		71

50%

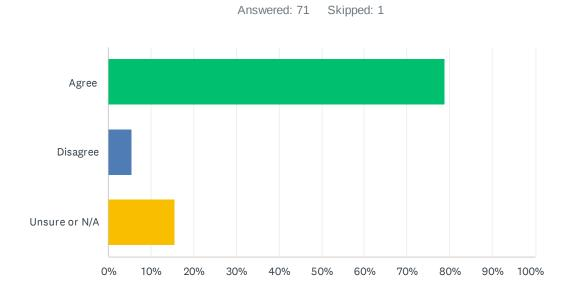
40%

### Q13 I have been provided with the district/building parental engagement policy.




ANSWER CHOICES	RESPONSES	
Agree	88.73%	63
Disagree	1.41%	1
Unsure or N/A	9.86%	7
TOTAL		71

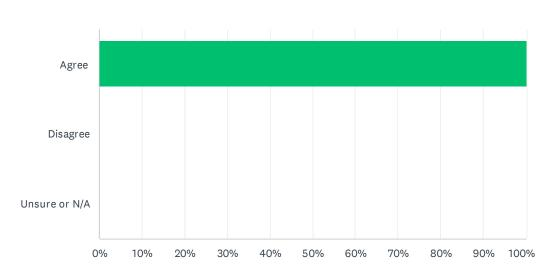
#### Q14 I have been provided with explanation of the district's Title I programs.



ANSWER CHOICES	RESPONSES	
Agree	78.87%	56
Disagree	5.63%	4
Unsure or N/A	15.49%	11
TOTAL		71

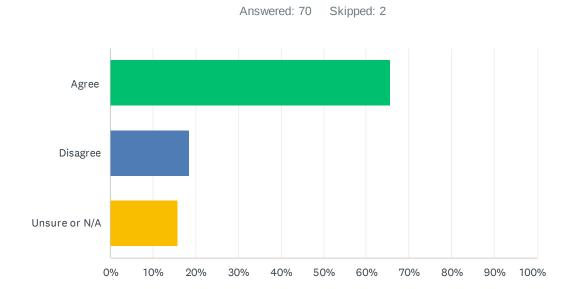
#### Q15 I attend parent/teacher meetings when offered.





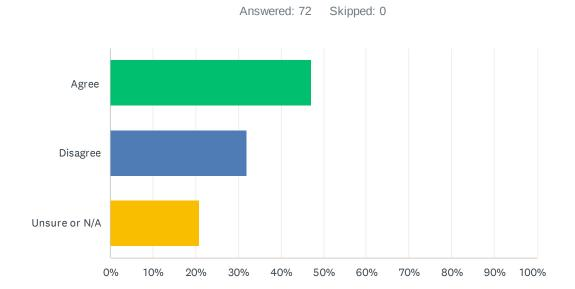
ANSWER CHOICES	RESPONSES	
Agree	100.00%	72
Disagree	0.00%	0
Unsure or N/A	0.00%	0
TOTAL		72

#### Q16 I volunteer my time and talents at the school when possible.



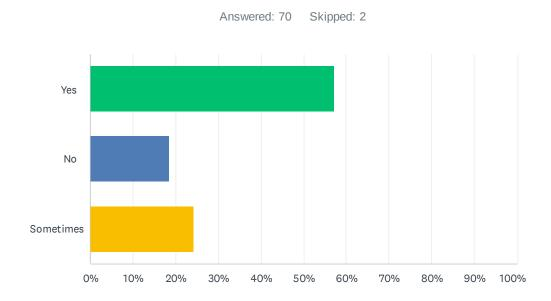
ANSWER CHOICES	RESPONSES	
Agree	65.71%	46
Disagree	18.57%	13
Unsure or N/A	15.71%	11
TOTAL		70

#### Q17 I have visited a Clarksville Schools Parent Resource Center.



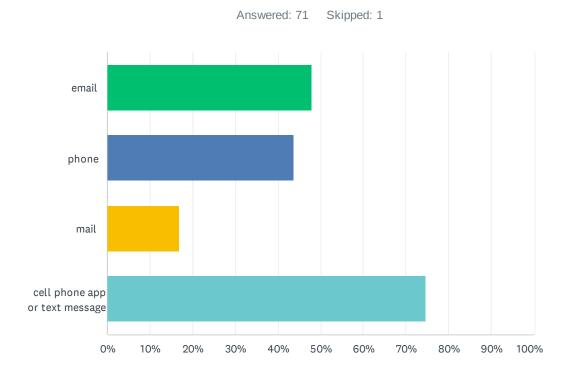
ANSWER CHOICES	RESPONSES	
Agree	47.22%	34
Disagree	31.94%	23
Unsure or N/A	20.83%	15
TOTAL		72

Q18 Grades k-5: I read with or to my child at least three times per week.Grades 6-12: I talk about or read the same/similar book(s) my student reads at least three times a week.



ANSWER CHOICES	RESPONSES	
Yes	57.14%	40
No	18.57%	13
Sometimes	24.29%	17
TOTAL		70

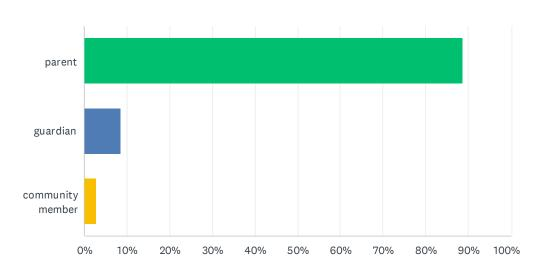
### Q19 I prefer to receive school information via (select all that apply)



ANSWER CHOICES	RESPONSES	
email	47.89%	34
phone	43.66%	31
mail	16.90%	12
cell phone app or text message	74.65%	53
Total Respondents: 71		

### Q20 I am a...

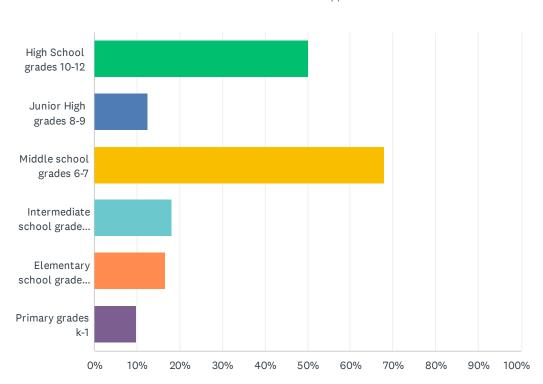
Answered: 71 Skipped: 1



ANSWER CHOICES	RESPONSES	
parent	88.73%	63
guardian	8.45%	6
community member	2.82%	2
TOTAL		71

#### Q21 My child(ren) attend(s) Check all that apply:





ANSWER CHOICES	RESPONSES	
High School grades 10-12	50.00%	36
Junior High grades 8-9	12.50%	9
Middle school grades 6-7	68.06%	49
Intermediate school grades 4-5	18.06%	13
Elementary school grades 2-3	16.67%	12
Primary grades k-1	9.72%	7
Total Respondents: 72		

### **Q22 Comments**

Answered: 5 Skipped: 67