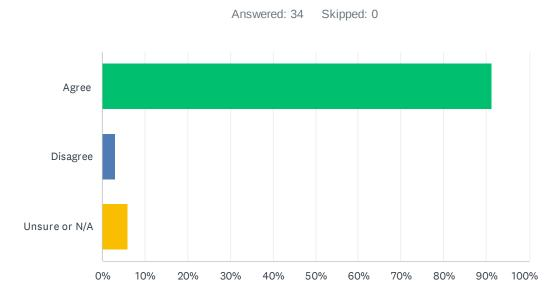
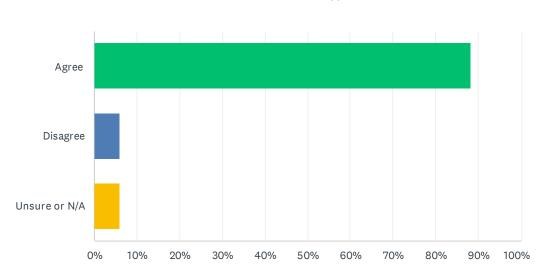
# Q1 The Clarksville School System provides a safe learning environment for my child.



ANSWER CHOICES	RESPONSES	
Agree	91.18%	31
Disagree	2.94%	1
Unsure or N/A	5.88%	2
TOTAL		34

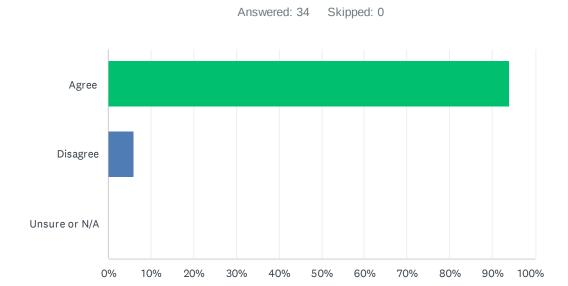
#### Q2 The faculty and staff are friendly and welcoming.





ANSWER CHOICES	RESPONSES	
Agree	88.24%	30
Disagree	5.88%	2
Unsure or N/A	5.88%	2
TOTAL		34

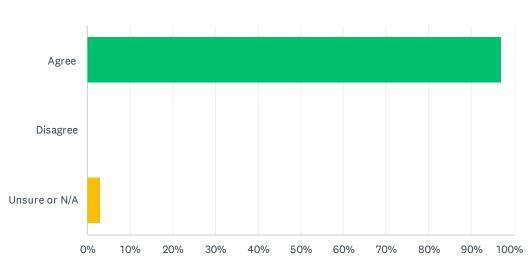
#### Q3 The buildings and grounds are clean and well-maintained.



ANSWER CHOICES	RESPONSES	
Agree	94.12%	32
Disagree	5.88%	2
Unsure or N/A	0.00%	0
TOTAL		34

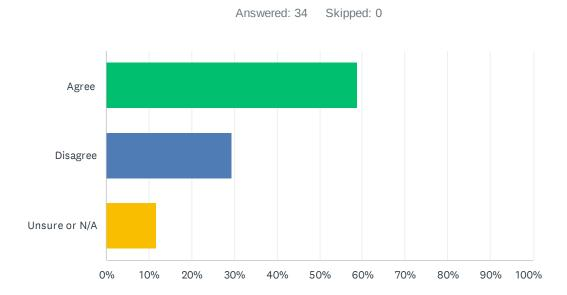
#### Q4 Teachers have a positive attitude toward my child.





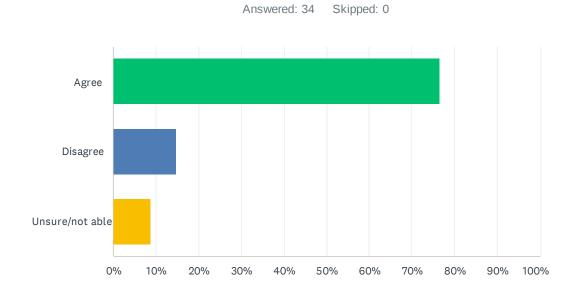
ANSWER CHOICES	RESPONSES	
Agree	97.06%	33
Disagree	0.00%	0
Unsure or N/A	2.94%	1
TOTAL		34

## Q5 I check my child's grades, assignments, absences, and discipline referrals on the school's internet grading program (Home Access Center).



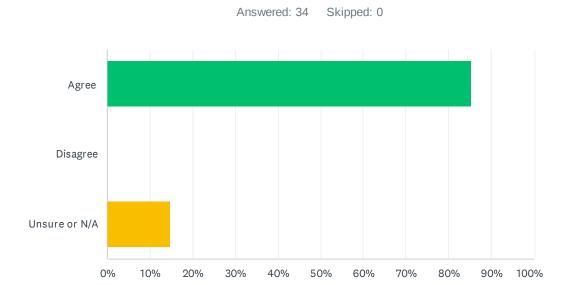
ANSWER CHOICES	RESPONSES	
Agree	58.82%	20
Disagree	29.41%	10
Unsure or N/A	11.76%	4
TOTAL		34

### Q6 I access the internet at home via Planbook.com or Schoology to view my student's lessons, projects, schedule, and assignments.



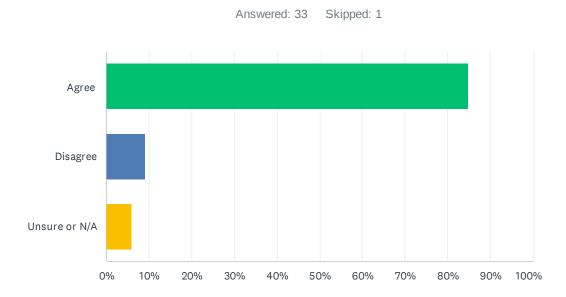
ANSWER CHOICES	RESPONSES	
Agree	76.47%	26
Disagree	14.71%	5
Unsure/not able	8.82%	3
TOTAL		34

#### Q7 Teachers respond to my phone calls, notes or emails within 24 hours.



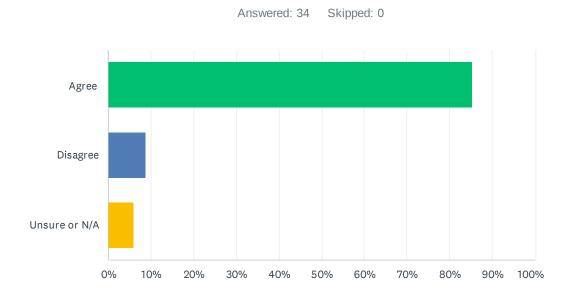
ANSWER CHOICES	RESPONSES	
Agree	85.29%	29
Disagree	0.00%	0
Unsure or N/A	14.71%	5
TOTAL		34

# Q8 Clarksville educational programs provides the necessary tools for my child to receive a great education.



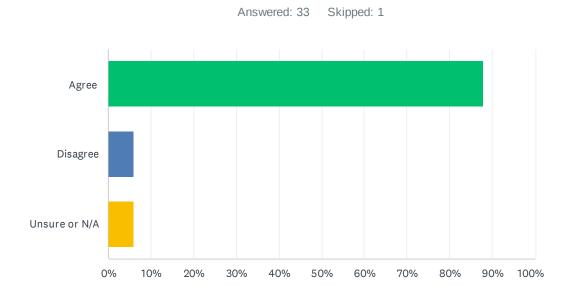
ANSWER CHOICES	RESPONSES	
Agree	84.85%	28
Disagree	9.09%	3
Unsure or N/A	6.06%	2
TOTAL		33

#### Q9 Homework assignments seem to be relevant and of reasonable length.



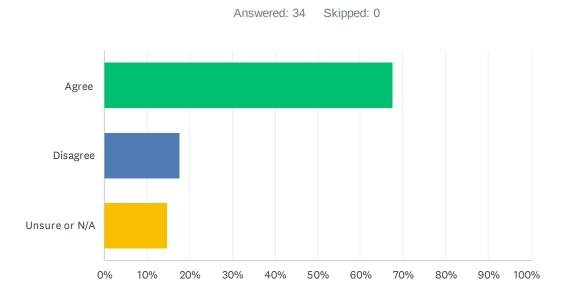
ANSWER CHOICES	RESPONSES	
Agree	85.29%	29
Disagree	8.82%	3
Unsure or N/A	5.88%	2
TOTAL		34

#### Q10 My child's education is important to the teachers and administrators.



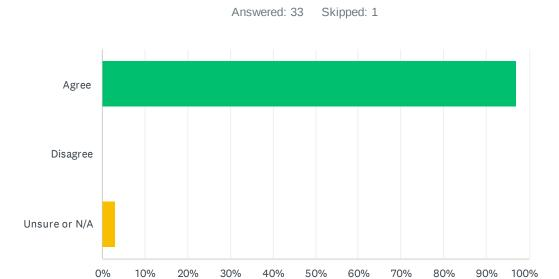
ANSWER CHOICES	RESPONSES	
Agree	87.88%	29
Disagree	6.06%	2
Unsure or N/A	6.06%	2
TOTAL		33

## Q11 I read through the student handbook with my child to gain a better understanding of the rules and policies of the school.



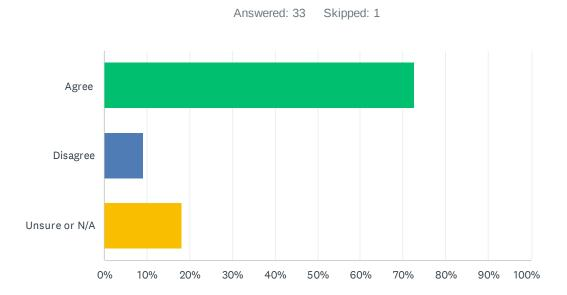
ANSWER CHOICES	RESPONSES	
Agree	67.65%	23
Disagree	17.65%	6
Unsure or N/A	14.71%	5
TOTAL		34

#### Q12 I have read and signed the School/Parent Compact.



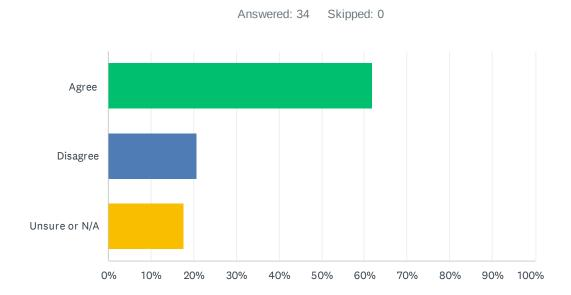
ANSWER CHOICES	RESPONSES	
Agree	96.97%	32
Disagree	0.00%	0
Unsure or N/A	3.03%	1
TOTAL		33

## Q13 I have been provided with the district/building parental engagement policy.



ANSWER CHOICES	RESPONSES	
Agree	72.73%	24
Disagree	9.09%	3
Unsure or N/A	18.18%	6
TOTAL		33

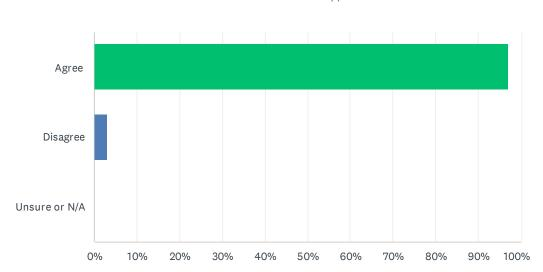
#### Q14 I have been provided with explanation of the district's Title I programs.



ANSWER CHOICES	RESPONSES	
Agree	61.76%	21
Disagree	20.59%	7
Unsure or N/A	17.65%	6
TOTAL		34

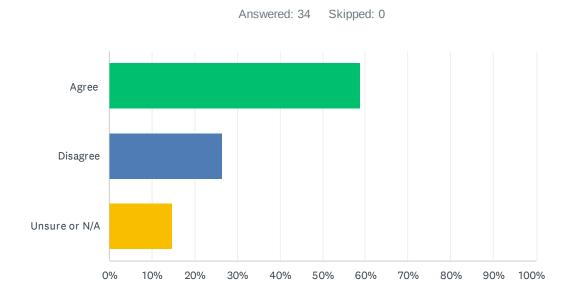
#### Q15 I attend parent/teacher meetings when offered.





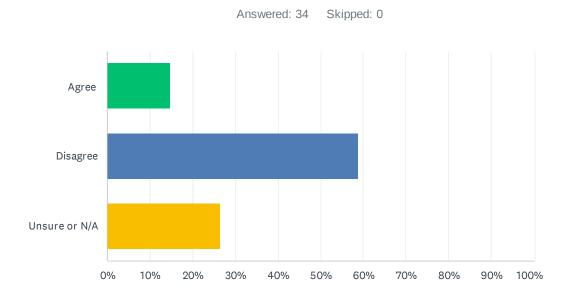
ANSWER CHOICES	RESPONSES	
Agree	96.97%	2
Disagree	3.03%	1
Unsure or N/A	0.00%	0
TOTAL	3	3

#### Q16 I volunteer my time and talents at the school when possible.



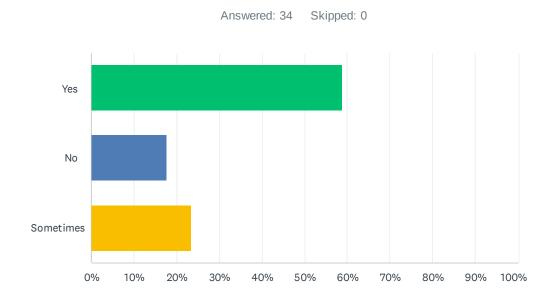
ANSWER CHOICES	RESPONSES	
Agree	58.82%	20
Disagree	26.47%	9
Unsure or N/A	14.71%	5
TOTAL		34

#### Q17 I have visited a Clarksville Schools Parent Resource Center.



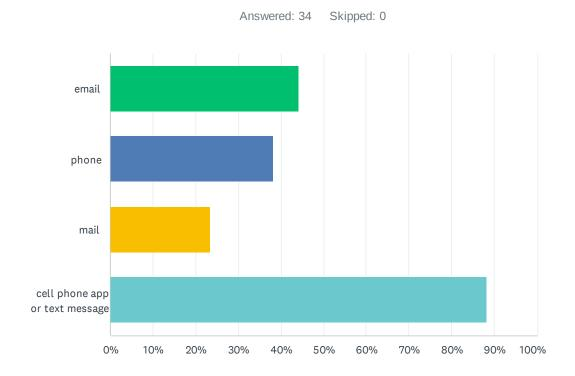
ANSWER CHOICES	RESPONSES	
Agree	14.71%	5
Disagree	58.82%	20
Unsure or N/A	26.47%	9
TOTAL		34

Q18 Grades k-5: I read with or to my child at least three times per week.Grades 6-12: I talk about or read the same/similar book(s) my student reads at least three times a week.



ANSWER CHOICES	RESPONSES	
Yes	58.82%	20
No	17.65%	6
Sometimes	23.53%	8
TOTAL		34

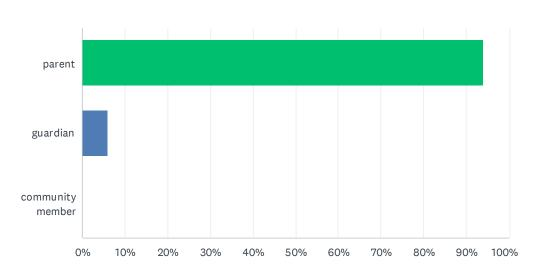
### Q19 I prefer to receive school information via (select all that apply)



ANSWER CHOICES	RESPONSES	
email	44.12%	15
phone	38.24%	13
mail	23.53%	8
cell phone app or text message	88.24%	30
Total Respondents: 34		

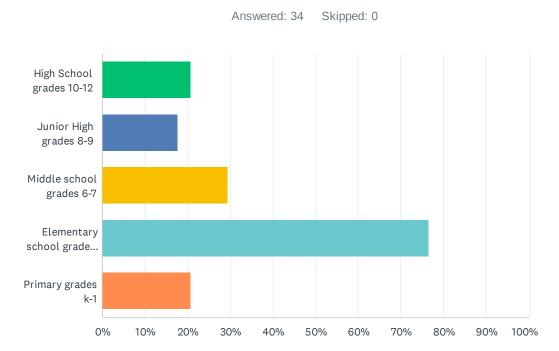
### Q20 I am a...

Answered: 34 Skipped: 0



ANSWER CHOICES	RESPONSES	
parent	94.12%	32
guardian	5.88%	2
community member	0.00%	0
TOTAL		34

#### Q21 My child(ren) attend(s) Check all that apply:



ANSWER CHOICES	RESPONSES	
High School grades 10-12	20.59%	7
Junior High grades 8-9	17.65%	6
Middle school grades 6-7	29.41%	10
Elementary school grades 2-5	76.47%	26
Primary grades k-1	20.59%	7
Total Respondents: 34		

### **Q22 Comments**

Answered: 7 Skipped: 27