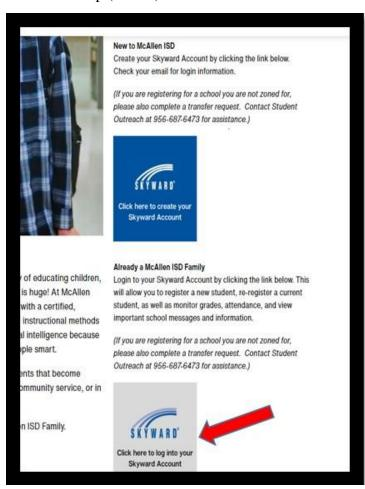


2023-2024 Skyward Parent Online Registration Guide


Go to www.mcallenISD.org, then Click on Register



If you are a Returning Student, click on the bottom (GREY) link, if you are a New Student to the district, click on the top (BLUE) link




Not sure what school you are zoned to? Click on the link below



Enter your Skyward Family access account log in & password. If you don't remember your log in and password, please contact your child's current campus.



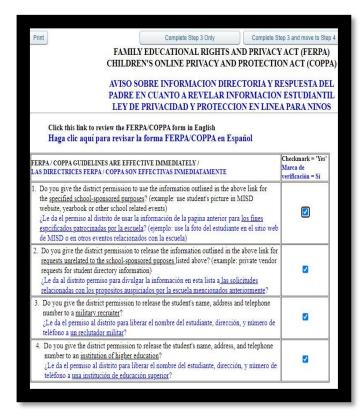
Once you log in, click on the "2023-24 Returning Student Registration" button

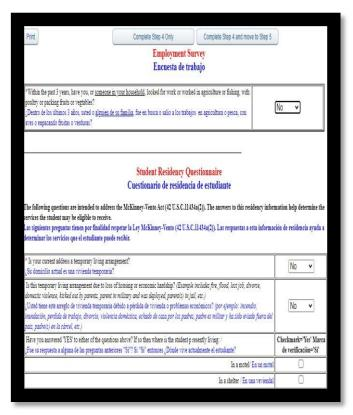


Please read the instructions and click the "Next" button to review and answer all forms.

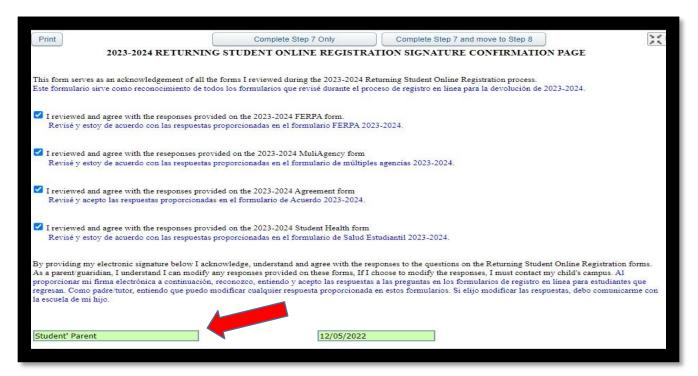


When each step is finished, you will see a button on the bottom or top of the page that tells you "Complete step and go on to the next step", if you can't proceed, it means that information is missing in your current step.

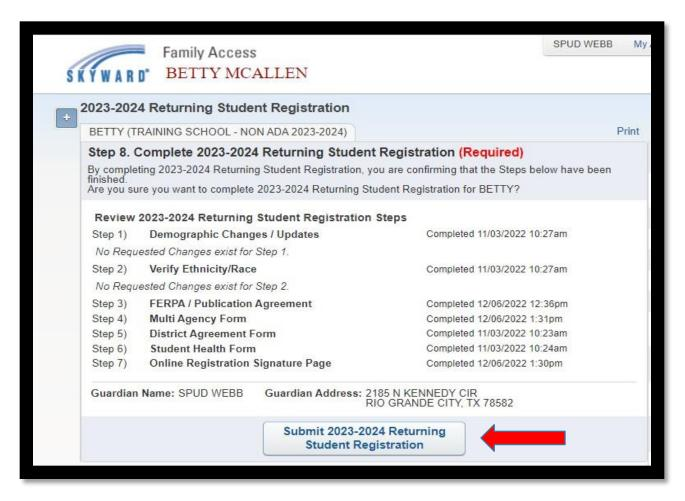




The final step will be a signature page that includes a summary of the forms included in the 2023-2024 Returning Student Online Registration.



Once all steps are completed, the final step will be to press the "Submit 2023-2024 Returning Student Registration" button. Please remember that if you don't press this button, the registration will not be processed.



Once the "Submit 2023-2024 Returning Student Registration" button is pressed, you will get the following message in your Skyward home page. You will also receive an email notifying you about the completion of the registration.

