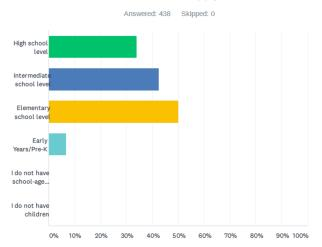
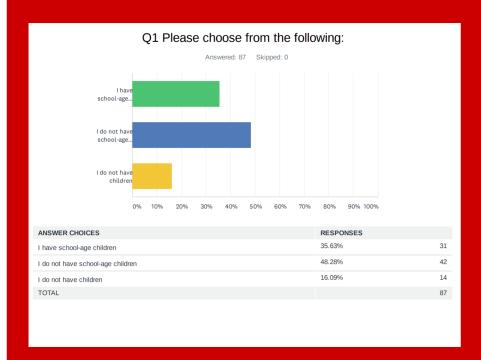
Q1 If you have school-age children, what level of school do they attend? Check all that apply.



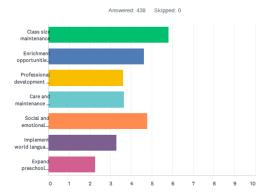
ANSWER CHOICES	RESPONSES	
High school level	33.79%	148
Intermediate school level	42.47%	186
Elementary school level	50.00%	219
Early Years/Pre-K	6.62%	29
I do not have school-age children	0.23%	1
I do not have children	0.00%	0
Total Respondents: 438		



BPS Parents Responses

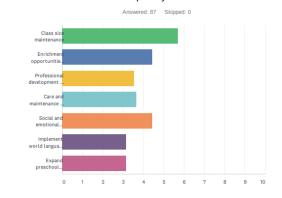
Community Responses

Q2 Please rank the importance of each possible budget priority below. The question allows you to either use the dropdown to assign a score (each score can only be used once) or drag the items to put them in order of priority.



	1	2	3	4	5	6	7	TOTAL	SCORE
Class size maintenance	47.95% 210	22.37% 98	11.87% 52	6.16% 27	4.11% 18	5.02% 22	2.51% 11	438	5.79
Enrichment opportunities such as the extension of the school day, expansion of summer school and adding additional activities	18.26% 80	21.00% 92	19.18% 84	14.38% 63	8.68% 38	11.64% 51	6.85%	438	4.63
Professional development for staff around diversity and equity	5.48% 24	10.50% 46	16.21% 71	19.41% 85	19.41% 85	12.79% 56	16.21% 71	438	3.60
Care and maintenance of buildings and grounds	3.42% 15	11.19% 49	17.12% 75	20.55% 90	20.55% 90	16.21% 71	10.96% 48	438	3.64
Social and emotional support and learning	17.81% 78	21.46% 94	18.49% 81	18.26% 80	13.93% 61	7.53% 33	2.51% 11	438	4.78
Implement world language at the elementary level	3.42% 15	10.27% 45	11.64% 51	14.38% 63	20.78% 91	25.80% 113	13.70% 60	438	3.29
Expand preschool programs	3.65% 16	3.20% 14	5.48% 24	6.85% 30	12.56% 55	21.00% 92	47.26% 207	438	2.26

Q2 Please rank the importance of each possible budget priority below. The question allows you to either use the dropdown to assign a score (each score can only be used once) or drag the items to put them in order of priority.



	1	2	3	4	5	6	7	TOTAL	SCORE
Class size maintenance	43.68% 38	22.99% 20	12.64% 11	8.05% 7	3.45% 3	9.20% 8	0.00%	87	5.6
Enrichment opportunities such as the extension of the school day, expansion of summer school and adding additional activities	14.94% 13	18.39% 16	18.39% 16	16.09% 14	14.94%	10.34%	6.90%	87	4.4
Professional development for staff around diversity and equity	6.90% 6	12.64% 11	12.64% 11	14.94% 13	19.54% 17	13.79% 12	19.54% 17	87	3.5
Care and maintenance of buildings and grounds	3.45%	10.34%	19.54% 17	21.84% 19	18.39% 16	13.79% 12	12.64% 11	87	3.6
Social and emotional support and learning	12.64% 11	19.54% 17	19.54% 17	18.39% 16	13.79% 12	9.20% 8	6.90% 6	87	4.4
Implement world language at the elementary level	6.90% 6	9.20% 8	9.20% 8	11.49% 10	14.94% 13	24.14% 21	24.14% 21	87	3.1
Expand preschool programs	11.49% 10	6.90% 6	8.05% 7	9.20% 8	14.94% 13	19.54% 17	29.89% 26	87	3.1

BPS Parents Responses

Community Responses